# State of Georgia

# Single Audit Report Part I

For the Year Ended June 30, 2020



Georgia Department of Audits and Accounts



### DEPARTMENT OF AUDITS AND ACCOUNTS

270 Washington Street, S.W., Suite 4-101 Atlanta, Georgia 30334-8400

GREG S. GRIFFIN STATE AUDITOR (404) 656-2174

May 18, 2021

The Honorable Brian P. Kemp Governor of Georgia and Members of the General Assembly Citizens of the State of Georgia

We are pleased to present the State of Georgia's (State) Single Audit Report – Part I for the year ended June 30, 2020. Historically, we have presented the results of our audit of the Comprehensive Annual Financial Report (Annual Report) within the Single Audit Report as a single report. For Fiscal Year 2020, we are providing this information in two separate reports, as noted below.

Our opinions on the State's financial statements are presented in the State's Annual Report, which was issued under separate cover on March 19, 2021. We were not able to obtain sufficient, appropriate audit evidence for balances to provide opinions on the unemployment insurance fund and business-type activities.

The Single Audit Report – Part I contains financial reporting information based on our audit of the State's Annual Report for the year ended June 30, 2020. This report includes our Independent Auditor's Report on Internal Control Over Financial Reporting and on Compliance and Other Matters Based on an Audit of Financial Statements Performed in Accordance with Government Auditing Standards accompanied by our financial findings, conclusions, and recommendations, and the responses of the respective state organizations. Additionally, the report contains our report on the Schedule of Expenditures of Federal Awards (SEFA) and related notes required by Title 2 U.S. Code of Federal Regulations Part 200, Uniform Administrative Requirements, Cost Principles, and Audit Requirements for Federal Awards (Uniform Guidance).


The Single Audit Report – Part II will present the remaining elements required by the Uniform Guidance, our Independent Auditor's *Report on Compliance for Each Major Federal Program and on Internal Control Over Compliance Required by the Uniform Guidance*. This report will also include additional findings and questioned costs related to federal awards that came to our attention through the Statewide Single Audit.

We would like to express our appreciation to all those involved in the preparation and completion of this report. We believe the results of this statewide audit provide valuable information to the State's decision makers and others interested in the activities of the State of Georgia.

Respectfully submitted,

They & Lligg


Greg S. Griffin State Auditor



### State of Georgia

### Page No.

Report on Internal Control Over Financial Reporting and on Compliance and Other Matters Based on an Audit of Financial Statements Performed in Accordance with <i>Government Auditing Standards</i>	A-1
Report on Schedule of Expenditures of Federal Awards Required by the Uniform Guidance	A-5
Financial Statement Findings	B-1
Schedule of Expenditures of Federal Awards	
Corrective Action Plan for Current Year Financial Findings	D-1





### DEPARTMENT OF AUDITS AND ACCOUNTS

270 Washington Street, S.W., Suite 1-156 Atlanta, Georgia 30334-8400

GREG S. GRIFFIN STATE AUDITOR (404) 656-2174

Report on Internal Control Over Financial Reporting and on Compliance and Other Matters Based on an Audit of Financial Statements Performed in Accordance with *Government Auditing Standards* 

Independent Auditor's Report

The Honorable Brian P. Kemp, Governor of Georgia and Members of the General Assembly of the State of Georgia

We were engaged to audit the financial statements of the governmental activities, the business-type activities, the aggregate discretely presented component units, each major fund, and the aggregate remaining fund information of the State of Georgia (State) as of and for the year ended June 30, 2020, and the related notes to the financial statements, which collectively comprise the State's basic financial statements, and have issued our report thereon dated March 19, 2021. We have issued unmodified opinions for all opinion units, except for the business-type activities and the unemployment compensation fund, on which we express no opinion. As of the date of our audit report, we were unable to obtain complete and accurate information associated with the determination of overpayments for the CARES Act Unemployment Insurance (UI) Program. The State's records did not permit us, nor was it practical to extend other auditing procedures to obtain sufficient appropriate audit evidence to conclude that the receivable and payable balances and other related activity in the business-type activities and the unemployment compensation fund were free of material misstatement. As a result, we did not express opinions on these opinion units.

Our report includes a reference to other auditors who audited the financial statements of the State entities listed below, as described in our report on the State's basic financial statements.

AU Health System, Inc.

Augusta University Foundation, Inc. and Subsidiaries

Augusta University Research Institute, Inc.

Employees' Retirement System of Georgia

Georgia Advanced Technology Ventures, Inc.

and Subsidiaries

Georgia College & State University Foundation,

Inc. and Subsidiaries

Georgia Environmental Finance Authority

Georgia Gwinnett College Foundation, Inc.

Georgia Health Sciences Foundation, Inc.

Georgia Housing and Finance Authority

Georgia Lottery Corporation

Georgia Ports Authority

Georgia Southern University Housing Foundation,

Inc. and Subsidiaries

Georgia Tech Athletic Association

Georgia Tech Facilities, Inc.

Georgia Tech Foundation, Inc.

Georgia Tech Research Corporation

Kennesaw State University Foundation, Inc.

Medical College of Georgia Foundation, Inc.

Middle Georgia State University Real Estate

Foundation, Inc. and Subsidiaries

Teachers Retirement System of Georgia

University of Georgia Foundation

University of Georgia Athletic Association, Inc.

University of Georgia Research Foundation, Inc.

and Subsidiaries

University of North Georgia Real Estate

Foundation, Inc. and Subsidiaries

UWG Real Estate Foundation, Inc.

Georgia State Financing and Investment Commission Georgia State University Athletic Association, Inc. Georgia State University Foundation, Inc. Georgia State University Research Foundation, Inc. University System of Georgia Foundation, Inc. and Affiliates
VSU Auxiliary Services Real Estate Foundation, Inc.

We conducted our audit in accordance with auditing standards generally accepted in the United States of America and the standards applicable to financial audits contained in *Government Auditing Standards* issued by the Comptroller General of the United States. The financial statements of the State entities listed below were not audited in accordance with *Government Auditing Standards*, and accordingly, this report does not include reporting on internal control over financial reporting or instances of reportable noncompliance associated with those entities.

Georgia Advanced Technology Ventures, Inc. and Subsidiaries
Georgia College & State University Foundation, Inc. and Subsidiaries
Georgia Gwinnett College Foundation, Inc.
Georgia Health Sciences Foundation, Inc.
Georgia Lottery Corporation
Georgia Southern University Housing Foundation, Inc. and Subsidiaries
Georgia State University Foundation, Inc.
Georgia Tech Athletic Association
Georgia Tech Facilities, Inc.
Georgia Tech Foundation, Inc.

Georgia State University Athletic Association, Inc.
Georgia State University Research Foundation, Inc.
Kennesaw State University Foundation, Inc.
Medical College of Georgia Foundation, Inc.
Middle Georgia State University Real Estate
Foundation, Inc. and Subsidiaries
University of Georgia Athletic Association, Inc.
University of Georgia Foundation
University of North Georgia Real Estate Foundation,
Inc. and Subsidiaries
UWG Real Estate Foundation, Inc.
VSU Auxiliary Services Real Estate Foundation, Inc.

This report includes our consideration of the results of other auditors' testing of internal control over financial reporting and compliance and other matters that are reported on separately by those other auditors. However, this report, insofar as it relates to the results of the other auditors, is based solely on the reports of the other auditors.

### **Internal Control Over Financial Reporting**

In connection with our engagement to audit the financial statements of the State, we considered the State's internal control over financial reporting (internal control) to determine the audit procedures that are appropriate in the circumstances for the purpose of expressing our opinions on the financial statements, but not for the purpose of expressing an opinion on the effectiveness of the State's internal control. Accordingly, we do not express an opinion on the effectiveness of the State's internal control.

Our consideration of internal control was for the limited purpose described in the preceding paragraph and was not designed to identify all deficiencies in internal control that might be material weaknesses or significant deficiencies and therefore, material weaknesses or significant deficiencies may exist that have not been identified. However, as described in the accompanying *Schedule of Findings and Questioned Costs*, we did identify certain deficiencies in internal control that we consider to be material weaknesses and significant deficiencies.

A deficiency in internal control exists when the design or operation of a control does not allow management or employees, in the normal course of performing their assigned functions, to prevent, or detect and correct, misstatements on a timely basis. A material weakness is a deficiency, or a combination of deficiencies, in internal control such that there is a reasonable possibility that a material misstatement of the entity's financial

statements will not be prevented, or detected and corrected, on a timely basis. We consider the deficiencies described in the accompanying *Schedule of Findings and Questioned Costs* in findings 2020-008, 2020-009, and 2020-010 to be material weaknesses.

A significant deficiency is a deficiency, or a combination of deficiencies, in internal control that is less severe than a material weakness, yet important enough to merit attention by those charged with governance. We consider the deficiencies described in the accompanying *Schedule of Findings and Questioned Costs* in findings 2020-001, 2020-002, 2020-003, 2020-004, 2020-005, 2020-006, 2020-007, 2020-011, and 2020-012 to be significant deficiencies.

### **Compliance and Other Matters**

In connection with our engagement to audit the financial statements of the State, we and other auditors performed tests of its compliance with certain provisions of laws, regulations, contracts, and grant agreements, noncompliance with which could have a direct and material effect on the determination of financial statement amounts. However, providing an opinion on compliance with those provisions was not an objective of our audit, and accordingly, we do not express such an opinion. The results of our tests disclosed instances of noncompliance or other matters that are required to be reported under *Government Auditing Standards* and which are described in the accompanying *Schedule of Findings and Questioned Costs* in findings 2020-001, 2020-002, 2020-004, 2020-005, 2020-006, 2020-007, 2020-008, and 2020-011.

Additionally, if the scope of our work had been sufficient to enable us to express opinions on the business-type activities and the unemployment compensation fund, other instances of noncompliance or other matters may have been identified and reported herein.

### State's Responses to Findings

The State's responses to the findings identified in our audit consist of views of responsible officials and corrective action plans. The views of responsible officials are described in the accompanying *Schedule of Findings and Questioned Costs*, and the corrective action plans are described in the accompanying *Corrective Action Plan for Current Year Findings*. The State's responses were not subjected to the auditing procedures applied in the audit of the financial statements and, accordingly, we express no opinion on them.

### **Purpose of this Report**


The purpose of this report is solely to describe the scope of our testing of internal control and compliance and the results of that testing, and not to provide an opinion on the effectiveness of the State's internal control or on compliance. This report is an integral part of an audit performed in accordance with *Government Auditing Standards* in considering the State's internal control and compliance. Accordingly, this communication is not suitable for any other purpose.

Respectfully submitted,

They & This

Greg S. Griffin State Auditor

March 19, 2021





### DEPARTMENT OF AUDITS AND ACCOUNTS

270 Washington Street, S.W., Suite 4-101 Atlanta, Georgia 30334-8400

GREG S. GRIFFIN STATE AUDITOR (404) 656-2174

### Report on Schedule of Expenditures of Federal Awards Required by the Uniform Guidance

Independent Auditor's Report

The Honorable Brian P. Kemp, Governor of Georgia and
Members of the General Assembly of the State of Georgia

We have audited the financial statements of the governmental activities, the business-type activities, the aggregate discretely presented component units, each major fund, and the aggregate remaining fund information of the State of Georgia (State) as of and for the year ended June 30, 2020, and the related notes to the financial statements, which collectively comprise the State's basic financial statements. We have issued our report thereon dated March 19, 2021.


Our audit was conducted for the purpose of forming opinions on the financial statements that collectively comprise the State's basic financial statements. We have issued unmodified opinions for all opinion units, except for the business-type activities and the unemployment compensation fund, on which we express no opinion. As of the date of our audit report, March 19, 2021, we were unable to obtain complete and accurate information associated with the determination of overpayments for the CARES Act Unemployment Insurance (UI) Program. The State's records did not permit us, nor was it practical to extend other auditing procedures to obtain sufficient appropriate audit evidence to conclude that the receivable and payable balances and other related activity in the business-type activities and the unemployment compensation fund were free of material misstatement. As a result, we did not express an opinion on these opinion units.

The accompanying Schedule of Expenditures of Federal Awards is presented for purposes of additional analysis as required by Title 2 U.S. Code of Federal Regulations Part 200, Uniform Administrative Requirements, Cost Principles, and Audit Requirements for Federal Awards (Uniform Guidance) and is not a required part of the basic financial statements. Such information is the responsibility of management and was derived from and relates directly to the underlying accounting and other records used to prepare the basic financial statements. The information has been subjected to the auditing procedures applied by us and other auditors in the audit of the basic financial statements and certain additional procedures, including comparing and reconciling such information directly to the underlying accounting and other records used to prepare the basic financial statements or to the basic financial statements themselves, and other additional procedures in accordance with auditing standards generally accepted in the United States of America. In our opinion, except for the effects of the disclaimer referred to above, the Schedule of Expenditures of Federal Awards is fairly stated, in all material respects, in relation to the basic financial statements as a whole.

Respectfully submitted,


They & Lligg

Greg S. Griffin State Auditor



## **Financial Statement Findings**

This section presents findings related to the financial statements, including any material weaknesses or significant deficiencies in internal control over financial reporting and noncompliance and other matters that are required to be reported in accordance with *Government Auditing Standards*. Financial statement findings are organized by State entity (entity number).



### FINANCIAL STATEMENT FINDINGS REPORTED UNDER GOVERNMENT AUDITING STANDARDS

### **TABLE OF CONTENTS**

STATE <sup>1</sup> ENTITY	FINDING NUMBER AND TITLE	PAGE NUMBER
	Statewide	B-4
	2020-001 Continue to Strengthen Logical Access Controls	
405	Department of Public Health	B-6
	2020-002 Improve Financial Reporting Controls	
419	Department of Community Health	B-8
	2020-003 Continue to Strengthen Financial Reporting Controls	
	2020-004 Continue to Strengthen Application Risk Management Pro	gram
427	Department of Human Services	B-13
	2020-005 Strengthen Logical Access Controls	
	2020-006 Strengthen Information Technology General Controls	
440	Department of Labor	B-18
	2020-007 Strengthen Logical Access Controls	
	2020-008 Improve Controls Over the Identification and Recording o	f Overpayments
	2020-009 Improve Controls over the Year-End Accruals Process	
474	Department of Revenue	B-30
	2020-010 Strengthen Financial Reporting Controls	
	2020-011 Continue to Strengthen Logical Access Controls	
548	Savannah State University	B-35
	2020-012 Internal Controls Over Financial Reporting	

<sup>&</sup>lt;sup>1</sup>The entity number represents the control number that was assigned to each State entity.

### STATEWIDE FINDINGS

### 2020-001 Continue to Strengthen Logical Access Controls

Internal Control Impact: Significant Deficiency
Compliance Impact: Nonmaterial Noncompliance

**Repeat of Prior Year Finding:** 2019-002

The State Accounting Office should continue to strengthen logical access controls over the TeamWorks Financials information system.

### **Background Information:**

The State Accounting Office (SAO) and the majority of State agencies rely extensively on the statewide TeamWorks Financials information system (the system) to process financial transactions and provide accurate financial reporting. The SAO is responsible for the effective operation of the system and related control activities, including segregation of duties. Controls over the system are essential for the reliability and integrity of the State's financial data and to protect financial information from manipulation, corruption, or loss.

As part of our fiscal year 2020 audit, we followed up on SAO's efforts to implement corrective action plans in response to the prior year finding in which we reported that SAO did not have adequate controls in place over logical access related to the system. Although SAO has not fully implemented all of its corrective action plans, we noted that ongoing efforts are being made.

### Criteria:

The SAO is responsible for maintaining an effective information system, which includes information technology (IT) general controls that ensure logical access is assigned based on job roles and responsibilities, along with enforcing segregation of incompatible duties. It also includes the implementation of policies and procedures, which are important in establishing processes for managing and monitoring user access, changes made to user access roles, and defining segregation of duties rules that govern the assignment of access rights to specific roles.

Pursuant to the Official Code of Georgia Annotated (OCGA) §50-25-4(a)(20), the Georgia Technology Authority (GTA) is to establish technology security policies, standards, and services to be used by all agencies. The SAO is responsible for adhering to the technology security policies and standards which include:

- Access Control Policy (PS-08-009) Access to State information assets is to be controlled and monitored to protect from unauthorized access and disclosure.
- Authorization and Access Management Standard (SS-08-010) Requires periodic reviews of access
  control lists and logs to validate the appropriateness of user accounts and use of access privileges.
  Access control measures are critical to ensuring users only have access to the information for which
  they are authorized and need to perform their official duties.

### **Condition:**

In response to our recommendation to strengthen IT general controls, SAO made several improvements to address the removal of all inappropriate user access, provide security training sessions with staff, and correct the configuration for a general security setting and the role that allowed inappropriate access to the workflow administrator functionality. However, our review revealed that SAO did not complete the design

### State of Georgia

and implementation of formal procedures for reviewing user access and permissions assigned to application roles to determine whether proper segregation of duties exist and are enforced within the system.

In addition, our review disclosed certain general security settings for the databases supporting the system could be strengthened to reduce the risk of potential exploitation based on known security vulnerabilities.

The details related to these deficiencies have been provided to SAO management and shall not be considered a public record in accordance with OCGA §50-6-9(b).

### Cause:

The SAO was unable to fully complete the corrective action plan for the design and implementation of its user access and role permission review processes by fiscal year-end due to the large number of roles and the various job functions performed by users within the system.

Additionally, adjustments to certain default general security settings intended to address known security vulnerabilities for the databases supporting the system were not implemented until the last quarter of the fiscal year due to the complexity of the necessary updates and the fact that SAO was transitioning to a new means of running the databases.

### **Effect:**

The weaknesses in IT general controls related to logical access increase the risk of unauthorized access and could impact the integrity and reliability of data.

### **Recommendation:**

The SAO should assign the necessary resources to continue efforts to address the remaining corrective action plan activities to strengthen its logical access controls, as follows:

- Develop a matrix that establishes appropriate segregation of duties for roles assigned to TeamWorks Financials users and privileges within the roles;
- Establish procedures for reviewing users' access and privileges assigned to application roles to determine whether proper segregation of duties exist and are enforced within the system; and
- Configure the general security settings for the databases supporting the system to reduce the risk of unauthorized access and inappropriate activity.

### **Views of Responsible Officials:**

We concur with the finding

### STATE ENTITY: DEPARTMENT OF PUBLIC HEALTH

### **2020-002** Improve Financial Reporting Controls

Internal Control Impact:Significant DeficiencyCompliance Impact:Nonmaterial Noncompliance

Repeat of Prior Year Finding: 2019-003, 2018-003

The Department of Public Health should strengthen controls over financial reporting to ensure the accuracy of the information it prepares for the State's financial statements and note disclosures.

### **Background Information:**

State organizations provide information to the State Accounting Office (SAO) for proper accounting and reporting of financial information in the State's Comprehensive Annual Financial Report (Annual Report) and Schedule of Expenditures of Federal Awards (SEFA). The SAO has created several financial reporting forms to facilitate this process. State agencies, including the Department of Public Health (DPH), complete and submit the forms to SAO as part of the annual reporting process.

As part of our fiscal year 2020 audit, we followed up on DPH's efforts to implement corrective action plans in response to prior year findings in which we reported that DPH did not have adequate controls over its financial reporting processes. Unfortunately, DPH has not implemented any of their corrective action plans, and the financial information submitted to SAO continues to be an issue.

### Criteria:

The DPH management is responsible for establishing and maintaining a system of internal controls designed to provide reasonable assurance of accurate financial reporting and compliance with applicable statutes and regulations. Effective internal controls over financial reporting should include policies and procedures to ensure the accuracy of statements, reports, and other information that are required to be submitted to SAO and compliance with statewide rules, regulations, policies and procedures as required by Title 50, Chapter 5B, Article 1 of the Official Code of Georgia Annotated (OCGA) §50-5B-4. An effective system of internal controls should also include adequately trained personnel with the knowledge, skills and experience to ensure the accuracy of financial reporting and compliance with applicable statutes and regulations.

### **Condition:**

The DPH's controls over its financial reporting processes did not prevent or detect errors in its accounting records and year-end financial submissions to SAO. Our audit procedures disclosed the following significant errors that were corrected by agency post-closing adjustments (PCAs):

- Clearing account balance of \$4,262,375, which should have no balance at year-end;
- Understatement of federal revenue and expenditures by \$63,744,329 and \$58,921,500, respectively.

### In addition:

• The DPH submitted 24 PCAs, containing 5,671 lines of data, to adjust its account balances and to correct book errors. The number of PCAs submitted by DPH is more than double the average number of PCAs submitted by comparable State agencies in the year under review.

- There were also four federal fund sources that were not appropriately mapped to a CFDA number in the accounting records, which could lead to inaccurate SEFA reporting. The DPH continues to carryforward an unreconciled difference from the prior year in the Operating bank account reconciliation of \$40,508,645.
- An adjustment was proposed and approved by management to separately identify \$16,857,254 as COVID-19 related award expenditures on DPH's SEFA.

### Cause:

The DPH did not perform an adequate pre-closing review to analyze its accounting records and to make accounting corrections and other adjustments prior to the fiscal year close. In addition, reconciling items associated with federal grant drawdowns were not identified and recorded in a timely or accurate manner. The DPH management was not aware of the requirement to disclose both COVID-19 related and non-COVID-19 related federal award expenditures for previously existing programs on the SEFA.

#### Effect:

Ineffective controls over financial reporting increases the risk of misstatements in the State's financial statements, including the disclosures to the financial statements, as reflected in the Annual Report and SEFA. The need for numerous adjusting entries to correct errors after year-end close also affects the timeliness of statewide reporting by SAO.

### **Recommendation:**

The DPH should improve controls over its financial reporting processes by incorporating additional oversight procedures, conducting thorough reviews of financial information, including monthly reconciliations of federal revenue and expenditures, and providing training to staff that will aid in the prevention or timely detection and correction of errors in its accounting records.

In addition, DPH should improve its pre-closing review processes by incorporating procedures to address any balances in general clearing accounts. We also recommend that DPH commit resources to research and resolve the long outstanding unreconciled differences on the June 30th Operating bank account reconciliation and identify related adjusting entries.

Strong internal controls over financial reporting should diminish the need for numerous PCAs to correct accounting records at year-end and help ensure DPH's financial submissions are correct and accurately represent its operations to meet the State's financial reporting needs.

### **Views of Responsible Officials:**

We concur with the finding

### STATE ENTITY: DEPARTMENT OF COMMUNITY HEALTH

### **2020-003** Continue to Strengthen Financial Reporting Controls

**Internal Control Impact:** Significant Deficiency

**Compliance Impact:** None

**Repeat of Prior Year Finding:** 2019-005, 2018-005

The Department of Community Health should continue to strengthen controls over financial reporting to ensure the accuracy of the information it prepares for the State's financial statements and note disclosures.

### **Background Information:**

State organizations provide information to the State Accounting Office (SAO) to permit the proper accounting and reporting of financial information in the State's *Comprehensive Annual Financial Report* (Annual Report) and *Schedule of Expenditures of Federal Awards* (SEFA). The SAO has created several financial reporting forms to facilitate this process. State agencies, including the Department of Community Health (DCH), complete and submit the forms to SAO as part of the annual reporting process. The DCH also prepares a set of financial statements that are utilized for inclusion in the Annual Report by SAO.

As part of our fiscal year 2020 audit, we followed up on DCH's efforts to implement corrective action plans in response to prior year findings in which we reported that DCH did not have adequate controls over financial reporting. Although DCH has not fully implemented all of its corrective action plans, we noted that DCH has provided additional training and guidance to staff and hired additional staff to oversee the preparation of financial information.

### Criteria:

The DCH is responsible for maintaining a system of controls over financial reporting in accordance with generally accepted accounting principles (GAAP). The design and operation of DCH's controls should allow management or employees, in the normal course of performing their assigned functions, to prevent, or detect and correct, misstatements of the financial statements in a timely manner.

### **Condition:**

Our review of the financial information prepared by DCH revealed several errors. Some of the more significant items found were as follows:

- A proposed audit adjustment was made to correct a misclassification in the amount of \$119,635,081 between Assigned Fund Balance and Unassigned Fund Balance on the General Fund balance sheet.
- A proposed audit adjustment was made to correct a misclassification in the amount of \$898,564,305 between Cash and Cash Equivalents and Pooled Investments with the State Treasury as reported on the Statement of Net Position for the State Health Benefit Fund.
- Conflicting information was provided to support the cash held with fiscal agent balance associated with the State Health Benefit Plan; therefore, a judgmental uncorrected misstatement was noted for an understatement of cash and unearned revenue in the amount of \$8,124,820 for the State Health Benefit Fund as reported on the Statement of Net Position.

- DCH personnel could not provide adequate supporting documentation for various receivables associated with the State Health Benefit Plan; therefore, a judgmental uncorrected misstatement was noted for an overstatement of Accounts Receivable in the amount of \$2,273,442 for the State Health Benefit Fund as reported on the Statement of Net Position.
- A proposed audit adjustment in the amount of \$508,277 was made to correct an overstatement of Other Receivables for the State Employees Other Post-Employment Benefits (OPEB) fund and an understatement for the School Personnel OPEB fund.
- DCH personnel could not provide adequate supporting documentation for various receivables associated with OPEB; therefore, a judgmental uncorrected misstatement was also noted for an overstatement of Other Receivables in the amount of \$3,494,719 for the State Employees OPEB fund and \$12,289,588 for the School Personnel OPEB fund as reported on the Combining Statement of Fiduciary Net Position.

In addition, we requested documentation to support each of DCH's allowance for doubtful accounts calculations for the State Health Benefit Fund, State Employees OPEB Fund, and School Personnel OPEB Fund. The DCH was unable to provide us with all of the documentation for its calculations; however, through other tests, we were able to substantiate the allowance for doubtful accounts calculations.

### Cause:

The DCH management did not have adequate internal controls to prevent or detect errors as they prepared information for SAO to include in the State's Annual Report. In addition, human errors caused the various misstatements noted, and these misstatements were not appropriately detected during a post-closing review.

In addition, it is unclear whether the electronic documentation for the allowance for doubtful accounts calculations was accidentally deleted or unsaved.

### **Effect:**

Without effective controls over the reporting process, DCH cannot ensure the accuracy of the financial information reported. This increases the risk of misstatements in the State's financial statements, including the Notes to the Financial Statements and Required Supplementary Information, as reflected in the Annual Report.

### **Recommendation:**

The DCH should strengthen controls over its financial closing and reporting processes by incorporating additional analyses and thorough reviews of information. Further, the DCH should continue to provide training to its staff that will aid in the prevention or timely detection and correction of errors in its accounting records. Additionally, DCH should take steps to ensure that all supporting documentation is maintained for its allowance for doubtful accounts calculations and any additional significant account balances.

### **Views of Responsible Officials:**

The Department (DCH) concurs with this finding and will continue to strengthen financial reporting controls

### STATE ENTITY: DEPARTMENT OF COMMUNITY HEALTH (continued)

### 2020-004 Continue to Strengthen Application Risk Management Program

Internal Control Impact: Significant Deficiency
Compliance Impact: Nonmaterial Noncompliance

**Repeat of Prior Year Finding:** 2019-006, 2018-006

The Department of Community Health (DCH) should continue to strengthen controls over its application risk management program.

### **Background Information:**

The Department of Community Health (DCH) relies extensively on automated data processing controls contained within computer systems and business processes of various third-party vendors to process payment claims for the Medicaid program. Internal controls over services provided by vendors and their related computer systems and business processes are essential for ensuring the security, confidentiality, availability, reliability, and integrity of Medicaid payment data.

As part of our fiscal year 2020 audit, we followed up on DCH's efforts to implement corrective action plans in response to the prior year findings in which we reported DCH did not have adequate controls in place over its application risk management program related to the claims and payment processing of Medicaid benefits. Although DCH has not fully implemented all its corrective action plans, we noted that ongoing efforts are being made.

### Criteria:

Pursuant to the *Official Code of Georgia Annotated* (OCGA) §50-25-4(a)(20), the Georgia Technology Authority (GTA) is to establish technology security policies, standards, and services to be used by all agencies. The DCH is responsible for establishing and maintaining an information technology (IT) risk management program as required by the following GTA policies and standards related to assessing and managing IT risks:

- Information Security Risk Management Policy (PS-08-031) Each agency shall institute an organization-wide risk management approach to information security that assesses the risks (including the magnitude of harm that could result from the unauthorized access, use, disclosure, disruption, modification, or destruction) to information and systems.
- Risk Management Framework Standard (SS-08-041) To adopt and implement a risk-based approach to information security and shall use the National Institute of Standards and Technology (NIST) risk management framework.
- Security Controls Reviews and Assessments Policy (PS-08.029.01) To establish requirements for agencies to assess security controls for IT systems.
- Outsourced IT Services and Third-Party Interconnections Standard (SS-08-044.01) To establish requirements for agencies to ensure adherence to established security requirements by third-party IT service providers and/or interconnections.
- Information Security Control Policy (PS-17-001) To improve how security controls are managed within the State's shared-service environment and third-party service providers.

### State of Georgia

• Information Security Control Standard (SS-17-001) – Agencies, Third-Party Service Providers, and Service Integrators operating in a shared-service environment are responsible for ensuring that applicable NIST 800-53 (rev. 4) security controls are implemented and operated effectively.

Further, DCH is required to conduct periodic risk analyses to ensure that appropriate, cost effective safeguards are incorporated into new and existing systems when significant system changes occur. The DCH is also responsible for establishing and maintaining a system security plan and performing biennial system reviews involved in the administration of U.S. Department of Health and Human Services programs (Title 45 *Code of Federal Regulations* (CFR) section 95.621).

An effective risk management program should also include elements listed below in order to reduce the risk of error, misuse, or fraud:

- 1. Policies and procedures designed to address security of the physical location of resources, equipment, software and data, telecommunications, and personnel;
- 2. Disaster recovery and business contingency plans;
- 3. Emergency preparedness; and
- 4. Review and monitoring of complimentary user entity controls as defined by service organizations.

Additionally, the Uniform Guidance (Title 2 CFR 200.303 Subpart D) prescribes requirements for recipients of federal awards to establish and maintain an effective system of internal control over federal awards that provides reasonable assurance that the federal awards are managed in compliance with federal statutes, regulations, and the terms and conditions of the federal awards.

#### **Condition:**

Our review of DCH's risk management program related to automated data processing systems revealed the deficiencies described below.

### Risk Analysis:

We noted risk is assessed for the Medicaid Management Information System (MMIS); however, since the prior fiscal year, a formal risk analysis process has not yet been established and does not include all data processing systems for the Medicaid program.

### System Security Reviews:

On an annual basis, DCH obtains System and Organizational Controls Type II reports to review the operating effectiveness of the controls in place at various service organizations supporting the Medicaid program. Based on work performed, we noted DCH began an assessment of controls in place at the service organizations and the complimentary user entity controls expected to be established at DCH. This assessment is designed to determine whether controls are in place, operating effectively, and successfully mitigating DCH's risks.

During the prior fiscal year, DCH completed an annual independent security controls assessment of the MMIS and also performed direct audits of its vendors and business associates to ensure their compliance with contractual obligations. However, these initiatives are centered only on MMIS and have not yet been expanded to include all relevant data processing applications for the Medicaid program.

### Systems Security Plans:

During the current fiscal year, DCH drafted a system security plan for the automated data processing systems used to process claims and payments of Medicaid benefits; however, the plan has not been approved and formalized.

### State of Georgia

### Policies and Procedures:

In response to our recommendation in the prior fiscal year, DCH began updating and developing information security policies and standard operating procedures to protect the entity's information assets and computing infrastructure; however, most of the policies and procedures have not been formalized.

### Cause:

The DCH has previously identified the need to develop and implement comprehensive organization-wide policies and procedures, formally document its risk analysis program, and develop and document formal Information System Security Plans for all major information systems in accordance with the Federal Information Security Management Act and based on guidelines and standards published by NIST. The DCH did not have sufficient security budget funding and resources needed in order to address all noted deficiencies within the current fiscal year.

### **Effect:**

The lack of a formal IT risk management program results in noncompliance with the applicable State and federal requirements and exposes DCH to unnecessary risk of error, misuse, fraud, or loss of data from both internal and external forces which could impact the integrity and reliability of data used for the claims and payment processing of Medicaid benefits.

### **Recommendation:**

The DCH should continue to allocate necessary resources to implement a formal risk management program to allow management to gain reasonable assurance DCH will achieve its objectives in complying with operational, financial reporting, and compliance requirements. An effective risk management program should, at a minimum, address Risk Analysis, System Security Reviews, System Security Plans, and Information Security Policies and Procedures.

### **Views of Responsible Officials:**

The Department (DCH) concurs with this finding and will continue to strengthen controls over its application risk management program.

### STATE ENTITY: DEPARTMENT OF HUMAN SERVICES

### 2020-005 Strengthen Logical Access Controls

Internal Control Impact: Significant Deficiency
Compliance Impact: Nonmaterial Noncompliance

The Department of Human Services should strengthen logical access controls over the Division of Aging Services Data System.

### **Background Information:**

The Department of Human Services (DHS) operates the Division of Aging Services (DAS), which assists older individuals, at-risk adults, persons with disabilities, and their families and caregivers to attain safe, healthy and independent lives. The DAS Data System (the system) is used to track, account for and report service delivery and financial data for services and programs administered and funded by the DAS. Controls over the system are essential for the reliability and integrity of case management data and to protect data from manipulation, corruption, or loss.

### Criteria:

The DAS is responsible for the effective operation of the system and related control activities. This includes information technology (IT) general controls that ensure logical access is assigned based on job roles and responsibilities, along with enforcing segregation of incompatible duties. It also includes implementing policies and procedures, which are important in establishing processes for managing and monitoring user access, changes made to user access roles, and defining segregation of duties rules that govern the assignment of access rights to specific roles.

Pursuant to the Official Code of Georgia Annotated (OCGA) §50-25-4(a)(20), the Georgia Technology Authority (GTA) is to establish technology security policies, standards, and services to be used by all agencies. The DHS is responsible for adhering to the technology security policies and standards which include:

- Access Control Policy (PS-08-009) Access to State information assets is to be controlled and monitored to protect from unauthorized access and disclosure.
- Authorization and Access Management Standard (SS-08-010) Requires periodic reviews of access
  control lists and logs to validate the appropriateness of user accounts and use of access privileges.
  Access control measures are critical to ensuring users only have access to the information for which
  they are authorized and need to perform their official duties.
- Separation of Production and Development Environments Standard (SS-08-031) Production systems require a stable and controlled environment to operate properly. Separating development and test activities from and restricting developer access to operational environments reduces the risks of inadvertent or unauthorized modifications to the operational system that could compromise the system's integrity or availability.

Further, the Uniform Guidance (Title 2 Code of Federal Regulations (CFR) 200.303 Subpart D) prescribes requirements for recipients of federal awards to establish and maintain an effective system of internal control over federal awards that provides reasonable assurance that the federal awards are managed in compliance with federal statutes, regulations, and the terms and conditions of the federal awards.

#### **Condition:**

Our review of IT general controls associated with the system revealed the following deficiencies in logical access:

- Five of 25 system users reviewed had inappropriate privileged access to the system based on their job roles and responsibilities.
- Eight of 60 system users tested had various roles assigned to them that were not necessary to carry out their job roles and responsibilities, which gave users excessive access to the system.
- Upon review of documentation to support the current access levels of 25 new system users, it was noted that access levels for eight of the new users were unsubstantiated by a complete, authorized role request form.

In addition, as part of the DAS' quarterly user access review, we noted one manager's request to remove a user's access to the system was not completed.

The details related to the deficiencies have been provided to DAS management and shall not be considered a public record in accordance with OCGA §50-6-9(b).

### Cause:

The DAS used incomplete reports for its user access reviews. The reports used did not contain a complete population of all system and privileged IT users and their levels of access. In addition, management did not adequately complete the role request form for new system users. Furthermore, the manager's request to remove a user's access to the system was inadvertently overlooked when the system administrator was removing the remaining users on the list.

### **Effect:**

The deficiencies in logical access result in noncompliance with the GTA technology security policy and standards and Title 2 CFR 200.303 and increase the risk of unauthorized access to the system and possible manipulation or loss of data.

### **Recommendation:**

The DAS should strengthen its logical access controls over the system by:

- Removing the inappropriate user access identified within the system;
- Correcting the report used for its system and privileged IT user access reviews to include a complete population of all users and their levels of access;
- Establishing a procedure for reviewing the reports used for its user access reviews to ensure that all users and their assigned roles in the system are accurately included in the reports; and
- Providing training to management on how to complete the role request form to ensure adequate documentation supports the new user access that is granted in the system.

In addition, the established quarterly user access reviews should be enhanced to ensure that all management requests for removal of user access are completed appropriately and timely.

### **Views of Responsible Officials:**

The Department of Human Services concurs with the finding.

### STATE ENTITY: DEPARTMENT OF HUMAN SERVICES (continued)

### **2020-006** Strengthen Information Technology General Controls

Internal Control Impact: Significant Deficiency
Compliance Impact: Nonmaterial Noncompliance

The Department of Human Services should strengthen information technology general controls over the child foster care information system.

### **Background Information:**

The Department of Human Services (DHS) Division of Family and Children Services (DFCS) investigates child abuse and finds foster homes for abused and neglected children along with numerous other support services and programs to help families. The DFCS relies extensively on its child foster care information system (the system) that provides case managers a comprehensive tool to capture information and child financial needs for the services and programs they administer. Controls over the system are essential for the reliability and integrity of data and to protect data from manipulation, corruption, or loss.

### Criteria:

The DFCS is responsible for the effective operation of the system and related control activities. This includes information technology (IT) general controls that ensure logical access is assigned based on job roles and responsibilities along with enforcing segregation of incompatible duties. It also includes the implementation of policies and procedures, which are important in establishing processes for managing and monitoring user access, changes made to user access roles, and defining segregation of duties rules that govern the assignment of access rights to specific roles.

Pursuant to the Official Code of Georgia Annotated (OCGA) §50-25-4(a)(20), the Georgia Technology Authority (GTA) is to establish technology security policies, standards, and services to be used by all agencies. The DHS is responsible for adhering to the technology security policies and standards which include:

- Access Control Policy (PS-08-009) Access to State information assets is to be controlled and monitored to protect from unauthorized access and disclosure.
- Authorization and Access Management Standard (SS-08-010) Requires periodic reviews of access
  control lists and logs to validate the appropriateness of user accounts and use of access privileges.
  Access control measures are critical to ensuring users only have access to the information for which
  they are authorized and need to perform their official duties.
- Separation of Production and Development Environments Standard (SS-08-031) Production systems require a stable and controlled environment to operate properly. Separating development and test activities from and restricting developer access to operational environments reduces the risks of inadvertent or unauthorized modifications to the operational system that could compromise the system's integrity or availability.

Further, the Uniform Guidance (Title 2 Code of Federal Regulations (CFR) 200.303 Subpart D) prescribes requirements for recipients of federal awards to establish and maintain an effective system of internal control over federal awards that provides reasonable assurance that the federal awards are managed in compliance with federal statutes, regulations, and the terms and conditions of the federal awards.

### **Condition:**

Our review of logical access controls associated with the system revealed the following deficiencies:

- Ten out of 15 users tested had inappropriate privileged access to the system.
- Four out of 154 terminated employees tested continued to have access to the system after their employment separation date.
- Five of the 25 new users reviewed were assigned various roles that were not reflected as authorized on their on-boarding request form. This was deemed as a documentation issue only as each employee's access was ultimately found to be appropriate based upon their job roles and responsibilities.

In addition, our review of change management controls revealed that appropriate internal controls were not in place.

Furthermore, our review disclosed that certain general security settings for the databases supporting the system were not configured appropriately.

The details related to the deficiencies have been provided to DHS and DFCS management and shall not be considered a public record in accordance with OCGA §50-6-9(b).

### Cause:

The DFCS did not have a user access review process for the server production environment in place to determine whether privileged user access continues to be appropriate based on job responsibilities to provide proper segregation of duties.

The DFCS did not have resources to perform the voluminous requests to deactivate separated employees' access; and the DFCS user access review process was not adequately designed to flag and remove all separated employees from the system.

The DFCS Management did not adequately complete the on-boarding request form for new users.

In addition, the DFCS did not have resources to design and implement a process to monitor changes that were promoted to production to ensure those changes had been authorized, tested, and approved.

Furthermore, the DFCS did not have a process in place to monitor the supporting databases' general security settings to ensure the proper configurations were applied.

### **Effect:**

The deficiencies in IT general controls result in noncompliance with the GTA technology security policy and standards and Title 2 CFR 200.303 and increase the risk of unauthorized access to the child foster care information and possible manipulation or loss of data. Additionally, although the DFCS provided evidence to show that no terminated employees accessed the system after their separation date, inappropriate access to the system and/or changes to foster care data could have occurred.

#### **Recommendation:**

The DFCS should adhere to its established policies and procedures and, additionally, strengthen its logical access controls by:

- Removing the inappropriate user access identified within the system;
- Establishing procedures for reviewing user access to determine whether proper segregation of duties exist and are enforced within the server production environment;
- Incorporating additional oversight and training of management responsible for the user access review process to ensure timely detection and correction of inappropriate access within the information system, including the removal of access for terminated employees;
- Providing training to management on how to complete the on-boarding user request form to ensure adequate documentation supports the new user access that is granted in the system.

In addition, the DFCS should establish procedures to subsequently monitor changes that have been promoted to production to determine whether those changes were authorized, tested, and approved and have not circumvented the standard change management process.

Furthermore, the DFCS should configure the general security settings for the databases supporting the system to reduce the risk of unauthorized access and inappropriate activity.

### **Views of Responsible Officials:**

The Department of Human Services concurs with the finding.

### STATE ENTITY: DEPARTMENT OF LABOR

### **2020-007** Strengthen Logical Access Controls

Internal Control Impact: Significant Deficiency
Compliance Impact: Nonmaterial Noncompliance

The Georgia Department of Labor should strengthen logical access controls over the unemployment insurance system.

### **Background Information:**

The Department of Labor (DOL) relies extensively on its unemployment insurance system (the system) to collect employment insurance taxes and process unemployment benefits for the State. Controls over this system are essential for the reliability and integrity of employment insurance tax and unemployment benefit data from manipulation, corruption, or loss.

### Criteria:

The DOL is responsible for the effective operation of the system and related control activities. This includes information technology (IT) general controls that ensure logical access is assigned based on job roles and responsibilities, along with enforcing segregation of incompatible duties. It also includes the implementation of policies and procedures, which are important in establishing processes for managing and monitoring user access, changes made to user access roles, and defining segregation of duties rules that govern the assignment of access rights to specific roles.

Pursuant to the Official Code of Georgia Annotated (OCGA) §50-25-4(a)(20), the Georgia Technology Authority (GTA) is to establish technology security policies, standards, and services to be used by all agencies. The DOL is responsible for adhering to the technology security policies and standards which include:

- Access Control Policy (PS-08-009) Access to State information assets is to be controlled and monitored to protect from unauthorized access and disclosure.
- Authorization and Access Management Standard (SS-08-010) Requires periodic reviews of access
  control lists and logs to validate the appropriateness of user accounts and use of access privileges.
  Access control measures are critical to ensuring users only have access to the information for which
  they are authorized and need to perform their official duties.

Further, the Uniform Guidance (Title 2 *Code of Federal Regulations* (CFR) 200.303 Subpart D) prescribes requirements for recipients of federal awards to establish and maintain an effective system of internal control over federal awards that provides reasonable assurance that the federal awards are managed in compliance with federal statutes, regulations, and the terms and conditions of the federal awards.

#### Condition:

Our review of IT general controls associated with the system revealed the following deficiency in logical access:

• We found 17 out of 25 system users tested had various access and permissions associated with some roles that were not required for their job roles and responsibilities.

The details related to the deficiencies have been provided to DOL management and shall not be considered a public record in accordance with OCGA §50-6-9(b).

#### Cause:

The DOL experienced a significant increase in demand for unemployment benefit payments during the year under review and, therefore, did not have the resources to conduct the established user access and role reviews for the system.

### **Effect:**

The deficiencies in logical access result in noncompliance with the GTA technology security policy and standards and Title 2 CFR 200.303 and increase the risk of unauthorized access to the unemployment insurance and possible manipulation or loss of data.

### **Recommendation:**

The DOL should strengthen its logical access controls over its system by continuing to follow the established user access reviews and enhance the role design review process to include management input along with the business owners to ensure roles contain the appropriate and anticipated permission levels. The DOL should consider designing more specific roles to align more closely with each user's role and daily tasks.

### **Views of Responsible Officials:**

The Department concurs in part with this finding:

- a. The Department agrees that the objective of the logical controls process is to avoid the unnecessary risk of unauthorized access to the unemployment insurance and possible manipulation or loss of data.
- b. GDOL agrees that 17 out of 25 system users tested had various access and permissions associated with some roles that were not required for their normal job roles and responsibilities.
- c. Further analysis of the 17 identified users resulted in the following breakdown:
  - i. Several transactions should have been classified as belonging to a role group, access granted to users through a group based on role is deemed appropriate by the group owner.
  - ii. 14 users had 0 executions of any of the identified transactions
  - iii. 1 user had 1 execution of a single transaction that was approved by a different manager during the 2019 user review
  - iv. 1 user executed 3 transactions multiple times; manager indicated access should have been appropriate
  - v. 1 user executed 3 transactions multiple times this was a new user that had been set up with access provisioned as directed by the manager, but upon redirect the manager indicated access was inappropriate for the 3 transactions in question; this situation would have likely been resolved by the annual user access review
- d. Information Technology performs annual global access monitoring, which serves to further mitigate any risk of unauthorized access to systems within the Department network.
- e. The Information Technology division enhanced the annual transaction access review in FY19 to include a biennial role design review with the appropriate business units to insure transactions assigned to the role continue to be appropriate based on job responsibilities and business functions.
- f. Due to the COVID pandemic, GDOL was faced with multiple priorities to process unemployment benefits. Due to the state of emergency put in place by the Governor, resources were not available to conduct the annual user access review, normally scheduled between April/May. Although several attempts were made to schedule the review, the

- unprecedented number of claims received and processed prevented the review from being performed before the end of the fiscal year.
- g. The Department agrees that certain enhancements as detailed in the Corrective Action Plan will further improve our current process.

### **Auditor's Concluding Remarks:**

We thank the Department's Information Technology Division for its cooperation and assistance throughout the audit.

During our audit we presented DOL management with the results of our logical access controls testing and gave the DOL the opportunity to provide additional documentation for our review. In addition to having access to the system through groups, each of the 17 system users identified in the condition had inappropriate permissions to the system directly provisioned to the user, which is outside of a group. When these inappropriate permissions provisioned to the 17 users were brought to the attention of DOL by the auditors, management confirmed the access was inappropriate and removed the access from all 17 users.

The 25 system users selected for testing are expected to be representative of 1164 system users that have the ability to make changes within the system. All users in this population had the equal opportunity to be selected for testing, and therefore there is a potential for additional system user access deficiencies that were not identified during testing.

The Georgia Department of Audits and Accounts (DOAA) acknowledges the overwhelming burden placed on the DOL during the last quarter of fiscal year 2020 due to the effects of the COVID-19 pandemic and the urgency with which payments were made to the unemployed citizens of Georgia. In addition, DOAA understands that the DOL Information Technology Division may not have had the time or resources during the course of the audit to perform further analysis on the types of transactions the users may have executed during the audit period as mentioned in the Views of Responsible Officials. However, it should also be noted that DOAA has not received audit evidence since the completion of audit field work to support the further analysis described in the Views of Responsible Officials above. Given the lack of additional audit evidence and our comments above, we reaffirm our finding and will review the status of the DOL's corrective actions during our next audit.

### STATE ENTITY: DEPARTMENT OF LABOR (continued)

### 2020-008 Improve Controls over the Identification and Recording of Overpayments

Internal Control Impact: Material Weakness
Compliance Impact: Material Noncompliance

The Georgia Department of Labor did not maintain adequate controls over the identification and recording of benefit overpayments associated with the Unemployment Insurance programs created by the CARES Act.

### **Background Information:**

The Unemployment Insurance (UI) program, created by the Social Security Act (Pub. L. No. 74-271), provides Unemployment Compensation (UC) benefits to workers who are unemployed through no fault of their own and are seeking reemployment. To receive benefits, claimants must be able to work, available for work, and actively seeking work.

On March 27, 2020, the Coronavirus Aid, Relief, and Economic Security (CARES) Act was signed into law. The CARES Act was designed to mitigate the economic effects of the COVID-19 pandemic in a variety of ways, including providing additional UI provisions.

Title II, Subtitle A of the CARES Act, authorizes the following temporary UI programs:

- Federal Pandemic Unemployment Compensation (FPUC) The FPUC program provides eligible individuals with \$600 per week in addition to the weekly benefit amount they receive from certain other UC (Unemployment Compensation) programs.
- Pandemic Emergency Unemployment Compensation (PEUC) The PEUC program provides up to 13 weeks of benefits to individuals who have exhausted all rights to regular compensation under state law or Federal law with respect to a benefit year that ended on or after July 1, 2019, have no rights to regular compensation with respect to a week under any other State or Federal UC law, are not receiving compensation with respect to such week under the UC law of Canada, and are able to work, available to work, and actively seeking work.
- Pandemic Unemployment Assistance (PUA) The PUA program provides up to 39 weeks of benefits to those individuals who are not eligible for regular UC or extended benefits under State or Federal law or PEUC, including those who have exhausted all rights to such benefits.

These three programs accounted for over \$7.8 billion being paid in unemployment benefits for unemployment claims filed for weeks ending between January 27, 2020 to June 30, 2020.

In addition, the U.S. Department of Labor requires state agencies, including the Georgia Department of Labor (DOL), to prepare and submit various Employment Training Administration reports periodically. Benefit overpayment activity is based on a report from the benefits system and reflected on the following reports:

• ETA 227 – Overpayment Detection and Recovery Activities report: The ETA 227 report provides information on non-fraud and fraudulent overpayments of intrastate and interstate claims under the regular state UI program, and under Federal UI programs, including those created by the CARES Act with the exception of PUA. The DOL's accomplishments in principal detection areas of benefit

payment control are shown on the ETA 227 report. The ETA and state agencies need such information to monitor the integrity of the benefit payment processes in the UI system.

• ETA 902P – Pandemic Unemployment Assistance Activities: The ETA 902P report is submitted electronically each month providing PUA activities performed during the preceding calendar month, including non-fraud and fraudulent overpayment activity and administration.

Furthermore, state agencies, including the Georgia Department of Labor (DOL), provide information to the State Accounting Office (SAO) to permit the proper accounting and reporting of financial information in the State's *Comprehensive Annual Financial Report* (Annual Report) as part of the annual reporting process.

### Criteria:

Title 2 U.S. Code of Federal Regulations (CFR) Part 200, *Uniform Administrative Requirements, Cost Principles, and Audit Requirements for Federal Awards* (Uniform Guidance), Section 200.53 - Improper payments states: *Improper payment* means any payment that should not have been made or that was made in an incorrect amount (including overpayments and underpayments) under statutory, contractual, administrative, or other legally applicable requirements. An *improper payment* includes any payment to an ineligible party, any payment for an ineligible good or service, any duplicate payment, any payment for a good or service not received (except for such payments where authorized by law), any payment that does not account for credit for applicable discounts, and any payment where insufficient or lack of documentation prevents a reviewer from discerning whether a payment was proper.

Title 34, Chapter 8, Article 9 of the *Official Code of Georgia Annotated* (OCGA) §34-8-254 defines overpayments as the sum of benefits received by any person while any conditions for the receipt of benefits were not fulfilled or while the person was disqualified from receiving benefits. OCGA §34-8-254 assigns legal responsibility and authority for the collection of overpayments to the Commissioner of the DOL.

Additionally, per the UI Report Handbook No. 401, the ETA 227 and ETA 902P reports are required to be submitted to the U.S. Department of Labor in a timely and accurate manner. The ETA 227 reports are due quarterly on the first day of the second month after the quarter of reference, and all applicable data on the ETA 227 reports should be traceable to the data regarding overpayments and recoveries in the state's financial accounting system. The ETA 902P report is due on the 30th of the month following the month to which data relate and should contain monthly data on PUA activities.

Furthermore, the DOL is responsible for maintaining a system of controls over financial reporting in accordance with generally accepted accounting principles (GAAP). The design and operation of DOL's controls should allow management or employees, in the normal course of performing their assigned functions, to prevent, or detect and correct, misstatements of the financial statements in a timely manner. Further, the control structure should enable the DOL to provide accurate and timely information to be reported in the State's Annual Report.

### **Condition:**

Our review of the DOL's controls and systems in place to identify and record UC benefit overpayments revealed that no receivable amounts and any related payables associated with these overpayments were recorded within the Unemployment Compensation Fund (UCF) as reported in the Annual Report. Although the DOL information system (the system) is capable of identifying and tracking regular UC overpayments, the system was not configured until March 2021 to do the same for payments associated with CARES Act UI programs. Consequently, the DOL was unable to perform critical program integrity controls, which includes flagging a claim as potentially improper or potentially fraudulent and stop payments on it until

someone reviewed the claim to determine if it was improper. Thus, most claims dating back to March 2020 still need to be reviewed.

Our audit of the UCF included a review of benefit payments related to regular UC and CARES Act UI programs. A sample of 117 benefit payment transactions processed by the DOL was randomly selected for testing using a non-statistical sampling method. Four potential overpayments totaling \$636 were identified within this sample, and likely potential overpayments were projected to be \$78,440,422.

The auditors performed additional analytical procedures and testing on the benefit payment detail provided by DOL to identify potential areas of overpayments and provided this information to DOL for review. While this testing was not sufficient to determine the magnitude of overpayments related to the fiscal year under review, it did provide a reasonable basis to indicate that the potential overpayments could rise to a material amount for the UCF.

The auditors identified a number of unusual transactions during testing that were brought to the attention of management on December 22, 2020 for further investigation. Using the UI Benefit Payment data files obtained from DOL, the auditors performed data analytics to search for transactions, which included the following:

- A single address that received \$40,000 or more in benefit payments
- Any payment more than the maximum amount of \$600
- Payments with no associated name in the data file
- Payments with no associated check number
- Assigned case ID numbers associated with two distinctly different names

As of our report date, management had not provided the auditors with any determinations on those items. Furthermore, despite numerous references to fraud in the press by the DOL, management was unable to provide the auditors with sufficient appropriate audit evidence to support their findings to the media or the nature, extent and amounts provided to the U.S. Department of Labor.

Additionally, upon review of the ETA 227 and ETA 902P reports submitted by the DOL for the quarter ending June 30, 2020, the DOL identified regular UI overpayments totaling \$12,133,181, but no amounts were reported for the CARES Act UI programs. Auditors also reviewed the ETA 227 and ETA 902P reports submitted for the periods ending July 31, 2020 through December 31, 2020 and noted that no overpayment amounts were reported for the CARES Act UI programs through the date of our report.

### Cause:

Management did not think it necessary to record any overpayment receivables in the financial statements related to the CARES Act funds until questioned by the auditors. In prior years, any overpayments receivable amounts were inconsequential to the UCF as reported in the Annual Report and excluded in the financial statements prepared by the DOL. However, due to the receipt of UI funds associated with the CARES Act and the unprecedented volume of UC claims received in the last quarter of fiscal year 2020, an overpayments receivable should have been evaluated and considered for recognition in the DOL financial statements.

In addition, the benefit system was unable to track and provide reporting related to the CARES Act UI programs. The DOL dedicated its resources to higher priorities to support its mission-essential functions due to the COVID-19 pandemic. Consequently, this delayed implementation of necessary system configurations required to support the overpayment processes until March 2021.

### **Effect:**

Due to the lack of controls, there is an increased risk for fraudulent claims and improper benefits paid during the last quarter of fiscal year 2020. The deficiencies in the identification and recording of benefit overpayments resulted in noncompliance with federal and state regulations. In addition, incomplete and inaccurate financial information was provided to the State Accounting Office (SAO) for inclusion in the State's Annual Report. Inaccurate reports were also filed with the U. S. Department of Labor. Further, the DOL could not determine a reasonable estimate for overpayment receivables for the CARES Act programs as a result of the lack of information associated with benefit overpayments, including a lack of research performed to identify fraudulent claims. These unknown factors are the basis for our disclaimer of opinion on the UCF.

### **Recommendation:**

The DOL management should develop and implement procedures to identify and record benefit overpayments in a timely and accurate manner. These procedures should allow for the tracking of information by fiscal year and periodic reconciliation of detail records to the general ledger. In addition, we recommend that the DOL establish processes to estimate and record an allowance for uncollectible accounts associated with the benefit overpayments receivable given the anticipated magnitude of the receivables. Lastly, the DOL should dedicate appropriate resources and develop a plan to complete any remaining system modifications necessary to support the identification, tracking and reporting of overpayments both internally and to the U.S. Department of Labor associated with the CARES Act UI programs.

### **Views of Responsible Officials:**

We concur with the finding.

*Effect: Inaccurate reports were also filed with the U. S. Department of Labor.* 

GDOL Response: The reports submitted were not inaccurate but compliant with the direction of the USDOL until the pending federal reporting program is implemented for the CARES Act programs. The reports will be updated when the programming is complete as required by USDOL.

Due to the lack of controls, there is an increased risk for fraudulent claims and improper benefits paid during the last quarter of fiscal year 2020.

GDOL Response: Prior to enactment of the CARES Act programs, GDOL had internal controls to verify identities with the Social Security Administration (SSA) as well as the detection and suspension of payments on accounts where more than two claimants attempted to use the same bank account for direct deposit of unemployment benefits. Additionally, verification of identity is also conducted when claims on filed with a cross match interface with the Georgia Department of Driver Services.

The ID.me, identity verification tool, was also implemented in July 2020 initially to require the verification of identity of individuals where suspicious and potential fraudulent activity was detected.

Identifying duplicate bank accounts systematically, as well as duplicate email addresses and telephone number were incorporated into the ID.me workflow which automated the process of suspending benefit payments, generating correspondence notifying the claimant to complete an identity verification and update their preferred payment information before payments could resume or be paid for individuals who were not already receiving benefits.

Claimants who have an established benefit year end date of July 1, 2019 or later, which includes claims filed March 2020 and forward, were systematically checked to identify claims with duplicate emails, telephone numbers, and bank accounts. Benefits were suspended on impacted claimants and they were notified of necessary actions to resolve these issues including identity verification through ID.me.

### State of Georgia

Affected claimants are provided a timeframe to meet the requirement before benefits are denied by a written determination. This process is now run every night to identify new claims filed meeting the defined criteria for suspicious activity.

In January 2021, the Department implemented the Integrity Data Hub (IDH) Identity (ID) Verification exchange as a first level identity verification first to individuals applying for and receiving Pandemic Unemployment Assistance (PUA) and are in the process of phasing in claimants requesting unemployment benefits on all other UI programs. Individuals who do not meet the conditions to satisfy the ID verification requirement are referred to the ID.me process as a secondary, more stringent process to verify identities.

Additionally, a staff application is available for staff to identify whether other claims with same contact information to include the mailing and residential addresses exist in the benefits

An online fraud reporting system is available and continuously expanded for individuals to report suspicious, fraudulent activity using their personal information without authorization, tips/leads about individuals who may be committing unemployment fraud, and more. Based on the nature of the report, benefits are suspended and an investigation is conducted to determine appropriate next actions by the Department which may include establishing overpayments, imposing fraud penalties, etc.

The ability to release eligibility determinations was implemented with the PUA application and processes in April 2020. A denial determination is and will continue to be released when an individual receiving unemployment benefits is later determined not eligible. These claims were documented on a list maintained by the Overpayment Unit until the functionality to establish overpayments became available.

When fraudulent activity is detected at any juncture of the claims process, all information available is documented and notice of a work item is sent to the Overpayment Unit to conduct an official investigation for overpayment and/or fraud. Instances involving false information about employment and/or wages result in a redetermination of eligibility, as appropriate, in addition to the overpayment investigation.

Unemployment Insurance Program Letter 01-16 states "in order to be eligible to receive administrative grants, a state must do the following in context of identifying and establishing improper payments...continue to make timely UC payments (if due) and wait to commence recovery of overpayments until an official determination of ineligibility is made..."

The overpayment system was implemented February 21, 2021 to accommodate the CARES Act program. In the interim while these programs were being programmed, as overpayments were detected and fraud was identified and investigated, a list of claimants was maintained by the Overpayment Unit. This was to track these activities to ensure fraud and non-fraud determinations will be established in the system when the programming was implemented.

### **Auditor's Concluding Remarks:**

The DOL states that the ETA 227 and ETA 902P reports submitted were not inaccurate. While the reports may have agreed to the overpayments data reflected on the DOL's internal, detailed records, the reports reflect zero balances for overpayments associated with CARES Act UI programs for the periods reviewed. The DOL additionally states amended reports will be submitted supporting the auditors' conclusion that overpayments were not identified appropriately or timely.

In addition, as reflected in the finding details and in the DOL's response within the "Views of Responsible Officials" above, modifications to the existing overpayment system, which would allow for the identification and tracking of UC overpayments associated with CARES Act programs, were not implemented until February 21, 2021. While the Georgia Department of Audits and Accounts (DOAA) acknowledges that many controls have been implemented to improve the identification, tracking, and reporting of overpayments for the CARES Act UI programs since June 30, 2020, these controls were not implemented until almost eight months after fiscal year-end, and potential overpayments still had not been fully analyzed by the DOL as of the last date of fieldwork. Therefore, the DOAA was unable to gain sufficient appropriate audit evidence to determine the magnitude of the unreported payable and receivable amounts associated with overpayments.

Furthermore, the DOL references verbiage reflected in Unemployment Insurance Program Letter (UIPL) No. 01-16 as follows, "in order to be eligible to receive administrative grants, a state must do the following in context of identifying and establishing improper payments...continue to make timely UC payments (if due) and wait to commence recovery of overpayments until an official determination of ineligibility is made..." This UIPL was issued "to remind state agencies of the requirements of Federal law pertaining to protecting individual rights in state procedures to prevent or recover unemployment compensation (UC) overpayments." Therefore, auditors do not believe that the guidance is intended to address the state agencies' obligation to identify overpayments initially but rather their obligation to protect claimants while preventing and recovering overpayments. The fact remains that the DOL did not have adequate procedures in place to make official determinations of ineligibility and overpayments associated with CARES Act UI programs during the period under review or within a reasonable amount of time after fiscal year-end.

We reaffirm our finding and will review the status of the DOL's corrective actions during our next audit.

#### STATE ENTITY: DEPARTMENT OF LABOR (continued)

#### 2020-009 Improve Controls over the Year-End Accruals Process

**Internal Control Impact:** Material Weakness

**Compliance Impact:** None

The Georgia Department of Labor did not record year-end accrual amounts related to the Unemployment Insurance programs created by the CARES Act.

#### **Background Information:**

On March 27, 2020, the Coronavirus Aid, Relief, and Economic Security (CARES) Act was signed into law. The CARES Act was designed to mitigate the economic effects of the COVID-19 pandemic in a variety of ways, including providing additional unemployment insurance (UI) provisions.

Title II, Subtitle A of the CARES Act, authorizes the following temporary UI programs:

- Federal Pandemic Unemployment Compensation (FPUC) The FPUC program provides eligible individuals with \$600 per week in addition to the weekly benefit amount they receive from certain other Unemployment Compensation (UC) programs.
- Pandemic Emergency Unemployment Compensation (PEUC) The PEUC program provides up to 13 weeks of benefits to individuals who have exhausted all rights to regular compensation under state law or Federal law with respect to a benefit year that ended on or after July 1, 2019, have no rights to regular compensation with respect to a week under any other State or Federal UC law, are not receiving compensation with respect to such week under the UC law of Canada, and are able to work, available to work, and actively seeking work.
- Pandemic Unemployment Assistance (PUA) The PUA program provides up to 39 weeks of benefits to those individuals who are not eligible for regular UC or extended benefits under State or Federal law or PEUC, including those who have exhausted all rights to such benefits.

#### Criteria:

The Department of Labor (DOL) is responsible for maintaining a system of controls over financial reporting in accordance with generally accepted accounting principles (GAAP). The design and operation of DOL's controls should allow management or employees, in the normal course of performing their assigned functions, to prevent, or detect and correct, misstatements of the financial statements in a timely manner. Further, the control structure should enable the DOL to provide accurate and timely information to be reported in the State's *Comprehensive Annual Financial Report* (Annual Report) and *Schedule of Expenditures of Federal Awards* (SEFA).

Proprietary Fund financial statements are reported using the economic resources measurement focus and the accrual basis of accounting. Under the accrual basis of accounting, revenues are recorded when earned and expenses are recorded when a liability is incurred, regardless of the timing of cash flows. Federal financial assistance is considered earned in the fiscal year in which eligibility requirements imposed by the grantor have been met. Specifically, at year-end, all benefit claims incurred by the DOL during the fiscal year but paid subsequent to fiscal year-end should be recorded in the current fiscal year as an expense and payable. A corresponding federal revenue and receivable should also be recorded in the same amount for the associated federal financial assistance.

#### **Condition:**

Our audit of the Unemployment Compensation Fund (UCF) included a review of year-end accruals related to Benefits Expense. We noted that the Benefits Payable balance reported within the UCF included amounts for regular UC; however, the balance did not include amounts for federal benefit claims associated with UI programs created by the CARES Act that were incurred during the fiscal year but paid after fiscal year-end. Additionally, corresponding federal revenue and receivables were not recorded for these federal benefits claims incurred.

Upon review of the DOL's benefit payments made after fiscal year-end, we determined the estimate for regular UC payables was reasonable, but the unreported payables related to reimbursable federal programs were estimated to be \$1.7 billion. An audit adjustment for this amount was proposed and accepted to report the year-end benefit accrual related to the CARES Act UI programs. In addition, a related federal revenue and receivable were recorded in the financial statements and the SEFA was updated to reflect the additional expenditures for the federal programs of the same amount.

#### Cause:

The DOL was not aware of the need to book benefit claims accruals for the federal reimbursable programs for the year under review until questioned by the auditors. In prior years, any benefit payments occurring after fiscal year-end involving federal reimbursable programs have been inconsequential to the UCF as reported in the Annual Report and have not been included in the financial statements prepared by the DOL. However, due to the receipt of UI funds associated with the CARES Act and the unprecedented volume of UC claims received in the last quarter of fiscal year 2020, the necessary benefit expense accrual at year-end increased tremendously and is significant to the UCF.

#### **Effect:**

Incomplete financial information was provided to the State Accounting Office (SAO) for inclusion in the State's Annual Report and SEFA. Without the adjustments proposed by auditors and accepted by the DOL, material misstatements would have been reflected in the State's financial statements.

#### **Recommendation:**

The DOL should develop and implement procedures to determine or estimate amounts for year-end benefit accruals related to all federal reimbursable programs as they are currently doing for the regular UI programs. Management should also ensure processes are in place to record related federal revenue and receivables and report the accrued expenditures on the State's SEFA.

#### **Views of Responsible Officials:**

We concur with the finding. The COVID-19 pandemic caused an unprecedented number of unemployment claims to be filed in Georgia which resulted in equally unprecedented benefit amounts that continue to be paid. Expansive changes in federal policy requirements left limited time to plan for year-end close procedures and full assurance that any updates in reporting system requirements were fully identified, vetted, communicated and implemented.

#### **Auditor's Concluding Remarks:**

The Georgia Department of Audits and Accounts (DOAA) acknowledges the overwhelming burden placed on the DOL during the last quarter of fiscal year 2020 due to the effects of the COVID-19 pandemic and the urgency with which payments were made to the unemployed citizens of Georgia. However, while auditors can provide limited technical assistance, it is the responsibility of the DOL management to make determinations regarding financial reporting. As auditors, it is our responsibility to determine whether these determinations are materially correct. We affirm our finding that the financial statements as presented did not include accruals for benefits payable related to federal UI funds.

#### STATE ENTITY: DEPARTMENT OF REVENUE

#### 2020-010 Strengthen Financial Reporting Controls

**Internal Control Impact:** Material Weakness

**Compliance Impact:** None

The Department of Revenue should strengthen controls over financial reporting to ensure the accuracy of the information it prepares for the State's financial statements.

#### **Background Information:**

The Department of Revenue (DOR) relies extensively on its tax return collection and processing information system (the system) to perform complex calculations and collect and process large volumes of tax returns, payments, and refunds for the State. Based on information obtained from the system, the sales taxes assessed during the month of June and collected by DOR in the subsequent month of July are reported as sales tax revenue and receivables in the State's *Comprehensive Annual Financial Report* (Annual Report) for the year ended June 30<sup>th</sup>.

During Fiscal Year 2020, the State implemented GASB Statement No. 84, Fiduciary Activities, which improves guidance regarding the identification of fiduciary activities for accounting and financial reporting purposes and how those activities should be reported. This Statement establishes criteria for identifying fiduciary activities of all state and local governments. The focus of the criteria generally is on (1) whether a government is controlling the assets of the fiduciary activity and (2) the beneficiaries with whom a fiduciary relationship exists. Separate criteria are included to identify fiduciary component units and postemployment benefit arrangements that are fiduciary activities. The implementation of this standard impacts the presentation of the receipts due to organizations external to the state.

#### Criteria:

The DOR is responsible for maintaining a system of controls over financial reporting in accordance with generally accepted accounting principles (GAAP). The design and operation of DOR's controls should allow management or employees, in the normal course of performing their assigned functions, to prevent, or detect and correct, misstatements of the financial statements in a timely manner. Further, the control structure should enable the DOR to provide accurate and timely information to be reported in the State's Annual Report.

#### **Condition:**

As presented for audit by DOR, the information to be reported as part of the General Fund included activity related to the sales tax proceeds received during July 2020 due to local governments. Given the implementation of GASB 84, this activity should have been presented in the Custodial Funds. The following errors were identified and corrected:

- Beginning Fund Balance was overstated by \$522,513,046
- Sales Tax Revenue was overstated by \$19,203,126
- Due to Custodial Funds was understated by \$541,716,172
- Sales Tax Receivable was overstated by \$260,979,563
- Allowance for Doubtful Accounts was overstated by \$236,868,952
- Deferred Inflows of Resources was overstated by \$24,110,611

#### Cause:

The DOR management relied on the system to determine the July 2020 sales tax accrual and the year-end sales tax receivable; however, the system was not configured to identify the portion of sales tax proceeds due to local governments included in these balances.

#### **Effect:**

Without effective controls over the financial reporting process, DOR cannot ensure the accuracy of the financial information reported. The auditors proposed and the DOR accepted adjusting entries to correct the errors noted above. This lack of effective controls increases the risk of misstatements in the State's Annual Report.

#### **Recommendation:**

The DOR should review the current reporting processes and incorporate additional analyses and thorough reviews of financial information. In addition, DOR should continue to provide training and guidance to staff that will aid in the prevention or timely detection and correction of errors in the year-end information used to prepare and issue the State's Annual Report.

#### **Views of Responsible Officials:**

As officials of the Department of Revenue, we concur with your finding and will take action(s) to remediate this issue and mitigate any future risks.

#### STATE ENTITY: DEPARTMENT OF REVENUE (continued)

#### 2020-011 Continue to Strengthen Logical Access Controls

Internal Control Impact: Significant Deficiency
Compliance Impact: Nonmaterial Noncompliance

**Repeat of Prior Year Finding:** 2019-009

The Department of Revenue should continue to strengthen controls over logical access within the tax return collection and processing information system.

#### **Background Information:**

The Department of Revenue (DOR) relies extensively on its tax return collection and processing information system (the system) to perform complex calculations and collect and process large volumes of tax returns, payments, and refunds for the State. The DOR is responsible for the effective operation of the system and related control activities, including segregation of duties. Controls over the system are essential for the reliability and integrity of DOR's financial data and to protect financial information from manipulation, corruption, or loss.

As part of our fiscal year 2020 audit, we followed up on DOR's efforts to implement corrective action plans in response to the prior year finding in which we reported that DOR did not have adequate controls in place over logical access within the system. Although DOR has not fully implemented all of its corrective action plans, we noted that ongoing efforts are being made.

#### Criteria:

The DOR is responsible for maintaining an effective information system, which includes information technology (IT) general controls that ensure logical access is assigned based on job roles and responsibilities along with enforcing segregation of incompatible duties. It also includes policies and procedures, which are important in establishing processes for managing and monitoring user access, changes made to user access roles, and defining segregation of duties rules that govern the assignment of access rights to specific roles.

Pursuant to the Official Code of Georgia Annotated (OCGA) §50-25-4(a)(20), the Georgia Technology Authority (GTA) is to establish technology security policies, standards, and services to be used by all agencies. The DOR is responsible for adhering to the technology security policies and standards which include:

- Access Control Policy (PS-08-009) Access to State information assets is to be controlled and monitored to protect from unauthorized access and disclosure.
- Authorization and Access Management Standard (SS-08-010) Requires periodic reviews of access
  control lists and logs to validate the appropriateness of user accounts and use of access privileges.
  Access control measures are critical to ensuring users only have access to the information for which
  they are authorized and need to perform their official duties.
- Separation of Production and Development Environments Standard (SS-08-031) Production systems require a stable and controlled environment to operate properly. Separating development and test activities from and restricting developer access to operational environments reduces the risks of inadvertent or unauthorized modifications to the operational system that could compromise the system's integrity or availability.

#### **Condition:**

In response to our recommendations to strengthen logical access controls, the DOR made several improvements to address the removal of most inappropriate user access to the server production environment and the system. Additionally, the DOR removed inappropriate user access and corrected the general security settings configuration for databases noted in previously reported deficiencies. However, our review revealed that the following deficiencies still exist:

- Our IT general controls review revealed that 23 out of 152 users had inappropriate privileged access to the system.
- Our review of DOR's system application users revealed that one (out of 40) had inappropriate access that was not commensurate with their job responsibilities.

Furthermore, our review of certain application controls within the system revealed that 68 out of 69 application users had inappropriate access and a conflict of segregation of duties.

The details related to these deficiencies have been provided to DOR management and shall not be considered a public record in accordance with the OCGA §50-6-9(b).

#### Cause:

The DOR did not have a user access review process for the server production environment in place to determine whether privileged user access continues to be appropriate based on job responsibilities.

The DOR did not have a process in place to review current users' functional access within the application to ensure that access continues to be appropriate based on each user's job responsibilities.

Six application roles were misconfigured causing a conflict of segregation of duties. Additionally, DOR has not established a formal process for reviewing the access privileges assigned to roles within the system to ensure roles are not misconfigured.

#### Effect:

The deficiencies in logical access result in noncompliance with the GTA technology security policies and standards and increase the risk of unauthorized access to the information system data and possible manipulation or loss of data. In addition, although the DOR provided evidence that there were no inappropriate changes to the annual interest rate in the interest and penalty application with the system, the incorrect annual interest rate could have been charged to past due accounts as a result of the inappropriate access and segregation of duties deficiencies noted.

#### **Recommendation:**

While the DOR immediately removed the inappropriate access noted for the 68 users in the interest and penalty application within the system, the DOR should continue to strengthen its logical access controls by:

- Documenting and implementing a user access review process for the server production environment and current users' application roles to determine whether users' access continues to be appropriate based on job responsibilities;
- Removing the additional inappropriate user access identified within the application;

- Correcting the configuration of the roles that allowed access to enter and approve the annual interest rate associated with past due accounts within the system; and
- Documenting and implementing procedures for reviewing privileges assigned to application roles to determine whether proper segregation of duties exist and are enforced within the system.

#### **Views of Responsible Officials:**

As officials of DOR, we concur with your audit findings and have taken steps to remediate the issues found and mitigate any future risks to our data and/or systems.

#### STATE ENTITY: SAVANNAH STATE UNIVERSITY

#### 2020-012 Internal Controls Over Financial Reporting

**Internal Control Impact:** Significant Deficiency

**Compliance Impact:** None

The Institution did not have adequate internal controls in place over the financial statement reporting process. The original financial statements, as presented for review, contained significant errors and misstatements.

#### Criteria:

Management is responsible for having adequate controls over the preparation of financial statements in accordance with generally accepted accounting principles (GAAP). The Institution's internal controls over GAAP financial reporting should include adequately trained personnel with the knowledge, skills and experience to prepare GAAP based financial statements and include all disclosures as required by the Governmental Accounting Standards Board (GASB).

#### **Condition:**

Our review of the Institution's GAAP basic financial statements, budget basis financial statements and notes to the financial statements revealed several errors. The following deficiencies were identified:

- The Institution recorded funds held for others and designated scholarships in the incorrect fund for numerous years. These accounts did not meet the requirements to be reported as fiduciary activities due to not being held in a custodial capacity, therefore they should have been recorded as restricted funds. Significant adjustments were necessary to properly reflect the financial statements and note disclosures.
- Cash and cash equivalents are misclassified as cash and cash equivalents externally restricted in the amount of \$1,094,639.00.
- There were several other insignificant misstatements noted on the financial statements, note disclosures and schedule of expenditures of federal awards.

#### Cause:

In discussing these deficiencies with management, they stated that this was due to turnover of staff.

#### **Effect:**

Significant misstatements were included in the financial statements presented for review. The lack of controls and monitoring could impact the reporting of the Institution's financial position and results of operations.

#### **Recommendation:**

The Institution should strengthen their internal controls and preparation and review procedures over financial reporting to ensure that the financial statements, including disclosures, presented for review are complete and accurate. These procedures should be performed by a properly trained individual(s) possessing a thorough understanding of GAAP, the applicable GASB pronouncements and knowledge of the Institution's activities and operations. The Institution should also consider implementing the use of a review checklist to assist in the review process over the financial statements.

#### **Views of Responsible Officials:**

We Concur with this finding.



# Schedule of Expenditures of Federal Awards

The Schedule of Expenditures of Federal Awards (Schedule) is presented for purposes of additional analysis as required by the Uniform Guidance. The Schedule provides a summary of the State's federal program expenditures for the fiscal year ended June 30, 2020.

The Schedule presents total federal awards expended for each individual federal program, cluster, and federal awarding agency. The Notes to the Schedule, which are presented on pages C-128 through C-131, describe the significant accounting policies used in preparing the Schedule and other related information.

	Federal CFDA	Additional Award Identification	Name of Funder Pass-Through
Federal Awarding Agency/Program Title AFRICAN DEVELOPMENT FOUNDATION	Number	(Optional)	Entity
AFRICAN DEVELOPMENT FOUNDATION			
AEOP BATTELLE ECYBERMISSION	01.U01	US0010000718154	ARMY EDUCATIONAL OUTREACH PROGRAM
FOTAL AFRICAN DEVELOPMENT FOUNDATION			
DEPARTMENT OF AGRICULTURE			
AGRICULTURAL RESEARCH BASIC AND APPLIED RESEARCH	10.001		OREGON STATE UNIVERSITY
AGRICULTURAL RESEARCH BASIC AND APPLIED RESEARCH	10.001		PURDUE UNIVERSITY
AGRICULTURAL RESEARCH BASIC AND APPLIED RESEARCH	10.001		
PLANT AND ANIMAL DISEASE, PEST CONTROL, AND ANIMAL CARE	10.025		
PLANT AND ANIMAL DISEASE, PEST CONTROL, AND ANIMAL CARE	10.025		
WILDLIFE SERVICES	10.028		
WETLANDS RESERVE PROGRAM  /OLUNTARY PUBLIC ACCESS AND HABITAT INCENTIVE PROGRAM	10.072		
WILDFIRES AND HURRICANES INDEMNITY PROGRAM PLUS	10.093 10.129		
MARKET NEWS	10.129		
MARKET PROTECTION AND PROMOTION	10.153		
WHOLESALE FARMERS AND ALTERNATIVE MARKET DEVELOPMENT	10.164		
SPECIALTY CROP BLOCK GRANT PROGRAM - FARM BILL	10.170		
SPECIALTY CROP BLOCK GRANT PROGRAM - FARM BILL	10.170		CLEMSON UNIVERSITY
SPECIALTY CROP BLOCK GRANT PROGRAM - FARM BILL	10.170		GEORGIA CITRUS ASSOCIATION
SPECIALTY CROP BLOCK GRANT PROGRAM - FARM BILL	10.170		GEORGIA PEACH COUNCIL
			KENNESAW STATE UNIVERSITY RESEARCH AND SERVICE
SPECIALTY CROP BLOCK GRANT PROGRAM - FARM BILL	10.170		FOUNDATION
SPECIALTY CROP BLOCK GRANT PROGRAM - FARM BILL	10.170		PENNSYLVANIA STATE UNIVERSITY
SPECIALTY CROP BLOCK GRANT PROGRAM - FARM BILL	10.170		THE CENTER FOR PRODUCE SAFETY
SPECIALTY CROP BLOCK GRANT PROGRAM - FARM BILL	10.170		THE CENTER FOR PRODUCE SAFETY
SPECIALTY CROP BLOCK GRANT PROGRAM - FARM BILL	10.170		THE CENTER FOR PRODUCE SAFETY
SPECIALTY CROP BLOCK GRANT PROGRAM - FARM BILL	10.170		
FRADE MITIGATION PROGRAM ELIGIBLE RECIPIENT AGENCY OPERATIONAL			
GRANTS FOR AGRICULTURAL RESEARCH, SPECIAL RESEARCH	10.178		SOUTH CAROLINA SEA GRANT
GRANTS	10.200		CONSORTIUM, INC.
GRANTS FOR AGRICULTURAL RESEARCH, SPECIAL RESEARCH GRANTS	10.200		UNIVERSITY OF FLORIDA
GRANTS FOR AGRICULTURAL RESEARCH, SPECIAL RESEARCH GRANTS	10.200		UNIVERSITY OF FLORIDA
GRANTS FOR AGRICULTURAL RESEARCH, SPECIAL RESEARCH	40.200		VIRGINIA POLYTECHNIC INSTITUTE
GRANTS COOPERATIVE FORESTRY RESEARCH	10.200		AND STATE UNIVERSITY
PAYMENTS TO AGRICULTURAL EXPERIMENT STATIONS UNDER THE	10.202		
HATCH ACT PAYMENTS TO AGRICULTURAL EXPERIMENT STATIONS UNDER THE HATCH	10.203		UNIVERSITY OF GUAM
ACT	10.203		
PAYMENTS TO 1890 LAND-GRANT COLLEGES AND TUSKEGEE UNIVERSITY	10.205		
ANIMAL HEALTH AND DISEASE RESEARCH	10.207		
HIGHER EDUCATION GRADUATE FELLOWSHIPS GRANT PROGRAM	10.210		
SMALL BUSINESS INNOVATION RESEARCH	10.212		CANDIDUS, INC.
			GEORGIA SOUTHERN UNIVERSITY RESEARCH AND SERVICE
SMALL BUSINESS INNOVATION RESEARCH	10.212		FOUNDATION, INC.
SMALL BUSINESS INNOVATION RESEARCH	10.212		UES, INC.
SUSTAINABLE AGRICULTURE RESEARCH AND EDUCATION	10.215		CLEMSON UNIVERSITY
			GEORGIA SOUTHERN UNIVERSITY RESEARCH AND SERVICE
SUSTAINABLE AGRICULTURE RESEARCH AND EDUCATION	10.215		FOUNDATION, INC.
SUSTAINABLE AGRICULTURE RESEARCH AND EDUCATION	10.215		TEXAS A&M UNIVERSITY
SUSTAINABLE AGRICULTURE RESEARCH AND EDUCATION	10.215		
1890 INSTITUTION CAPACITY BUILDING GRANTS	10.216		UNIVERSITY OF MARYLAND EASTERI SHORE

Indented and italicized award lines indicate pass-through funding.

Identifying Number Assigned By Funder Pass-Through	Total Amount Provided to	Federal	Federal Program	Cluster	Cluster
Entity	Sub-Recipients	Expenditures	Total	Name	Total
US0010000718154		\$6,249	\$6,249	N/A	Şi
	_	\$6,249			
J2285A-C		\$13,901	\$3,216,279	RESEARCH AND DEVELOPMENT	\$1,146,369,26
F9001994502008		\$13,461	\$3,216,279	RESEARCH AND DEVELOPMENT	\$1,146,369,26
		\$3,188,917	\$3,216,279	RESEARCH AND DEVELOPMENT	\$1,146,369,2
	\$57,308	\$881,942	\$1,770,174	N/A	44.445.050.00
	\$7,309	\$888,232	\$1,770,174	RESEARCH AND DEVELOPMENT	\$1,146,369,26
		\$335,686 \$66,045	\$335,686 \$66,045	RESEARCH AND DEVELOPMENT N/A	\$1,146,369,26
		\$213,063	\$213,063	N/A	÷
		\$12,884,459	\$12,884,459	N/A	Ş
		\$146	\$146	N/A	ç
		\$84,188	\$84,188	N/A	Ş
		\$7,516	\$7,516	RESEARCH AND DEVELOPMENT	\$1,146,369,26
	\$496,040	\$1,177,055	\$1,367,022	N/A	\$
19432052011936		\$25,450	\$1,367,022	RESEARCH AND DEVELOPMENT	\$1,146,369,26
RGACA0001179801		\$10,900	\$1,367,022	RESEARCH AND DEVELOPMENT	\$1,146,369,26
RGAPCRD317197CV		\$36,518	\$1,367,022	RESEARCH AND DEVELOPMENT	\$1,146,369,26
AM170100XXXXG018		\$14,945	\$1,367,022	RESEARCH AND DEVELOPMENT	\$1,146,369,26
6051UGRFPDA7029		\$12,624	\$1,367,022	RESEARCH AND DEVELOPMENT	\$1,146,369,26
2020CPS03		\$37,330	\$1,367,022	RESEARCH AND DEVELOPMENT	\$1,146,369,26
2020CPS04		\$22,960	\$1,367,022	RESEARCH AND DEVELOPMENT	\$1,146,369,26
2020CPS08		\$23,998	\$1,367,022	RESEARCH AND DEVELOPMENT	\$1,146,369,26
		\$5,242	\$1,367,022	RESEARCH AND DEVELOPMENT	\$1,146,369,26
	\$2,364,000	\$40,732,394	\$40,732,394	N/A	\$
20143850022308		\$3,082	\$59,197	RESEARCH AND DEVELOPMENT	\$1,146,369,26
2000778818		\$7,211	\$59,197	RESEARCH AND DEVELOPMENT	\$1,146,369,26
PO1800632826		\$10,219	\$59,197	RESEARCH AND DEVELOPMENT	\$1,146,369,26
42255919105		\$38,685	\$59,197	RESEARCH AND DEVELOPMENT	\$1,146,369,26
		\$1,391,264	\$1,391,264	RESEARCH AND DEVELOPMENT	\$1,146,369,26
RUGUA0001171801		\$2,474	\$6,524,944	RESEARCH AND DEVELOPMENT	\$1,146,369,26
		\$6,522,470	\$6,524,944	RESEARCH AND DEVELOPMENT	\$1,146,369,26
		\$3,636,074	\$3,636,074	RESEARCH AND DEVELOPMENT	\$1,146,369,26
		\$85,109	\$85,109	RESEARCH AND DEVELOPMENT	\$1,146,369,26
		\$127,535	\$127,535	RESEARCH AND DEVELOPMENT	\$1,146,369,26
HAIDEKKER		\$20,635	\$34,118	RESEARCH AND DEVELOPMENT	\$1,146,369,26
63828383-1		\$13,611	\$34,118	RESEARCH AND DEVELOPMENT	\$1,146,369,26
CON002993		-\$128	\$34,118	RESEARCH AND DEVELOPMENT	\$1,146,369,26
21552152013485		\$19,997	\$5,738,596	RESEARCH AND DEVELOPMENT	\$1,146,369,26
63828383-2		\$21,633	\$5,738,596	RESEARCH AND DEVELOPMENT	\$1,146,369,26
M1803790		\$3,238	\$5,738,596	RESEARCH AND DEVELOPMENT	\$1,146,369,26
	\$3,860,731	\$5,693,728	\$5,738,596	RESEARCH AND DEVELOPMENT	\$1,146,369,26
NIFA5208140UOG		\$4,900	\$53,781	RESEARCH AND DEVELOPMENT	\$1,146,369,26

		Additional	
	Federal	Award	Name of Funder
	CFDA	Identification	Pass-Through
Federal Awarding Agency/Program Title	Number	(Optional)	Entity
1890 INSTITUTION CAPACITY BUILDING GRANTS	10.216		
HIGHER EDUCATION - INSTITUTION CHALLENGE GRANTS PROGRAM	10.217		UNIVERSITY OF ARKANSAS
DIOTECUNIOLO CV DICK ACCECCA ACAT DECEADOU	40.240		TEXAS A&M AGRILIFE EXTENSION
BIOTECHNOLOGY RISK ASSESSMENT RESEARCH BIOTECHNOLOGY RISK ASSESSMENT RESEARCH	10.219		SERVICE LINIVERSITY OF MAININES OF A
BIOTECHNOLOGY RISK ASSESSMENT RESEARCH BIOTECHNOLOGY RISK ASSESSMENT RESEARCH	10.219 10.219		UNIVERSITY OF MINNESOTA
AGRICULTURAL AND RURAL ECONOMIC RESEARCH, COOPERATIVE	10.219		
AGREEMENTS AND COLLABORATIONS	10.250		
CONSUMER DATA AND NUTRITION RESEARCH	10.253		
AGRICULTURAL MARKET AND ECONOMIC RESEARCH	10.290		
INTEGRATED PROGRAMS	10.303		CLEMSON UNIVERSITY
NTEGRATED PROGRAMS	10.303		
HOMELAND SECURITY AGRICULTURAL	10.304		UNIVERSITY OF FLORIDA
HOMELAND SECURITY AGRICULTURAL	10.304		
ORGANIC AGRICULTURE RESEARCH AND EXTENSION INITIATIVE	10.307		CLEMSON UNIVERSITY
ORGANIC AGRICULTURE RESEARCH AND EXTENSION INITIATIVE	10.307		UNIVERSITY OF FLORIDA
ORGANIC AGRICULTURE RESEARCH AND EXTENSION INITIATIVE	10.307		
SPECIALTY CROP RESEARCH INITIATIVE	10.309		CLEMSON UNIVERSITY
SPECIALTY CROP RESEARCH INITIATIVE	10.309		CORNELL UNIVERSITY
SPECIALTY CROP RESEARCH INITIATIVE	10.309		KANSAS STATE UNIVERSITY
SPECIALTY CROP RESEARCH INITIATIVE	10.309		MICHIGAN STATE UNIVERSITY
SPECIALTY CROP RESEARCH INITIATIVE	10.309		MICHIGAN STATE UNIVERSITY
SPECIALTY CROP RESEARCH INITIATIVE	10.309		NEW MEXICO STATE UNIVERSITY
SPECIALTY CROP RESEARCH INITIATIVE	10.309		NORTH CAROLINA STATE UNIVERSIT
SPECIALTY CROP RESEARCH INITIATIVE	10.309		NORTH CAROLINA STATE UNIVERSIT
CDECIALTY CDOD DECEADOL INITIATIVE	10 200		NODTH CAROLINA STATE UNIVERSIT
SPECIALTY CROP RESEARCH INITIATIVE	10.309		NORTH CAROLINA STATE UNIVERSIT
SPECIALTY CROP RESEARCH INITIATIVE	10.309		NORTH CAROLINA STATE UNIVERSIT
SPECIALLY CHOP RESEARCH INTIATIVE	10.309		TEXAS A&M AGRILIFE EXTENSION
SPECIALTY CROP RESEARCH INITIATIVE	10.309		SERVICE
SPECIALTY CROP RESEARCH INITIATIVE	10.309		TEXAS A&M UNIVERSITY
SPECIALTY CROP RESEARCH INITIATIVE	10.309		TEXAS A&M UNIVERSITY
SPECIALTY CROP RESEARCH INITIATIVE	10.309		UNIVERSITY OF FLORIDA
SPECIALTY CROP RESEARCH INITIATIVE	10.309		UNIVERSITY OF FLORIDA
SPECIALTY CROP RESEARCH INITIATIVE	10.309		UNIVERSITY OF FLORIDA
SPECIALTY CROP RESEARCH INITIATIVE	10.309		WASHINGTON STATE UNIVERSITY
SPECIALTY CROP RESEARCH INITIATIVE	10.309		WASHINGTON STATE UNIVERSITY
SPECIALTY CROP RESEARCH INITIATIVE	10.309		WASHINGTON STATE UNIVERSITY
SPECIALTY CROP RESEARCH INITIATIVE	10.309		
			KENNESAW STATE UNIVERSITY
			RESEARCH AND SERVICE
AGRICULTURE AND FOOD RESEARCH INITIATIVE (AFRI)	10.310		FOUNDATION
AGRICULTURE AND FOOD RESEARCH INITIATIVE (AFRI)	10.310		LOUISIANA STATE UNIVERSITY
AGRICULTURE AND FOOD RESEARCH INITIATIVE (AFRI)	10.310		MICHIGAN STATE UNIVERSITY
AGRICULTURE AND FOOD RESEARCH INITIATIVE (AFRI)	10.310		NORTH CAROLINA STATE UNIVERSIT
1001011171105 1110 5000 05051001111171175 (1501)			
AGRICULTURE AND FOOD RESEARCH INITIATIVE (AFRI)	10.310		NORTH CAROLINA STATE UNIVERSIT
ACRICIUTURE AND FOOD RECEARCH MUTATURE (ASSI)	10.240		NORTH CAROLINA CTATE LINE
AGRICULTURE AND FOOD RESEARCH INITIATIVE (AFRI)	10.310		NORTH CAROLINA STATE UNIVERSITY
AGRICULTURE AND FOOD RESEARCH INITIATIVE (AFRI)  AGRICULTURE AND FOOD RESEARCH INITIATIVE (AFRI)	10.310		OHIO STATE UNIVERSITY
AUNICULTUNE AIND FOUD RESEARCH INITIATIVE (AFRI)	10.310		PENNSYLVANIA STATE UNIVERSITY TEXAS A&M AGRILIFE EXTENSION
AGRICULTURE AND FOOD RESEARCH INITIATIVE (AFRI)	10.310		SERVICE
	10.310		U.S. ENDOWMENT FOR FORESTRY
Nonicoerone with 1000 neservices minimum ( ) in my			O.S. LINDOWNIENT FOR FORESTRY
	10 310		AND COMMUNITIES INC
AGRICULTURE AND FOOD RESEARCH INITIATIVE (AFRI)	10.310		AND COMMUNITIES, INC.
AGRICULTURE AND FOOD RESEARCH INITIATIVE (AFRI) AGRICULTURE AND FOOD RESEARCH INITIATIVE (AFRI)	10.310		UNIVERSITY OF CALIFORNIA
AGRICULTURE AND FOOD RESEARCH INITIATIVE (AFRI)			

Indented and italicized award lines indicate pass-through funding.

Identifying Number Assigned By Funder Pass-Through	Total Amount Provided to	Federal	Federal Program	Cluster	Cluster
Entity	Sub-Recipients \$5,556	Expenditures \$48,881	<i>Total</i> \$53,781	Name RESEARCH AND DEVELOPMENT	**Total \$1,146,369,265
	٥٥,٥٥٥	740,001	\$33,761	RESEARCH AND DEVELOPMENT	\$1,140,303,203
UAAES9144403		\$39,662	\$39,662	RESEARCH AND DEVELOPMENT	\$1,146,369,265
M1800644		\$20,291	\$233,927	RESEARCH AND DEVELOPMENT	\$1,146,369,265
H005031601		\$51,667	\$233,927	RESEARCH AND DEVELOPMENT	\$1,146,369,265
	\$19,754	\$161,969	\$233,927	RESEARCH AND DEVELOPMENT	\$1,146,369,265
		\$16,850	\$16,850	RESEARCH AND DEVELOPMENT	\$1,146,369,265
		\$44,892	\$44,892	RESEARCH AND DEVELOPMENT	\$1,146,369,26
		\$195,202	\$195,202	RESEARCH AND DEVELOPMENT	\$1,146,369,265
18812072011599		\$16,961	\$236,273	RESEARCH AND DEVELOPMENT	\$1,146,369,265
UEDCD00044545	\$46,366	\$219,312	\$236,273	RESEARCH AND DEVELOPMENT	\$1,146,369,265
UFDSP00011545		\$14,171	\$252,551	RESEARCH AND DEVELOPMENT	\$1,146,369,265
2051 207 2012700		\$238,380	\$252,551	RESEARCH AND DEVELOPMENT	\$1,146,369,265
2051-207-2012799		\$38,638 \$141,343	\$874,490 \$874,490	RESEARCH AND DEVELOPMENT	\$1,146,369,265
UFDSP00012045	\$620,880			RESEARCH AND DEVELOPMENT RESEARCH AND DEVELOPMENT	\$1,146,369,265 \$1,146,369,265
21702072023550	\$020,000	\$694,509 <i>\$37,709</i>	\$874,490 \$2,008,269	RESEARCH AND DEVELOPMENT	\$1,146,369,265
7959810783		\$7,426	\$2,008,269	RESEARCH AND DEVELOPMENT	\$1,146,369,265
S19016		\$74,212	\$2,008,269	RESEARCH AND DEVELOPMENT	\$1,146,369,265
RC105573UGARF		\$109,249	\$2,008,269	RESEARCH AND DEVELOPMENT	\$1,146,369,265
RC107752B		\$19,482	\$2,008,269	RESEARCH AND DEVELOPMENT	\$1,146,369,265
Q01893		\$55,097	\$2,008,269	RESEARCH AND DEVELOPMENT	\$1,146,369,265
2010136508		-\$3,257	\$2,008,269	RESEARCH AND DEVELOPMENT	\$1,146,369,265
2016022803		\$211,698	\$2,008,269	RESEARCH AND DEVELOPMENT	\$1,146,369,265
2017039805		\$26,406	\$2,008,269	RESEARCH AND DEVELOPMENT	\$1,146,369,265
2019-1455-02		\$30,819	\$2,008,269	RESEARCH AND DEVELOPMENT	\$1,146,369,265
07\$170716		\$842	\$2,008,269	RESEARCH AND DEVELOPMENT	\$1,146,369,265
06M1703439		\$1,497	\$2,008,269	RESEARCH AND DEVELOPMENT	\$1,146,369,265
M1900020		\$119,110	\$2,008,269	RESEARCH AND DEVELOPMENT	\$1,146,369,265
SUB00002014		\$10,771	\$2,008,269	RESEARCH AND DEVELOPMENT	\$1,146,369,265
UFDSP00010607		\$16,173	\$2,008,269	RESEARCH AND DEVELOPMENT	\$1,146,369,265
UFDSP00011194		\$161,823	\$2,008,269	RESEARCH AND DEVELOPMENT	\$1,146,369,265
125970G004092		\$89,520	\$2,008,269	RESEARCH AND DEVELOPMENT	\$1,146,369,265
133321G004107		\$20,263	\$2,008,269	RESEARCH AND DEVELOPMENT	\$1,146,369,265
133336-G003924	\$385,916	<i>\$41,369</i> \$978,060	<i>\$2,008,269</i> \$2,008,269	RESEARCH AND DEVELOPMENT RESEARCH AND DEVELOPMENT	\$1,146,369,265 \$1,146,369,265
	ψ303,310	<i>\(\psi\)</i>	<b>\$2,000,203</b>	1,202,1101,711,9 92,722,07,112,11	ψ1/1 (0)303/203
2014-67001-2185		\$2,108	\$7,929,909	N/A	\$0
PO-0000037155		\$57,779	\$7,929,909	RESEARCH AND DEVELOPMENT	\$1,146,369,265
RC104967UGA		\$56,511	\$7,929,909	RESEARCH AND DEVELOPMENT	\$1,146,369,265
2018053002		\$192,313	\$7,929,909	RESEARCH AND DEVELOPMENT	\$1,146,369,265
2019-1507-04		\$5,295	\$7,929,909	RESEARCH AND DEVELOPMENT	\$1,146,369,265
CON009738		\$24.040	\$7,020,000	RESEARCH AND DEVELOPMENT	¢1 146 260 266
60045862		\$34,949 \$99,177	\$7,929,909 \$7,929,909	RESEARCH AND DEVELOPMENT	\$1,146,369,265 \$1,146,369,265
1198-UG-USDA-3179		\$104,023	\$7,929,909	RESEARCH AND DEVELOPMENT	\$1,146,369,265
M1902599		\$23,256	\$7,929,909	RESEARCH AND DEVELOPMENT	\$1,146,369,265
E18-16		\$109,147	\$7,929,909	RESEARCH AND DEVELOPMENT	\$1,146,369,265
A170397S004		\$9,997	\$7,929,909	RESEARCH AND DEVELOPMENT	\$1,146,369,265
596002052		\$67,725	\$7,929,909	RESEARCH AND DEVELOPMENT	\$1,146,369,265
UFDSP00011707		\$19,176	\$7,929,909	RESEARCH AND DEVELOPMENT	\$1,146,369,265

		Additional	
	Federal	Award	Name of Funder
	CFDA	Identification	Pass-Through
Federal Awarding Agency/Program Title	Number	(Optional)	Entity
AGRICULTURE AND FOOD RESEARCH INITIATIVE (AFRI)	10.310		UNIVERSITY OF FLORIDA
AGRICULTURE AND FOOD RESEARCH INITIATIVE (AFRI)	10.310		UNIVERSITY OF FLORIDA
AGRICULTURE AND FOOD RESEARCH INITIATIVE (AFRI)	10.310		UNIVERSITY OF FLORIDA
AGRICULTURE AND FOOD RESEARCH INITIATIVE (AFRI)	10.310		UNIVERSITY OF ILLINOIS
AGRICULTURE AND FOOD RESEARCH INITIATIVE (AFRI)	10.310		UNIVERSITY OF MARYLAND
AGRICULTURE AND FOOD RESEARCH INITIATIVE (AFRI)	10.310		UNIVERSITY OF MICHIGAN
AGRICULTURE AND FOOD RESEARCH INITIATIVE (AFRI)	10.310		UNIVERSITY OF MINNESOTA
AGRICULTURE AND FOOD RESEARCH INITIATIVE (AFRI)	10.310		UNIVERSITY OF NEBRASKA-LINCOLN
AGRICULTURE AND FOOD RESEARCH INITIATIVE (AFRI)	10.310		UNIVERSITY OF TENNESSEE
AGRICULTURE AND FOOD RESEARCH INITIATIVE (AFRI)	10.310		UNIVERSITY OF TENNESSEE
AGRICULTURE AND FOOD RESEARCH INITIATIVE (AFRI)	10.310		UNIVERSITY OF TENNESSEE
AGRICULTURE AND FOOD RESEARCH INITIATIVE (AFRI)	10.310		UTAH STATE UNIVERSITY
AGRICULTURE AND FOOD RESEARCH INITIATIVE (AFRI)	10.310		OTHER STATE OF THE
SUN GRANT PROGRAM	10.320		UNIVERSITY OF TENNESSEE
SUN GRANT PROGRAM			UNIVERSITY OF TENNESSEE
	10.320		UNIVERSITY OF TENNESSEE
CAPACITY BUILDING FOR NON-LAND GRANT COLLEGES OF	40.226		A ALCCOLUDI CTATE LINUI (EDCITY
AGRICULTURE (NLGCA)	10.326		MISSOURI STATE UNIVERSITY
NATIONAL FOOD SAFETY TRAINING, EDUCATION, EXTENSION,			
OUTREACH, AND TECHNICAL ASSISTANCE COMPETITIVE GRANTS			
PROGRAM	10.328		ALABAMA A&M UNIVERSITY
NATIONAL FOOD SAFETY TRAINING, EDUCATION, EXTENSION,			
OUTREACH, AND TECHNICAL ASSISTANCE COMPETITIVE GRANTS			
PROGRAM	10.328		UNIVERSITY OF FLORIDA
NATIONAL FOOD SAFETY TRAINING, EDUCATION, EXTENSION,			
OUTREACH, AND TECHNICAL ASSISTANCE COMPETITIVE GRANTS			VIRGINIA POLYTECHNIC INSTITUTE
PROGRAM	10.328		AND STATE UNIVERSITY
NATIONAL FOOD SAFETY TRAINING, EDUCATION, EXTENSION, OUTREACH,			
AND TECHNICAL ASSISTANCE COMPETITIVE GRANTS PROGRAM	10.328		
CROP PROTECTION AND PEST MANAGEMENT COMPETITIVE GRANTS			
PROGRAM	10.329		NORTH CAROLINA STATE UNIVERSITY
CROP PROTECTION AND PEST MANAGEMENT COMPETITIVE GRANTS			
PROGRAM	10.329		NORTH CAROLINA STATE UNIVERSITY
CROP PROTECTION AND PEST MANAGEMENT COMPETITIVE GRANTS			
PROGRAM	10.329		NORTH CAROLINA STATE UNIVERSITY
CROP PROTECTION AND PEST MANAGEMENT COMPETITIVE GRANTS			
PROGRAM	10.329		NORTH CAROLINA STATE UNIVERSITY
CROP PROTECTION AND PEST MANAGEMENT COMPETITIVE GRANTS	20.023		7.67777 6 11.02170 7 67772 67777 27.0777
PROGRAM	10.329		NORTH CAROLINA STATE UNIVERSITY
CROP PROTECTION AND PEST MANAGEMENT COMPETITIVE GRANTS	10.323		NONTH CAROLINA STATE ON VERSITT
PROGRAM	10.329		NORTH CAROLINA STATE LINUVERSITY
CROP PROTECTION AND PEST MANAGEMENT COMPETITIVE GRANTS	10.329		NORTH CAROLINA STATE UNIVERSITY
	10 220		RUTGERS, THE STATE UNIVERSITY OF
PROGRAM	10.329		NEW JERSEY
CROP PROTECTION AND PEST MANAGEMENT COMPETITIVE GRANTS	40.000		T-1/40 4044 (4)11 (FD0)T-1
PROGRAM	10.329		TEXAS A&M UNIVERSITY
CROP PROTECTION AND PEST MANAGEMENT COMPETITIVE GRANTS			
PROGRAM	10.329		TEXAS A&M UNIVERSITY
CROP PROTECTION AND PEST MANAGEMENT COMPETITIVE GRANTS			
PROGRAM	10.329		UNIVERSITY OF FLORIDA
CROP PROTECTION AND PEST MANAGEMENT COMPETITIVE GRANTS			
PROGRAM	10.329		
ALFALFA AND FORAGE RESEARCH PROGRAM	10.330		MICHIGAN STATE UNIVERSITY
			UNIVERSITY OF WISCONSIN -
ALFALFA AND FORAGE RESEARCH PROGRAM	10.330		MADISON
ALFALFA AND FORAGE RESEARCH PROGRAM	10.330		
VETERINARY SERVICES GRANT PROGRAM	10.336		
RURAL BUSINESS DEVELOPMENT GRANT	10.351		
OUTREACH AND ASSISTANCE FOR SOCIALLY DISADVANTAGED AND			
VETERAN FARMERS AND RANCHERS	10.443		
OUTREACH AND ASSISTANCE FOR SOCIALLY DISADVANTAGED AND			
VETERAN FARMERS AND RANCHERS	10.443		
RURAL COMMUNITY DEVELOPMENT INITIATIVE	10.446		
COOPERATIVE AGREEMENTS WITH STATES FOR INTRASTATE MEAT AND			
POULTRY INSPECTION	10.475		

Indented and italicized award lines indicate pass-through funding.

Identifying Number Assigned By Funder Pass-Through	Total Amount Provided to	Federal	Federal Program	Cluster	Cluster
Entity	Sub-Recipients	Expenditures	Total	Name	Total
UFDSP00011873		\$541,930	\$7,929,909	RESEARCH AND DEVELOPMENT	\$1,146,369,265
UFDSP00012103		\$91,532	\$7,929,909	RESEARCH AND DEVELOPMENT	\$1,146,369,265
UFDSP00012187		\$86,386	\$7,929,909	RESEARCH AND DEVELOPMENT	\$1,146,369,265
092155-17048		\$51,191	\$7,929,909	RESEARCH AND DEVELOPMENT	\$1,146,369,265
54843Z5001201		\$78,820	\$7,929,909	RESEARCH AND DEVELOPMENT	\$1,146,369,265
3004829728		\$64,454	\$7,929,909	RESEARCH AND DEVELOPMENT	\$1,146,369,265
A0051247011		\$4,857	\$7,929,909	RESEARCH AND DEVELOPMENT	\$1,146,369,265
2562390235314		\$32,060	\$7,929,909	RESEARCH AND DEVELOPMENT	\$1,146,369,265
8500047012		\$1,171	\$7,929,909	RESEARCH AND DEVELOPMENT	\$1,146,369,265
9500073193		\$48,149	\$7,929,909	RESEARCH AND DEVELOPMENT	\$1,146,369,265
9500082983		\$7,109	\$7,929,909	RESEARCH AND DEVELOPMENT	\$1,146,369,265
200984420		\$36,697	\$7,929,909	RESEARCH AND DEVELOPMENT	\$1,146,369,265
	\$1,055,813	\$6,007,988	\$7,929,909	RESEARCH AND DEVELOPMENT	\$1,146,369,265
9500069679	\$12,206	\$12,206	\$13,320	RESEARCH AND DEVELOPMENT	\$1,146,369,265
9500070415	\$114	\$1,114	\$13,320	RESEARCH AND DEVELOPMENT	\$1,146,369,265
	,	. ,	, ,,,		, , ,,,,,,,,,,,,,,,,,,,,,,,,,,,,,,,,,,,
16042-001		\$21,312	\$21,312	N/A	\$0
2017-70020-27253-FVSU		\$1,552	\$195,411	N/A	\$0
2027 70020 27200 7 700		¥2)552	Ÿ130) i11		, , ,
UFDSP00012353		\$5,756	\$195,411	RESEARCH AND DEVELOPMENT	\$1,146,369,265
54595419864		\$4,007	\$195,411	RESEARCH AND DEVELOPMENT	\$1,146,369,265
	\$73,279	\$184,096	\$195,411	RESEARCH AND DEVELOPMENT	\$1,146,369,265
2015008502		-\$21,104	\$569,691	RESEARCH AND DEVELOPMENT	\$1,146,369,265
2015008538		\$2,325	\$569,691	RESEARCH AND DEVELOPMENT	\$1,146,369,265
2018320001		\$18,451	\$569,691	RESEARCH AND DEVELOPMENT	\$1,146,369,265
2018-32000-12		\$978	\$569,691	RESEARCH AND DEVELOPMENT	\$1,146,369,265
2018320005		\$6,165	\$569,691	RESEARCH AND DEVELOPMENT	\$1,146,369,265
2018320007		\$94,620	\$569,691	RESEARCH AND DEVELOPMENT	\$1,146,369,265
763		\$4,491	\$569,691	RESEARCH AND DEVELOPMENT	\$1,146,369,265
06S170649		\$8,616	\$569,691	RESEARCH AND DEVELOPMENT	\$1,146,369,265
M1900309		\$48,871	\$569,691	RESEARCH AND DEVELOPMENT	\$1,146,369,265
SUB00001810		\$12,825	\$569,691	RESEARCH AND DEVELOPMENT	\$1,146,369,265
	¢400 347	6202.452	¢500.004	RESEARCH AND DEVELOPMENT	¢1 14C 2C0 2C5
4440022272504	\$108,247	\$393,453	\$569,691		\$1,146,369,265
1110032273501		\$2,412	\$129,732	RESEARCH AND DEVELOPMENT	\$1,146,369,265
054***		400 40=	A100 755	DECEMBELL AND DELIES OF THE	ća 440 000 0==
851K642	642.474	\$38,197	\$129,732	RESEARCH AND DEVELOPMENT	\$1,146,369,265
	\$43,171	\$89,123	\$129,732	RESEARCH AND DEVELOPMENT	\$1,146,369,265
		\$41,549 \$526,948	\$41,549 \$526,948	RESEARCH AND DEVELOPMENT N/A	\$1,146,369,265 \$0
		\$22,044	\$26,177	N/A	\$0
		\$4,133 \$22,054	\$26,177 \$22,054	RESEARCH AND DEVELOPMENT RESEARCH AND DEVELOPMENT	\$1,146,369,265 \$1,146,369,265
		\$3,333,579	\$3,333,579	N/A	\$0
		. , ,	. , , ,		7-

COOPERATIVE EXTENSION SERVICE  COOPERATIVE EXTENSION SERVICE  COOPERATIVE EXTENSION SERVICE  COOPERATIVE EXTENSION SERVICE  10.500  BUNNERSITY OF ARKANSAS  COOPERATIVE EXTENSION SERVICE  10.500  UNIVERSITY OF ARKANSAS  COOPERATIVE EXTENSION SERVICE  10.500  UNIVERSITY OF ARKANSAS  COOPERATIVE EXTENSION SERVICE  10.500  UNIVERSITY OF ARKSOUR  UNIVERSITY OF MISSOURI  UNIVERSITY OF MISSOURI			Additional	
Rederal Auvanding Agency/Program Title		Federal	Award	Name of Funder
COOPERATIVE EXTENSION SERVICE  10.500  EXAMSAS STATE UNIVERSITY  COOPERATIVE EXTENSION SERVICE  10.500  COOPERATIVE EXTENSION SERVICE		CFDA	Identification	Pass-Through
COOPERATIVE EXTENSION SERVICE   10.500	Federal Awarding Agency/Program Title	Number	(Optional)	Entity
COOPERATIVE EXTENSION SERVICE   10.500   AUBURN UNIVERSITY	COOPERATIVE EXTENSION SERVICE	10.500		AUBURN UNIVERSITY
COOPERATIVE EXTENSION SERVICE   10.500	COOPERATIVE EXTENSION SERVICE	10.500		
COOPERATIVE EXTENSION SERVICE 10.500 MARIAS STATE UNIVERSITY COOPERATIVE EXTENSION SERVICE 10.500 PUDDUE UNIVERSITY OF ARRANAS COOPERATIVE EXTENSION SERVICE 10.500 UNIVERSITY OF MISSOURI UNIVERSITY	COOPERATIVE EXTENSION SERVICE	10.500		AUBURN UNIVERSITY
COOPERATIVE EXTENSION SERVICE   10.500	COOPERATIVE EXTENSION SERVICE	10.500		COLORADO STATE UNIVERSITY
COOPERATIVE EXTENSION SERVICE 10.500 PURDUE UNIVERSITY OF ARKANSAS COOPERATIVE EXTENSION SERVICE 10.500 UNIVERSITY OF ARKANSAS COOPERATIVE EXTENSION SERVICE 10.500 UNIVERSITY OF ARKANSAS COOPERATIVE EXTENSION SERVICE 10.500 UNIVERSITY OF ARKANSAS UNIVERSITY OF ARKANSAS UNIVERSITY OF ARKANSAS UNIVERSITY OF MISSOURI VIRGINIA POLYCENIC INSTITUTE OF MISSOURI VIRGINIA POLYCENIC VIRGINIA POLYCENIC VIRGINIA POLYCENIC VIRGINIA POLYCENIC VIRGINIA POLYCENIC VIR	COOPERATIVE EXTENSION SERVICE	10.500		KANSAS STATE UNIVERSITY
COOPERATIVE EXTENSION SERVICE   10.500	COOPERATIVE EXTENSION SERVICE	10.500		KANSAS STATE UNIVERSITY
COOPERATIVE EXTENSION SERVICE 10.500 UNIVERSITY OF ARKSOURS COOPERATIVE EXTENSION SERVICE 10.500 UNIVERSITY OF ARKSOURS WARRING SERVICE 10.500 AND STATE UNIVERSITY OF ARKSOURS WARRING SERVICE 10.500 AND STATE UNIVERSITY OF ARKSOURS WARRING WARRING SERVICE 10.500 AND STATE UNIVERSITY OF ARKSOURS WARRING WARRING SERVICE SERVICE SERVICE OF ARKSOURS WARRING WARRING SERVICE SERVICE SERVICE OF ARKSOURS WARRING WARRING SERVICE S	COOPERATIVE EXTENSION SERVICE	10.500		PURDUE UNIVERSITY
COOPERATIVE EXTENSION SERVICE 10.500 UNIVERSITY OF MISSOURI  COOPERATIVE EXTENSION SERVICE 10.500 UNIVERSITY OF MISSOURI  COOPERATIVE EXTENSION SERVICE 10.500 UNIVERSITY OF MISSOURI  COOPERATIVE EXTENSION SERVICE 10.500 AND STATE UNIVERSITY  COOPERATIVE EXTENSION SERVICE 10.500 AND STATE UNIVERSITY  COOPERATIVE EXTENSION SERVICE 10.500 AND STATE UNIVERSITY  EXPORABLE RESOURCES EXTENSION ACT AND INATIONAL POCUS FUND  PROJECTS 10.515  EXPERIENCE SEXTENSION ACT AND INATIONAL POCUS FUND  PROJECTS 10.515  EXPERIENCE SEXTENSION ACT AND NATIONAL POCUS FUND  PROJECTS 10.515  EXPERIENCE SEXTENSION ACT AND NATIONAL POCUS FUND  PROJECTS 10.515  EXPERIENCE SEXTENSION ACT AND NATIONAL POCUS FUND  PROJECTS 10.515  EXPERIENCE SEXTENSION ACT AND NATIONAL POCUS FUND  PROJECTS 10.515  EXPERIENCE SEXTENSION ACT AND NATIONAL POCUS FUND  PROJECTS 10.515  EXPERIENCE SEXTENSION ACT AND NATIONAL POCUS FUND  PROJECTS 10.515  EXPERIENCE SEXTENSION ACT AND NATIONAL POCUS FUND  PROJECTS 10.515  EXPERIENCE SEXTENSION ACT AND NATIONAL POCUS FUND  PROJECTS 10.515  EXPERIENCE SEXTENSION ACT AND NATIONAL POCUS FUND  PROJECTS 10.515  EXPERIENCE SEXTENSION ACT AND NATIONAL POCUS FUND  PROJECTS 10.515  EXPERIENCE SEXTENSION ACT AND NATIONAL POCUS FUND  PROJECTS 10.515  EXPERIENCE SEXTENSION ACT AND NATIONAL POCUS FUND  EXPERIENCE SEXTENSION ACT A	COOPERATIVE EXTENSION SERVICE	10.500		UNIVERSITY OF ARKANSAS
COOPERATIVE EXTENSION SERVICE   10.500	COOPERATIVE EXTENSION SERVICE	10.500		UNIVERSITY OF ARKANSAS
COOPERATIVE EXTENSION SERVICE  COOPERATIVE EXTENSION SERVICE  COOPERATIVE EXTENSION SERVICE  10.500  COOPERATIVE EXTENSION SERVICE  10.500  SMITH-LEVER FUNDING (VARIOUS PROGRAMS)  10.511  EVERANDE FOOD AND NUTRITION DELICATION PROGRAM  RENEWABLE RESOUNCES EXTENSION ACT AND NATIONAL FOCUS FUND  RENEWABLE RESOUNCES EXTENSION ACT AND NATIONAL FUND  RESOURCE FUND ACT AND NATIONAL FUND  RESOURCE FUND ACT AND NATIONAL FUND  RENEWABLE RESOUNCES EXTENSION ACT AND NATIONAL FUND  RENEWABLE RESOUNCES EXTENSION ACT AND NATIONAL FUND  RENEWABLE RESOUNCES FUND  RENEWABLE RESOUNCES FUND  RENEWABLE RESOUNCES FUND  R	COOPERATIVE EXTENSION SERVICE			UNIVERSITY OF MISSOURI
COOPERATIVE EXTENSION SERVICE  10.500  AND STATE UNIVERSITY  COOPERATVE EXTENSION SERVICE  10.500  AND STATE UNIVERSITY  COOPERATVE EXTENSION SERVICE  10.500  AND STATE UNIVERSITY  COOPERATVE EXTENSION SERVICE  10.511  EXPANDED FOOD AND NUTRITION EDUCATION PROGRAM  10.514  RENEWABLE RESOURCES EXTENSION ACT AND NATIONAL FOCUS FUND  PROJECTS  RENEWABLE RESOURCES EXTENSION ACT AND NATIONAL FOCUS FUND  PROJECTS  RENEWABLE RESOURCES EXTENSION ACT AND NATIONAL FOCUS FUND  PROJECTS  CACEP TRAINING GRANTS  10.536  SUPPLEMENTAL NUTRITION ASSISTANCE PROGRAM  10.551  COVID-19-SUPPLEMENTAL NUTRITION ASSISTANCE PROGRAM  10.551  COVID-19-SUPPLEMENTAL NUTRITION ASSISTANCE PROGRAM  10.555  COVID-19-SUPPLEMENTAL NUTRITION ASSISTANCE PROGRAM  10.555  COVID-19-SUPPLEMENTAL NUTRITION ASSISTANCE PROGRAM  10.556  NATIONAL SCHOOL LUNCH PROGRAM  10.556  SPECIAL MILK PROGRAM FOR CHILDREN  10.557  COVID-19-SUPPLEMENTAL NUTRITION PROGRAM FOR WOMEN,  INFANTS, AND CHILDREN  10.558  SIMMER FOOD SERVICE PROGRAM FOR CHILDREN  10.559  STATE ADMINISTRATIVE AND CHILDREN  10.560  STATE ADMINISTRATIVE AND CHILDREN  10.561  COMMODITY SUPPLEMENTAL PROGRAM FOR CHILDREN  10.561  COMMODITY SUPPLEMENTAL PROGRAM FOR CHILDREN  10.565  EMERGENCY FOOD ASSISTANCE PROGRAM (FOOD COMMODITIES)  10.569  EMERGENCY FOOD ASSISTANCE PROGRAM (FOOD COMMODITIES)  10.569  COVID-19-SUPPLEMENTAL PROGRAM FOR CHILDREN  10.579  FARM TO SCHOOL GRANT PROGRAM  10.579  FRANT TO SCHOOL GRANT PROGRAM  10.561  CONTROL OF THE SUPPLEMENTAL PROGRAM  10.579  FRANT TO SCHOOL GRANT PROGRAM	COOPERATIVE EXTENSION SERVICE	10.500		UNIVERSITY OF MISSOURI
COOPERATIVE EXTENSION SERVICE  COOPERATIVE EXTENSION SERVICE  EXPANDED FOOD AND NUTRITION EDUCATION PROCRAM  EXPANDED FOOD AND NUTRITION EDUCATION PROCRAM  RENEWABLE RESOURCES EXTENSION ACT AND NATIONAL FOCUS FUND  PROJECTS  RENEWABLE RESOURCES EXTENSION ACT AND NATIONAL FOCUS FUND  PROJECTS  RENEWABLE RESOURCES EXTENSION ACT AND NATIONAL FOCUS FUND  PROJECTS  CACEP TRAINING GRANTS  10.536  SUPPLEMENTAL NUTRITION ASSISTANCE PROGRAM  10.551  COVID-19-SUPPLEMENTAL NUTRITION ASSISTANCE PROGRAM  10.555  COVID-19-SUPPLEMENTAL NUTRITION ASSISTANCE PROGRAM  10.555  COVID-19-SUPPLEMENTAL NUTRITION ASSISTANCE PROGRAM  10.555  COVID-19-SUPPLEMENTAL NUTRITION ASSISTANCE PROGRAM  10.556  NATIONAL SCHOOL LUNCH PROGRAM  10.556  VICE SERVICE MILK PROGRAM FOR CHILDREN  10.557  CHILD AND ADJUL CARE FOOD BROGRAM  10.558  SUMMER FOOD SERVICE PROGRAM FOR CHILDREN  10.558  SUMMER FOOD SERVICE PROGRAM FOR CHILDREN  10.560  STATE ADMINISTRATIVE EMPENSES FOR CHILD NUTRITION  10.561  COMMODITY SUPPLEMENTAL NUTRITION PROGRAM FOR WOMEN,  NUTRITION ASSISTANCE PROGRAM (GRANT F OR THE SUPPLEMENTAL NUTRITION ASSISTANCE PROGRAM HOOD COMMODITIES)  EMERGENCY FOOD ASSISTANCE PROGRAM (FOOD COMMODITIES)  EMERGENCY FOOD ASSISTANCE PROGRAM (FOOD COMMODITIES)  EMERGENCY FOOD ASSISTANCE PROGRAM (FOOD COMMODITIES)  10.569  EMERGENCY FOOD ASSISTANCE PROGRAM (FOOD COMMODITIES)  10.569  EMERGENCY FOOD ASSISTANCE PROGRAM (FOOD COMMODITIES)  10.579  FRANT TO SCHOOL GRANT PROGRAM  10.579  FRANT TO SCHOOL GRANT PROGRAM  10.579  FRANT TO SCHOOL GRANT PROGRAM  10.579  FRANT TO SCHOOL GRANT SCHOOL FOR THOSE SUMPLEMENTAL NOT THE SUPPLEMENTAL FOOD FOOD SCHOOL FOR THE SUPPLEMENTAL FOOD FOOD SCHOOL FO				VIRGINIA POLYTECHNIC INSTITUTE
COOPERATIVE EXTENSION SERVICE  COOPERATIVE EXTENSION SERVICE  EXPANDED FOOD AND NUTRITION EDUCATION PROCRAM  EXPANDED FOOD AND NUTRITION EDUCATION PROCRAM  RENEWABLE RESOURCES EXTENSION ACT AND NATIONAL FOCUS FUND  PROJECTS  RENEWABLE RESOURCES EXTENSION ACT AND NATIONAL FOCUS FUND  PROJECTS  RENEWABLE RESOURCES EXTENSION ACT AND NATIONAL FOCUS FUND  PROJECTS  CACEP TRAINING GRANTS  10.536  SUPPLEMENTAL NUTRITION ASSISTANCE PROGRAM  10.551  COVID-19-SUPPLEMENTAL NUTRITION ASSISTANCE PROGRAM  10.555  COVID-19-SUPPLEMENTAL NUTRITION ASSISTANCE PROGRAM  10.555  COVID-19-SUPPLEMENTAL NUTRITION ASSISTANCE PROGRAM  10.555  COVID-19-SUPPLEMENTAL NUTRITION ASSISTANCE PROGRAM  10.556  NATIONAL SCHOOL LUNCH PROGRAM  10.556  VICE SERVICE MILK PROGRAM FOR CHILDREN  10.557  CHILD AND ADJUL CARE FOOD BROGRAM  10.558  SUMMER FOOD SERVICE PROGRAM FOR CHILDREN  10.558  SUMMER FOOD SERVICE PROGRAM FOR CHILDREN  10.560  STATE ADMINISTRATIVE EMPENSES FOR CHILD NUTRITION  10.561  COMMODITY SUPPLEMENTAL NUTRITION PROGRAM FOR WOMEN,  NUTRITION ASSISTANCE PROGRAM (GRANT F OR THE SUPPLEMENTAL NUTRITION ASSISTANCE PROGRAM HOOD COMMODITIES)  EMERGENCY FOOD ASSISTANCE PROGRAM (FOOD COMMODITIES)  EMERGENCY FOOD ASSISTANCE PROGRAM (FOOD COMMODITIES)  EMERGENCY FOOD ASSISTANCE PROGRAM (FOOD COMMODITIES)  10.569  EMERGENCY FOOD ASSISTANCE PROGRAM (FOOD COMMODITIES)  10.569  EMERGENCY FOOD ASSISTANCE PROGRAM (FOOD COMMODITIES)  10.579  FRANT TO SCHOOL GRANT PROGRAM  10.579  FRANT TO SCHOOL GRANT PROGRAM  10.579  FRANT TO SCHOOL GRANT PROGRAM  10.579  FRANT TO SCHOOL GRANT SCHOOL FOR THOSE SUMPLEMENTAL NOT THE SUPPLEMENTAL FOOD FOOD SCHOOL FOR THE SUPPLEMENTAL FOOD FOOD SCHOOL FO	COOPERATIVE EXTENSION SERVICE	10.500		
SMITH-LEVER FUNDING VARIOUS PROGRAMS				
EMPANDED FOOD AND NUTRITION EDUCATION PROGRAM   10.515				
RENEWABLE RESOURCES EXTENSION ACT AND NATIONAL FOCUS FUND PROJECTS RENEWABLE RESOURCES EXTENSION ACT AND NATIONAL FOCUS FUND PROJECTS RENEWABLE RESOURCES EXTENSION ACT AND NATIONAL FOCUS FUND PROJECTS RENEWABLE RESOURCES EXTENSION ACT AND NATIONAL FOCUS FUND PROJECTS SUPPLEMENTAL NUTRITION ASSISTANCE PROGRAM 10.536 SUPPLEMENTAL NUTRITION ASSISTANCE PROGRAM 10.551 COVID-19 SUPPLEMENTAL NUTRITION ASSISTANCE PROGRAM 10.555 COVID-19 SUPPLEMENTAL NUTRITION ASSISTANCE PROGRAM 10.555 COVID-19 SUPPLEMENTAL NUTRITION PROGRAM 10.555 COVID-19 SUPPLEMENTAL NUTRITION PROGRAM 10.556 WIG SPECIAL SUPPLEMENTAL NUTRITION PROGRAM 10.557 CHILD AND ADULT CARE FOOD PROGRAM 10.558 SUMMER FOOD SERVICE PROGRAM FOR WOMEN, INFANTS, AND CHILDREN 10.559 STATE ADMINISTRATIVE AMACHING GRANTS FOR THE SUPPLEMENTAL NUTRITION ASSISTANCE PROGRAM 10.560 STATE ADMINISTRATIVE AMACHING GRANTS FOR THE SUPPLEMENTAL NUTRITION ASSISTANCE PROGRAM FOR COMMODITIES) 10.560 STATE ADMINISTRATIVE AMACHING GRANTS FOR THE SUPPLEMENTAL NUTRITION ASSISTANCE PROGRAM FOOD COMMODITIES) 10.569 EMERGENCY FOOD ASSISTANCE PROGRAM (FOOD COMMODITIES) 10.569 EMERGENCY FOOD ASSISTANCE PROGRAM (FOOD COMMODITIES) 10.569 COVID-19 EMERGENCY FOOD ASSISTANCE PROGRAM (FOOD COMMODITIES) 10.569 COVID-19 EMERGENCY FOOD ASSISTANCE PROGRAM (FOOD COMMODITIES) 10.576 WIG GRANTS TO STATES (WISS) WIG CRAMMER'S MARKET NUTRITION PROGRAM (FOND) 10.576 SENIOR FARMER'S MARKET NUTRITION PROGRAM (FOND) 10.576 WIG CRAMMER'S MARKET NUTRITION PROGRAM (FOND) 10.576 WIG CRAMMER'S MARKET NUTRITION PROGRAM (FOND) 10.576 WIG CRAMMER'S MARKET NUTRITION PROGRAM (FOND) 10.579 FRESH FRUIT AND VIGETABLE PROGRAM (FOOD COMMODITIES) 10.579 FRESH FRUIT AND VIGETABLE PROGRAM (FOND COMMODITIES) 10.579 FRESH FRUIT AND VIGETABLE PROGRAM (FOND COMMODITIES) 10.579 FRESH FRUIT AND VIGETABLE PROGRAM (FOND COMMODITIES) 10.579 FRESH FRUIT AND VIGET	•			
REQUECTS RENEWABLE RESOURCES EXTENSION ACT AND NATIONAL FOCUS FUND PROJECTS CACEP TRAINING GRANTS 10.536 CACEP TRAINING GRANTS 10.536 CACEP TRAINING STANTS 10.536 COVID-19-SUPPLEMENTAL NUTRITION ASSISTANCE PROGRAM 10.551 COVID-19-SUPPLEMENTAL NUTRITION ASSISTANCE PROGRAM 10.553 NATIONAL SCHOOL LUNCH PROGRAM 10.555 COVID-19-SUPPLEMENTAL NUTRITION ASSISTANCE PROGRAM 10.555 COVID-19-AND COVID-19-AND COVID-19-COVID-19		10.514		
RENEWABLE RESOURCES EXTENSION ACT AND NATIONAL FOCUS FUND PROJECTS  CACEP TRAINING GRANTS  10.536  SUPPLEMENTAL NUTRITION ASSISTANCE PROGRAM  10.551  COVID-19-SUPPLEMENTAL NUTRITION ASSISTANCE PROGRAM  10.551  COVID-19-SUPPLEMENTAL NUTRITION ASSISTANCE PROGRAM  10.552  COVID-19-SUPPLEMENTAL NUTRITION ASSISTANCE PROGRAM  10.553  COVID-19-SUPPLEMENTAL NUTRITION ASSISTANCE PROGRAM  10.555  COVID-19-SUPPLEMENTAL NUTRITION ASSISTANCE PROGRAM  10.556  COVID-19-NATIONAL SCHOOL LUNCH PROGRAM  10.556  COVID-19-NATIONAL SCHOOL LUNCH PROGRAM  10.556  COVID-19-NATIONAL SCHOOL LUNCH PROGRAM  10.556  WIC SPECIAL MILK PROGRAM FOR CHILDREN  WIC SPECIAL MILK PROGRAM FOR CHILDREN  10.556  SUMMER FOOD SERVICE PROGRAM FOR CHILDREN  10.558  SUMMER FOOD SERVICE PROGRAM FOR CHILDREN  10.559  STATE ADMINISTRATIVE WERDESS FOR CHILD NUTRITION  10.560  STATE ADMINISTRATIVE WATCHING GRANTS FOR THE SUPPLEMENTAL  NUTRITION ASSISTANCE PROGRAM  10.556  EMERGENCY FOOD ASSISTANCE PROGRAM (FOOD COMMODITIES)  10.569  EMERGENCY FOOD ASSISTANCE PROGRAM (FOOD COMMODITIES)  10.569  EMERGENCY FOOD ASSISTANCE PROGRAM (FOOD COMMODITIES)  10.569  COVID-19-EMERGENCY FOOD ASSISTANCE PROGRAM (FOOD COMMODITIES)  WIC FARMERS' MARKET NUTRITION PROGRAM (FOND  COMMODITIES)  WIC FARMERS MARKET NUTRITION PROGRAM (FOND  COMMODITIES)  WIC FARMERS MARKET NUTRITION PROGRAM (FOND  COMMODITIES)  WIC FARMERS MARKET NUTRITION PROGRAM (FOND  COMMODITIES)  WIC GRANTS TO STATES (MSS)  SENIOR FARMERS MARKET NUTRITION PROGRAM (FOND  COMMODITIES)  WIC GRANTS TO STATES (MSS)  SENIOR FARMERS MARKET NUTRITION PROGRAM (FOND  COMMODITIES)  WIC GRANTS TO STATES (MSS)  SENIOR FARMERS MARKET NUTRITION PROGRAM (FOND  COMMODITIES)  WIC GRANTS TO STATES (MSS)  SENIOR FARMERS MARKET NUTRITION PROGRAM (FOND  COMMODITIES)  WIC GRANTS TO STATES (MSS)  SENIOR FARMERS MARKET NUTRITION PROGRAM (FOND  COMMODITIES)  WIC FARMERS MARKET NUTRITION PROGRAM (FOND  COMMODITIES)  WIC FARMERS MARKET NUTRITION PROGRAM (FOND  COMMODITIES)  WIC FARMERS MARKET NUTRITION PROGRAM (FOND  COMMODITIES (MSS)  WICH		10.515		
PROJECTS		10.515		
CACPT PRAINING GRANTS   10.536   SUPPLEMENTAL NUTRITION ASSISTANCE PROGRAM   10.551   COVID-19 SUPPLEMENTAL NUTRITION ASSISTANCE PROGRAM   10.551   COVID-19 SCHOOL BREAKFAST PROGRAM   10.555   COVID-19 SCHOOL BREAKFAST PROGRAM   10.555   COVID-19 SECIAL MURP PROGRAM   10.555   COVID-19 SECIAL MURP PROGRAM   10.556   COVID-19 NATIONAL SCHOOL LUNCH PROGRAM   10.556   COVID-19 NATIONAL SCHOOL LUNCH PROGRAM   10.556   COVID-19 SECIAL MURP PROGRAM FOR GRIDERN   10.556   COVID-19 SECIAL MURP PROGRAM FOR GRIDERN   10.556   COVID-19 SECIAL MURP PROGRAM FOR CHILDREN   10.557   CHILD AND ADULT CARE FOOD PROGRAM FOR WOMEN, INFAITS, AND CHILDREN   10.558   SUMMER FOOD SERVICE PROGRAM FOR CHILDREN   10.558   SUMMER FOOD SERVICE PROGRAM FOR CHILDREN   10.550   STATE ADMINISTRATIVE MATCHING GRANTS FOR THE SUPPLEMENTAL   NUTRITION ASSISTANCE PROGRAM (FOOD COMMODITIES)   10.560   COVID-19 SERVICE PROGRAM FOR COVID-19 SERVICE PROGRAM FOOD COMMODITIES)   10.569   STEP UP SAVANINAH   10.561   COVID-19 SERVICE PROGRAM (FOOD COMMODITIES)   10.569   STEP UP SAVANINAH   10.560   COVID-19 SERVICE PROGRAM (FOOD COMMODITIES)   10.569   COVID-19 SERVICE PROGRAM (FOOD COMMODITIES)   10.575   COVID-19 SERVICE PROGRAM (FOOD COMMODITIES)   10.576   COVID-19 SERVICE PROGRAM (FOOD COMMODITIES)   10.578   COVID-19 SERVICE PROGRAM (FOOD COMMODITIES)   10.579   COVID-19 SERVICE PROGRAM (FOOD COMMOD		10 515		
SUPPLEMENTAL NUTRITION ASSISTANCE PROGRAM   10.551				
COVID-19-SUPPLEMENTAL NUTRITION ASSISTANCE PROGRAM   10.551				
SCHOOL BREAKFAST PROGRAM   10.553				
NATIONAL SCHOOL LUNCH PROGRAM  COVID-19-NATIONAL SCHOOL LUNCH PROGRAM  10.555  COVID-19-NATIONAL SCHOOL LUNCH PROGRAM  10.555  COVID-19-NATIONAL SCHOOL LUNCH PROGRAM  MIC SPECIAL SUPPLEMENTAL NUTRITION PROGRAM FOR WOMEN, INFANTS, AND CHILDREN  LINEARYS, AND CHILDREN  10.557  CHILD AND ADULT CARE FOOD PROGRAM  10.558  SUMMER FOOD SERVICE PROGRAM FOR CHILDREN  10.559  STATE ADMINISTRATIVE EXPENSES FOR CHILD NUTRITION  10.560  STATE ADMINISTRATIVE MATCHING GRANTS FOR THE SUPPLEMENTAL NUTRITION ASSISTANCE PROGRAM FOR CHILD NUTRITION ASSISTANCE PROGRAM (FOOD ECOMMODITIES)  LONGMODITY SUPPLEMENTAL FOOD PROGRAM  10.565  EMERGENCY FOOD ASSISTANCE PROGRAM (FOOD COMMODITIES)  EMERGENCY FOOD ASSISTANCE PROGRAM (FOOD COMMODITIES)  LONGMODITIES)  WIC FARMERS' MARKET NUTRITION PROGRAM (FOOD COMMODITIES)  WIC FARMERS' MARKET NUTRITION PROGRAM (FOOD COMMODITIES)  WIC FARMERS' MARKET NUTRITION PROGRAM (FOOD COMMODITIES)  ENDING FARMERS' MARKET NUTRITION PROGRAM (FOOD COMMODITIES)  WIC GRANTS TO STATES (WGS)  ULDY PROJECTS TO REDUCE DEPENDENCY AND INCREASE WORK  REQUIREMENTS AND WORK EFFORT UNDER SNAP  EIGHER FRUIT AND VEGETABLE PROGRAM  10.596  EMERGING MARKETS PROGRAM  10.596  EMERGINC MARKETS MARKET NUTRITION PROGRA			COVID-19	
COVID-19-NATIONAL SCHOOL LUNCH PROGRAM SPECIAL MILK PROGRAM FOR CHILDREN SPECIAL MILK PROGRAM FOR CHILDREN 10.556  WICS SPECIAL SUPPLEMENTAL NUTRITION PROGRAM FOR WOMEN, INFANTS, AND CHILDREN 10.557  CHILD AND ADUIT CARE FOOD PROGRAM 10.558  SUMMER FOOD SERVICE PROGRAM FOR CHILDREN 10.559  STATE ADMINISTRATIVE EXPENSES FOR CHILD NUTRITION 10.560  STATE ADMINISTRATIVE EXPENSES FOR CHILD NUTRITION 10.561  COMMODITY SUPPLEMENTAL FOOD PROGRAM 10.561  COMMODITY SUPPLEMENTAL FOOD PROGRAM 10.565  EMERGENCY FOOD ASSISTANCE PROGRAM (ADMINISTRATIVE COSTS) 10.568  EMERGENCY FOOD ASSISTANCE PROGRAM (FOOD COMMODITIES) 10.569  EMERGENCY FOOD ASSISTANCE PROGRAM (FOOD COMMODITIES) 10.569  COVID-19-EMERGENCY FOOD ASSISTANCE PROGRAM (FOOD COMMODITIES) 10.569  COVID-19-EMERGENCY FOOD ASSISTANCE PROGRAM (FOOD COMMODITIES) 10.579  FARM TO SCHOOL GRANT PROGRAM 10.575  SENIOR FARMERS MARKET NUTRITION PROGRAM 10.575  SENIOR FARMERS MARKET NUTRITION PROGRAM 10.576  WIC FARMERS MARKET NUTRITION PROGRAM 10.576  WIC GRANTS TO STATES (WGS) 10.578  FOHIOL NUTRITION DISCRETIONARY GRANTS LIMITED AVAILABILITY 10.579  FRESH FRUIT AND VEGETABLE PROGRAM 10.582  PILOT PROJECTS TO REDUCE DEPENDENCY AND INCREASE WORK REQUIREMENTS AND WORK EFFORT UNDER SNAP 10.596  EMERGING MARKETS PROGRAM 10.612  FORESTRY RESEARCH 10.652  CRADLE OF FORESTRY 10.582  FORESTRY RESEARCH 10.652  CRADLE OF FORESTRY 10.582  AND COMMUNITIES, INC.  U.S. ENDOWMENT FOR FORES  FORESTRY RESEARCH 10.652  AND COMMUNITIES, INC.  U.S. ENDOWMENT FOR FORES  FORESTRY RESEARCH 10.652  AND COMMUNITIES, INC.  U.S. ENDOWMENT FOR FORES  FORESTRY RESEARCH 10.652  AND COMMUNITIES, INC.  U.S. ENDOWMENT FOR FORES  FORESTRY RESEARCH 10.652  AND COMMUNITIES, INC.  U.S. ENDOWMENT FOR FORES  FORESTRY RESEARCH 10.652  AND COMMUNITIES, INC.  U.S. ENDOWMENT FOR FORES  FORESTRY RESEARCH 10.664  LONGLEAF ALLIANCE  COOPERATIVE FORESTRY ASSISTANCE 10.664  LONGLEAF ALLIANCE				
SPECIAL MILK PROGRAM FOR CHILDREN WIC SPECIAL SUPPLEMENTAL NUTRITION PROGRAM FOR WOMEN, INFANTS, AND CHILDREN 10.557 CHILD AND ADULT CARE FOOD PROGRAM 10.558 SUMMER FOOD SERVICE PROGRAM FOR CHILDREN 10.559 STATE ADMINISTRATIVE EXPENSES FOR CHILD NUTRITION 10.560 STATE ADMINISTRATIVE EXPENSES FOR CHILD NUTRITION 10.561 COMMODITY SUPPLEMENTAL FOOD PROGRAM 10.561 COMMODITY SUPPLEMENTAL FOOD PROGRAM 10.565 EMERGENCY FOOD ASSISTANCE PROGRAM (ADMINISTRATIVE COSTS) EMERGENCY FOOD ASSISTANCE PROGRAM (FOOD COMMODITIES) EMERGENCY FOOD ASSISTANCE FOOGRAM (FOOD COMMODITIES) EMERGENCY FOOD ASSISTANCE FOOD COMMODITIES) EMERGENCY FOOD ASSISTANCE FOOD COMMODITIES (FOOD COMMODITIES) EMERGENCY FOOD COMMODITIES (FOOD COMMODITIES)		10.555		
WIC SPECIAL SUPPLEMENTAL NUTRITION PROGRAM FOR WOMEN, INFANTS, AND CHILDREN  10.559  SUMMER FOOD SERVICE PROGRAM FOR CHILDREN  STATE ADMINISTRATIVE EXPENSES FOR CHILD NUTRITION  TO 560  STATE ADMINISTRATIVE EXPENSES FOR CHILD NUTRITION  TO 565  EMERGENCY FOOD ASSISTANCE PROGRAM  TO 565  EMERGENCY FOOD ASSISTANCE PROGRAM (ADMINISTRATIVE COSTS)  EMERGENCY FOOD ASSISTANCE PROGRAM (FOOD COMMODITES)  TO 569  COVID-19-EMERGENCY FOOD ASSISTANCE PROGRAM (FOOD COMMODITES)  TO 569  COVID-19-EMERGENCY FOOD ASSISTANCE PROGRAM (FOOD COMMODITES)  TO 569  COVID-19-EMERGENCY FOOD ASSISTANCE PROGRAM (FOOD COMMODITES)  TO 569  WIC FARMERS' MARKET NUTRITION PROGRAM (FMNP)  TO 575  FARM TO 5CHOOL GRANT PROGRAM  TO 575  SENIOR FARMERS' MARKET NUTRITION PROGRAM (FMNP)  TO 575  FARM TO 5CHOOL GRANT PROGRAM  TO 576  WIC GRANTS TO STATES (WGS)  TO 578  CHILD NUTRITION DISCRETIONARY GRANTS LIMITED AVAILABILITY  TO 579  FRESH FRUIT AND VEGETABLE PROGRAM  PRESH FRUIT AND VEGETABLE PROGRAM  TO 579  FRESH FRUIT AND VEGETABLE PROGRAM  TO 579  FRESH FRUIT AND VEGETABLE PROGRAM  PROJECTS TO REDUCE DEPENDENCY AND INCREASE WORK  REQUIREMENTS AND WORK EFFORT UNDER SNAP  TO 579  EMERGING MARKETS PROGRAM  TO 579  FRESH FRUIT AND VEGETABLE PROGRAM  TO 579  TO	COVID-19-NATIONAL SCHOOL LUNCH PROGRAM	10.555	COVID-19	
INFANTS, AND CHILDREN CHILD AND ADULT CARE FOOD PROGRAM 10.557 CHILD AND ADULT CARE FOOD PROGRAM 10.559 STATE ADMINISTRATIVE EXPENSES FOR CHILD NUTRITION 10.560 STATE ADMINISTRATIVE EXPENSES FOR CHILD NUTRITION 10.561 COMMODITY SUPPLEMENTAL FOOD PROGRAM 10.565 EMERGENCY FOOD ASSISTANCE PROGRAM 10.565 EMERGENCY FOOD ASSISTANCE PROGRAM (FOOD COMMODITIES) 10.569 EMERGENCY FOOD ASSISTANCE PROGRAM (FOOD COMMODITIES) 10.569 COVID-19-EMERGENCY FOOD ASSISTANCE PROGRAM (FOOD COMMODITIES) 10.572 FARM TO SCHOOL GRANT PROGRAM 10.575 SENIOR FARMERS MARKET NUTRITION PROGRAM 10.575 SENIOR FARMERS MARKET NUTRITION PROGRAM 10.576 WIC GRANTS TO STATES (WGS) 10.578 CHILD NUTRITION DISCRETIONARY GRANTS LIMITED AVAILABILITY 10.579 FRESH FRUIT AND VEGETABLE PROGRAM 10.582 PILOT PROJECTS TO REDUCE DEPENDENCY AND INCREASE WORK REQUIREMENTS AND WORK FEFORT UNDER SNAP 10.596 EMERGING MARKETS PROGRAM 10.603 USDA LOCAL AND REGIONAL FOOD AID PROCUREMENT PROGRAM 10.652 FORESTRY RESEARCH 10.652 AND COMMUNITIES, INC. U.S. ENDOWMENT FOR FORES FORESTRY RESEARCH 10.652 AND COMMUNITIES, INC. U.S. ENDOWMENT FOR FORES FORESTRY RESEARCH 10.652 AND COMMUNITIES, INC. U.S. ENDOWMENT FOR FORES FORESTRY RESEARCH 10.652 AND COMMUNITIES, INC. U.S. ENDOWMENT FOR FORES FORESTRY RESEARCH 10.652 AND COMMUNITIES, INC. U.S. ENDOWMENT FOR FORES FORESTRY RESEARCH 10.652 AND COMMUNITIES, INC. U.S. ENDOWMENT FOR FORES FORESTRY RESEARCH 10.652 AND COMMUNITIES, INC. U.S. ENDOWMENT FOR FORES FORESTRY RESEARCH 10.652 AND COMMUNITIES, INC. U.S. ENDOWMENT FOR FORES FORESTRY RESEARCH 10.652 AND COMMUNITIES, INC. U.S. ENDOWMENT FOR FORES FORESTRY RESEARCH 10.664 LONGLEAF ALLIANCE COOPERATIVE FORESTRY ASSISTANCE 10.664 LONGLEAF ALLIANCE	SPECIAL MILK PROGRAM FOR CHILDREN	10.556		
CHILD AND ADULT CARE FOOD PROGRAM  SUMMER FOOD SERVICE PROGRAM FOR CHILDREN  STATE ADMINISTRATIVE EXPENSES FOR CHILD NUTRITION  STATE ADMINISTRATIVE EXPENSES FOR CHILD NUTRITION  10.560  STATE ADMINISTRATIVE MATCHING GRANTS FOR THE SUPPLEMENTAL  NUTRITION ASSISTANCE PROGRAM  10.561  COMMODITY SUPPLEMENTAL FOOD PROGRAM  EMERGENCY FOOD ASSISTANCE PROGRAM (ADMINISTRATIVE COSTS)  EMERGENCY FOOD ASSISTANCE PROGRAM (FOOD COMMODITIES)  EMERGENCY FOOD ASSISTANCE PROGRAM (FOOD COMMODITIES)  COVID-19-EMERGENCY FOOD ASSISTANCE PROGRAM (FOOD COMMODITIES)  10.569  COVID-19-EMERGENCY FOOD ASSISTANCE PROGRAM (FOOD COMMODITIES)  10.579  FARM TO SCHOOL GRANT PROGRAM  10.575  SENIOR FARMERS MARKET NUTRITION PROGRAM  10.578  CHILD NUTRITION DISCRETIONARY GRANTS LIMITED AVAILABILITY  10.579  FRESH FRUIT AND VEGETABLE PROGRAM  10.579  FRESH FRUIT AND VEGETABLE PROGRAM  10.582  PILOT PROJECTS TO REDUCE DEPENDENCY AND INCREASE WORK  REQUIREMENTS AND WORK EFFORT UNDER SNAP  EMERGING MARKETS PROGRAM  10.652  CRADLE OF FORESTRY  U.S. ENDOWMENT FOR FORES  AND COMMUNITIES, INC.  U.S. ENDOWMENT FOR FORES  AND COMMUNITIES, INC.	WIC SPECIAL SUPPLEMENTAL NUTRITION PROGRAM FOR WOMEN,			
SUMMER FOOD SERVICE PROGRAM FOR CHILDREN 10.559 STATE ADMINISTRATIVE EXPENSES FOR CHILD NUTRITION 10.560 STATE ADMINISTRATIVE EXPENSES FOR CHILD NUTRITION 20.560 STATE ADMINISTRATIVE MATCHING GRANTS FOR THE SUPPLEMENTAL NUTRITION ASSISTANCE PROGRAM 10.561 COMMODITY SUPPLEMENTAL FOOD PROGRAM 10.565  EMERGENCY FOOD ASSISTANCE PROGRAM (ADMINISTRATIVE COSTS) 10.568  EMERGENCY FOOD ASSISTANCE PROGRAM (FOOD COMMODITIES) 10.569 EMERGENCY FOOD ASSISTANCE PROGRAM (FOOD COMMODITIES) 10.569 COVID-19-EMERGENCY FOOD ASSISTANCE PROGRAM (FOOD COMMODITIES) 10.569 COVID-19-EMERGENCY FOOD ASSISTANCE PROGRAM (FOOD COMMODITIES) 10.579 COMMODITIES) WIC FARMERS MARKET NUTRITION PROGRAM (FOOD COMMODITIES) 10.575 SENIOR FARMERS MARKET NUTRITION PROGRAM 10.575 SENIOR FARMERS MARKET NUTRITION PROGRAM 10.576 WIC GRANTS TO STATES (WGS) 10.578 CHILD NUTRITION DISCRETIONARY GRANTS LIMITED AVAILABILITY 10.579 FRESH FRUIT AND VEGETABLE PROGRAM 10.579 FRESH FRUIT AND VEGETABLE PROGRAM 10.582 PILOT PROJECTS TO REDUCE DEPENDENCY AND INCREASE WORK REQUIREMENTS AND WORK EFFORT UNDER SNAP 10.596 EMERGING MARKETS PROGRAM 10.603 USDA LOCAL AND REGIONAL FOOD AID PROCUREMENT PROGRAM 10.612 FORESTRY RESEARCH 10.652  CRADLE OF FORESTRY FORESTRY RESEARCH 10.652  FORESTRY RESEARCH 10.652  AND COMMUNITIES, INC.  U.S. ENDOWMENT FOR FORES  AND COMMUNITIES, INC.  U.S. ENDOWMENT FOR FORES  FORESTRY RESEARCH 10.652  AND COMMUNITIES, INC.  U.S. ENDOWMENT FOR FORES  AND COMMUNITIES, INC.	INFANTS, AND CHILDREN	10.557		
STATE ADMINISTRATIVE EXPENSES FOR CHILD NUTRITION 10.560 STATE ADMINISTRATIVE MATCHING GRANTS FOR THE SUPPLEMENTAL NUTRITION ASSISTANCE PROGRAM 10.561 COMMODITY SUPPLEMENTAL FOOD PROGRAM 10.565 EMERGENCY FOOD ASSISTANCE PROGRAM (ADMINISTRATIVE COSTS) 10.569 EMERGENCY FOOD ASSISTANCE PROGRAM (FOOD COMMODITIES) 10.569 EMERGENCY FOOD ASSISTANCE PROGRAM (FOOD COMMODITIES) 10.569 COVID-19-EMERGENCY FOOD ASSISTANCE PROGRAM (FOOD COMMODITIES) 10.569 COVID-19-EMERGENCY FOOD ASSISTANCE PROGRAM (FOOD COMMODITIES) 10.579 FARM TO SCHOOL GRANT PROGRAM (FOND COMMODITIES) 10.575 SENIOR FARMERS' MARKET NUTRITION PROGRAM (FMNP) 10.572 FARM TO SCHOOL GRANT PROGRAM 10.576 WIC GRANTS TO STATES (WGS) 10.578 CHILD NUTRITION DISCRETIONARY GRANTS LIMITED AVAILABILITY 10.579 FRESH FRUIT AND VEGETABLE PROGRAM 10.582 PILOT PROJECTS TO REDUCE DEPENDENCY AND INCREASE WORK REQUIREMENTS AND WORK EFFORT UNDER SNAP 10.696 EMERGING MARKETS PROGRAM 10.612 FORESTRY RESEARCH 10.652 AND COMMUNITIES, INC. U.S. ENDOWMENT FOR FORES FORESTRY RESEARCH 10.652 CODPERATIVE FORESTRY ASSISTANCE 10.664 COOPERATIVE FORESTRY ASSISTANCE 10.664 COOPERATIVE FORESTRY ASSISTANCE 10.664 COOPERATIVE FORESTRY ASSISTANCE 10.664	CHILD AND ADULT CARE FOOD PROGRAM	10.558		
STATE ADMINISTRATIVE MATCHING GRANTS FOR THE SUPPLEMENTAL NUTRITION ASSISTANCE PROGRAM  10.565  EMERGENCY FOOD ASSISTANCE PROGRAM (ADMINISTRATIVE COSTS)  EMERGENCY FOOD ASSISTANCE PROGRAM (FOOD COMMODITIES)  COVID-19-EMERGENCY FOOD ASSISTANCE PROGRAM (FOOD  COMMODITIES)  UI 0.569  COVID-19-EMERGENCY FOOD ASSISTANCE PROGRAM (FOOD  COMMODITIES)  UI 0.576  WIC FARMERS MARKET NUTRITION PROGRAM (FMNP)  FARM TO SCHOOL GRANT PROGRAM  10.575  SENIOR FARMERS MARKET NUTRITION PROGRAM  10.576  WIC GRANTS TO STATES (WGS)  10.578  CHILD NUTRITION DISCRETIONARY GRANTS LIMITED AVAILABILITY  FRESH FRUIT AND VEGETABLE PROGRAM  10.579  FRESH FRUIT AND VEGETABLE PROGRAM  10.582  PILOT PROJECTS TO REDUCE DEPENDENCY AND INCREASE WORK  REQUIREMENTS AND WORK EFFORT UNDER SNAP  EMERGING MARKETS PROGRAM  10.603  USDA LOCAL AND REGIONAL FOOD AID PROCUREMENT PROGRAM  10.652  CRADLE OF FORESTRY  FORESTRY RESEARCH  10.652  CRADLE OF FORESTRY  U.S. ENDOWMENT FOR FORES  AND COMMUNITIES, INC.  FORESTRY RESEARCH  10.652  AND COMMUNITIES, INC.  U.S. ENDOWMENT FOR FORES  AND COMMUNITIES, INC.  FORESTRY RESEARCH  10.652  COOPERATIVE FORESTRY ASSISTANCE  10.664  COOPERATIVE FORESTRY ASSISTANCE  10.664  COOPERATIVE FORESTRY ASSISTANCE  10.664  LONGLEAF ALLIANCE  COOPERATIVE FORESTRY ASSISTANCE  10.664	SUMMER FOOD SERVICE PROGRAM FOR CHILDREN	10.559		
NUTRITION ASSISTANCE PROGRAM  COMMODITY SUPPLEMENTAL FOOD PROGRAM  EMERGENCY FOOD ASSISTANCE PROGRAM (ADMINISTRATIVE COSTS)  EMERGENCY FOOD ASSISTANCE PROGRAM (FOOD COMMODITIES)  COVID-19-EMERGENCY FOOD ASSISTANCE PROGRAM (FOOD COMMODITIES)  COVID-19-EMERGENCY FOOD ASSISTANCE PROGRAM (FOOD COMMODITIES)  10.569  COVID-19-EMERGENCY FOOD ASSISTANCE PROGRAM (FOOD COMMODITIES)  COMMODITIES)  10.569  COVID-19  WICF RAPMERS' MARKET NUTRITION PROGRAM (FMNP)  10.572  FARM TO SCHOOL GRANT PROGRAM  10.576  WIC GRANTS TO STATES (WGS)  10.578  CHILD NUTRITION DISCRETIONARY GRANTS LIMITED AVAILABILITY  10.579  FRESH FRUIT AND VEGETABLE PROGRAM  10.582  PILOT PROJECTS TO REDUCE DEPENDENCY AND INCREASE WORK  REQUIREMENTS AND WORK EFFORT UNDER SNAP  10.603  USDA LOCAL AND REGIONAL FOOD AID PROCUREMENT PROGRAM  10.612  FORESTRY RESEARCH  10.652  FORESTRY RESEARCH  10.652  FORESTRY RESEARCH  10.652  AND COMMUNITIES, INC.  U.S. ENDOWMENT FOR FORES  FORESTRY RESEARCH  10.652  AND COMMUNITIES, INC.  U.S. ENDOWMENT FOR FORES  FORESTRY RESEARCH  10.652  FORESTRY RESEARCH  10.652  AND COMMUNITIES, INC.  U.S. ENDOWMENT FOR FORES  FORESTRY RESEARCH  10.652  FORESTRY RESEARCH  10.652  AND COMMUNITIES, INC.  U.S. ENDOWMENT FOR FORES  FORESTRY RESEARCH  10.652  AND COMMUNITIES, INC.  U.S. ENDOWMENT FOR FORES  AND COMMUNITIES, INC.  COOPERATIVE FORESTRY ASSISTANCE  10.664  COOPERATIVE FORESTRY ASSISTANCE  10.664  COOPERATIVE FORESTRY ASSISTANCE  10.664  COOPERATIVE FORESTRY ASSISTANCE	STATE ADMINISTRATIVE EXPENSES FOR CHILD NUTRITION	10.560		
COMMODITY SUPPLEMENTAL FOOD PROGRAM  EMERGENCY FOOD ASSISTANCE PROGRAM (ADMINISTRATIVE COSTS)  EMERGENCY FOOD ASSISTANCE PROGRAM (FOOD COMMODITIES)  EMERGENCY FOOD ASSISTANCE PROGRAM (FOOD COMMODITIES)  EMERGENCY FOOD ASSISTANCE PROGRAM (FOOD COMMODITIES)  COVID-19-EMERGENCY FOOD ASSISTANCE PROGRAM (FOOD  COMMODITIES)  UI. 559  COVID-19-EMERGENCY FOOD ASSISTANCE PROGRAM (FOND  COMMODITIES)  EMERGENCY FOOD ASSISTANCE PROGRAM (FOND  COMMODITIES)  UI. 572  FARM TO SCHOOL GRANT PROGRAM  II. 575  SENIOR FARMERS MARKET NUTRITION PROGRAM  III. 576  WIC GRANTS TO STATES (WGS)  CHILD NUTRITION DISCRETIONARY GRANTS LIMITED AVAILABILITY  III. 579  FRESH FRUIT AND VEGETABLE PROGRAM  III. 582  PILOT PROJECTS TO REDUCE DEPENDENCY AND INCREASE WORK  REQUIREMENTS AND WORK EFFORT UNDER SNAP  EMERGING MARKETS PROGRAM  III. 596	STATE ADMINISTRATIVE MATCHING GRANTS FOR THE SUPPLEMENTAL			
EMERGENCY FOOD ASSISTANCE PROGRAM (ADMINISTRATIVE COSTS)  EMERGENCY FOOD ASSISTANCE PROGRAM (FOOD COMMODITIES)  EMERGENCY FOOD ASSISTANCE PROGRAM (FOOD COMMODITIES)  10.569  COVID-19-EMERGENCY FOOD ASSISTANCE PROGRAM (FOOD COMMODITIES)  COMMODITIES)  WICE FARMERS' MARKET NUTRITION PROGRAM (FOOD COMMODITIES)  EARN TO SCHOOL GRANT PROGRAM  10.575  SENIOR FARMERS MARKET NUTRITION PROGRAM  10.576  WICE GRANTS TO STATES (WGS)  LILION DUTRITION DISCRETIONARY GRANTS LIMITED AVAILABILITY  PRESH FRUIT AND VEGETABLE PROGRAM  10.582  PILOT PROJECTS TO REDUCE DEPENDENCY AND INCREASE WORK  REQUIREMENTS AND WORK EFFORT UNDER SNAP  EMERGING MARKETS PROGRAM  10.603  USDA LOCAL AND REGIONAL FOOD AID PROCUREMENT PROGRAM  10.612  FORESTRY RESEARCH  10.652  CRADLE OF FORESTRY  FORESTRY RESEARCH  10.652  AND COMMUNITIES, INC.  U.S. ENDOWMENT FOR FORES  FORESTRY RESEARCH  10.652  AND COMMUNITIES, INC.  U.S. ENDOWMENT FOR FORES  FORESTRY RESEARCH  10.652  AND COMMUNITIES, INC.  U.S. ENDOWMENT FOR FORES  FORESTRY RESEARCH  10.652  AND COMMUNITIES, INC.  FORESTRY RESEARCH  10.652  AND COMMUNITIES, INC.  U.S. ENDOWMENT FOR FORES  FORESTRY RESEARCH  10.652  AND COMMUNITIES, INC.  COPERATIVE FORESTRY ASSISTANCE  10.664  COOPERATIVE FORESTRY ASSISTANCE  10.664  COOPERATIVE FORESTRY ASSISTANCE  10.664  COOPERATIVE FORESTRY ASSISTANCE  10.664	NUTRITION ASSISTANCE PROGRAM	10.561		
EMERGENCY FOOD ASSISTANCE PROGRAM (FOOD COMMODITIES) 10.569  EMERGENCY FOOD ASSISTANCE PROGRAM (FOOD COMMODITIES) 10.569  COVID-19-EMERGENCY FOOD ASSISTANCE PROGRAM (FOOD COMMODITIES) 10.569  COMMODITIES) 10.569  WIC FARMERS' MARKET NUTRITION PROGRAM (FMNP) 10.572  FARM TO SCHOOL GRANT PROGRAM 10.575  SENIOR FARMERS MARKET NUTRITION PROGRAM 10.576  WIC GRANTS TO STATES (WGS) 10.578  CHILD NUTRITION DISCRETIONARY GRANTS LIMITED AVAILABILITY 10.579  FRESH FRUIT AND VEGETABLE PROGRAM 10.582  PILOT PROJECTS TO REDUCE DEPENDENCY AND INCREASE WORK  REQUIREMENTS AND WORK EFFORT UNDER SNAP 10.692  EMERGING MARKETS PROGRAM 10.603  USDA LOCAL AND REGIONAL FOOD AID PROCUREMENT PROGRAM 10.612  FORESTRY RESEARCH 10.652  FORESTRY RESEARCH 10.652  CRADLE OF FORESTRY  U.S. ENDOWMENT FOR FORES  FORESTRY RESEARCH 10.652  AND COMMUNITIES, INC.  U.S. ENDOWMENT FOR FORES  FORESTRY RESEARCH 10.652  FORESTRY RESEARCH 10.654  COOPERATIVE FORESTRY ASSISTANCE 10.664  COOPERATIVE FORESTRY ASSISTANCE 10.664  COOPERATIVE FORESTRY ASSISTANCE 10.664	COMMODITY SUPPLEMENTAL FOOD PROGRAM	10.565		
EMERGENCY FOOD ASSISTANCE PROGRAM (FOOD COMMODITIES)  COVID-19-EMERGENCY FOOD ASSISTANCE PROGRAM (FOOD COMMODITIES)  VIC PARMERS' MARKET NUTRITION PROGRAM (FMNP)  VIC FARMERS' MARKET NUTRITION PROGRAM  10.575  SENIOR FARMERS MARKET NUTRITION PROGRAM  VIC GRANTS TO STATES (WGS)  VIC GRANTS TO STATES (WGS)  VIC GRANTS TO STATES (WGS)  VIC GRANTS O STATES (WGS)  VIC GRANTS	EMERGENCY FOOD ASSISTANCE PROGRAM (ADMINISTRATIVE COSTS)	10.568		
EMERGENCY FOOD ASSISTANCE PROGRAM (FOOD COMMODITIES)  COVID-19-EMERGENCY FOOD ASSISTANCE PROGRAM (FOOD COMMODITIES)  VIC PARMERS' MARKET NUTRITION PROGRAM (FMNP)  VIC FARMERS' MARKET NUTRITION PROGRAM  10.575  SENIOR FARMERS MARKET NUTRITION PROGRAM  VIC GRANTS TO STATES (WGS)  VIC GRANTS TO STATES (WGS)  VIC GRANTS TO STATES (WGS)  VIC GRANTS O STATES (WGS)  VIC GRANTS	EMERGENCY FOOD ASSISTANCE PROGRAM (FOOD COMMODITIES)	10.569		STEP UP SAVANNAH
COVID-19-EMERGENCY FOOD ASSISTANCE PROGRAM (FOOD COMMODITIES) 10.569 COVID-19 WIC FARMERS' MARKET NUTRITION PROGRAM (FMNP) 10.575 FARM TO SCHOOL GRANT PROGRAM 10.575 SENIOR FARMERS MARKET NUTRITION PROGRAM 10.576 WIC GRANTS TO STATES (WGS) 10.578 CHILD NUTRITION DISCRETIONARY GRANTS LIMITED AVAILABILITY 10.579 FRESH FRUIT AND VEGETABLE PROGRAM 10.582 PILOT PROJECTS TO REDUCE DEPENDENCY AND INCREASE WORK REQUIREMENTS AND WORK EFFORT UNDER SNAP EMERGING MARKETS PROGRAM 10.603 USDA LOCAL AND REGIONAL FOOD AID PROCUREMENT PROGRAM 10.612 FORESTRY RESEARCH 10.652 CRADLE OF FORESTRY FORESTRY RESEARCH 10.652 CRADLE OF FORESTRY FORESTRY RESEARCH 10.652 AND COMMUNITIES, INC. U.S. ENDOWMENT FOR FORES FORESTRY RESEARCH 10.652 AND COMMUNITIES, INC. U.S. ENDOWMENT FOR FORES FORESTRY RESEARCH 10.652 AND COMMUNITIES, INC. U.S. ENDOWMENT FOR FORES FORESTRY RESEARCH 10.652 AND COMMUNITIES, INC. U.S. ENDOWMENT FOR FORES FORESTRY RESEARCH 10.652 AND COMMUNITIES, INC. U.S. ENDOWMENT FOR FORES FORESTRY RESEARCH 10.652 AND COMMUNITIES, INC. U.S. ENDOWMENT FOR FORES FORESTRY RESEARCH 10.652 COPERATIVE FORESTRY ASSISTANCE 10.664 LONGLEAF ALLIANCE COOPERATIVE FORESTRY ASSISTANCE 10.664 LONGLEAF ALLIANCE		10.569		
COMMODITIES)  ID.569  WIC FARMERS' MARKET NUTRITION PROGRAM (FMNP)  ID.572  FARM TO SCHOOL GRANT PROGRAM  ID.575  SENIOR FARMERS MARKET NUTRITION PROGRAM  WIC GRANTS TO STATES (WGS)  ID.578  CHILD NUTRITION DISCRETIONARY GRANTS LIMITED AVAILABILITY  PRESH FRUIT AND VEGETABLE PROGRAM  ID.582  PILOT PROJECTS TO REDUCE DEPENDENCY AND INCREASE WORK  REQUIREMENTS AND WORK EFFORT UNDER SNAP  EMERGING MARKETS PROGRAM  ID.603  USDA LOCAL AND REGIONAL FOOD AID PROCUREMENT PROGRAM  FORESTRY RESEARCH  FORESTRY RESEARCH  FORESTRY RESEARCH  FORESTRY RESEARCH  ID.652  CRADLE OF FORESTRY  U.S. ENDOWMENT FOR FORES  FORESTRY RESEARCH  ID.652  AND COMMUNITIES, INC.  U.S. ENDOWMENT FOR FORES  FORESTRY RESEARCH  ID.652  AND COMMUNITIES, INC.  FORESTRY RESEARCH  ID.652  COOPERATIVE FORESTRY ASSISTANCE  COOPERATIVE FORESTRY ASSISTANCE  COOPERATIVE FORESTRY ASSISTANCE  COOPERATIVE FORESTRY ASSISTANCE  ID.664  COOPERATIVE FORESTRY ASSISTANCE  COOPERATIVE FORESTRY ASSISTANCE  ID.664  LONGLEAF ALLIANCE	·			
WIC FARMERS' MARKET NUTRITION PROGRAM (FMNP) 10.572  FARM TO SCHOOL GRANT PROGRAM 10.575  SENIOR FARMERS MARKET NUTRITION PROGRAM 10.575  SENIOR FARMERS MARKET NUTRITION PROGRAM 10.576  WIC GRANTS TO STATES (WGS) 10.578  CHILD NUTRITION DISCRETIONARY GRANTS LIMITED AVAILABILITY 10.579  FRESH FRUIT AND VEGETABLE PROGRAM 10.582  PILOT PROJECTS TO REDUCE DEPENDENCY AND INCREASE WORK  REQUIREMENTS AND WORK EFFORT UNDER SNAP 10.596  EMERGING MARKETS PROGRAM 10.6612  FORESTRY RESEARCH 10.652  AND COMMUNITIES, INC.  U.S. ENDOWMENT FOR FORES  FORESTRY RESEARCH 10.652  AND COMMUNITIES, INC.  U.S. ENDOWMENT FOR FORES  FORESTRY RESEARCH 10.652  AND COMMUNITIES, INC.  U.S. ENDOWMENT FOR FORES  FORESTRY RESEARCH 10.652  COOPERATIVE FORESTRY ASSISTANCE 10.664  COOPERATIVE FORESTRY ASSISTANCE 10.664  COOPERATIVE FORESTRY ASSISTANCE 10.664  COOPERATIVE FORESTRY ASSISTANCE 10.664	·	10 569	COVID-19	
FARM TO SCHOOL GRANT PROGRAM  5ENIOR FARMERS MARKET NUTRITION PROGRAM  10.576  WIC GRANTS TO STATES (WGS)  10.578  CHILD NUTRITION DISCRETIONARY GRANTS LIMITED AVAILABILITY  FRESH FRUIT AND VEGETABLE PROGRAM  PILOT PROJECTS TO REDUCE DEPENDENCY AND INCREASE WORK  REQUIREMENTS AND WORK EFFORT UNDER SNAP  PILOT PROJECTS TO REDUCE DEPENDENCY AND INCREASE WORK  REQUIREMENTS AND WORK EFFORT UNDER SNAP  EMERGING MARKETS PROGRAM  10.603  USDA LOCAL AND REGIONAL FOOD AID PROCUREMENT PROGRAM  10.652  FORESTRY RESEARCH  FORESTRY RESEARCH  FORESTRY RESEARCH  10.652  CRADLE OF FORESTRY  U.S. ENDOWMENT FOR FORES  FORESTRY RESEARCH  10.652  AND COMMUNITIES, INC.  U.S. ENDOWMENT FOR FORES  FORESTRY RESEARCH  10.652  AND COMMUNITIES, INC.  U.S. ENDOWMENT FOR FORES  FORESTRY RESEARCH  10.652  AND COMMUNITIES, INC.  COOPERATIVE FORESTRY ASSISTANCE  10.664  LONGLEAF ALLIANCE  COOPERATIVE FORESTRY ASSISTANCE  10.664  LONGLEAF ALLIANCE			COVID 15	
SENIOR FARMERS MARKET NUTRITION PROGRAM  VIC GRANTS TO STATES (WGS)  CHILD NUTRITION DISCRETIONARY GRANTS LIMITED AVAILABILITY  FRESH FRUIT AND VEGETABLE PROGRAM  PILOT PROJECTS TO REDUCE DEPENDENCY AND INCREASE WORK  REQUIREMENTS AND WORK EFFORT UNDER SNAP  EMERGING MARKETS PROGRAM  USDA LOCAL AND REGIONAL FOOD AID PROCUREMENT PROGRAM  USDA LOCAL AND REGIONAL FOOD AID PROCUREMENT PROGRAM  FORESTRY RESEARCH  FORESTRY RESEARCH  10.652  CRADLE OF FORESTRY  U.S. ENDOWMENT FOR FORES  FORESTRY RESEARCH  10.652  AND COMMUNITIES, INC.  U.S. ENDOWMENT FOR FORES  FORESTRY RESEARCH  10.652  AND COMMUNITIES, INC.  U.S. ENDOWMENT FOR FORES  FORESTRY RESEARCH  10.652  AND COMMUNITIES, INC.  COOPERATIVE FORESTRY ASSISTANCE  10.664  COOPERATIVE FORESTRY ASSISTANCE  COOPERATIVE FORESTRY ASSISTANCE  COOPERATIVE FORESTRY ASSISTANCE  10.664  COOPERATIVE FORESTRY ASSISTANCE  10.664				
WIC GRANTS TO STATES (WGS)  CHILD NUTRITION DISCRETIONARY GRANTS LIMITED AVAILABILITY  10.579  FRESH FRUIT AND VEGETABLE PROGRAM  10.582  PILOT PROJECTS TO REDUCE DEPENDENCY AND INCREASE WORK  REQUIREMENTS AND WORK EFFORT UNDER SNAP  EMERGING MARKETS PROGRAM  USDA LOCAL AND REGIONAL FOOD AID PROCUREMENT PROGRAM  USDA LOCAL AND REGIONAL FOOD AID PROCUREMENT PROGRAM  10.652  FORESTRY RESEARCH  FORESTRY RESEARCH  10.652  CRADLE OF FORESTRY  U.S. ENDOWMENT FOR FORESS  FORESTRY RESEARCH  10.652  AND COMMUNITIES, INC.  U.S. ENDOWMENT FOR FORESS  FORESTRY RESEARCH  10.652  AND COMMUNITIES, INC.  U.S. ENDOWMENT FOR FORESS  FORESTRY RESEARCH  10.652  COOPERATIVE FORESTRY ASSISTANCE  10.664  COOPERATIVE FORESTRY ASSISTANCE  10.664  LONGLEAF ALLIANCE				
CHILD NUTRITION DISCRETIONARY GRANTS LIMITED AVAILABILITY  FRESH FRUIT AND VEGETABLE PROGRAM  10.582  PILOT PROJECTS TO REDUCE DEPENDENCY AND INCREASE WORK  REQUIREMENTS AND WORK EFFORT UNDER SNAP  EMERGING MARKETS PROGRAM  10.603  USDA LOCAL AND REGIONAL FOOD AID PROCUREMENT PROGRAM  10.612  FORESTRY RESEARCH  FORESTRY RESEARCH  10.652  FORESTRY RESEARCH  10.652  FORESTRY RESEARCH  10.652  FORESTRY RESEARCH  10.652  AND COMMUNITIES, INC.  U.S. ENDOWMENT FOR FORES  FORESTRY RESEARCH  10.652  AND COMMUNITIES, INC.  U.S. ENDOWMENT FOR FORES  FORESTRY RESEARCH  10.652  AND COMMUNITIES, INC.  COOPERATIVE FORESTRY ASSISTANCE  10.664  LONGLEAF ALLIANCE  COOPERATIVE FORESTRY ASSISTANCE  10.664  LONGLEAF ALLIANCE				
FRESH FRUIT AND VEGETABLE PROGRAM  PILOT PROJECTS TO REDUCE DEPENDENCY AND INCREASE WORK  REQUIREMENTS AND WORK EFFORT UNDER SNAP  EMERGING MARKETS PROGRAM  USDA LOCAL AND REGIONAL FOOD AID PROCUREMENT PROGRAM  FORESTRY RESEARCH  FORESTRY RESEARCH  10.652  FORESTRY RESEARCH  10.652  CRADLE OF FORESTRY  U.S. ENDOWMENT FOR FORES  FORESTRY RESEARCH  10.652  AND COMMUNITIES, INC.  U.S. ENDOWMENT FOR FORES  FORESTRY RESEARCH  10.652  AND COMMUNITIES, INC.  U.S. ENDOWMENT FOR FORES  FORESTRY RESEARCH  10.652  COOPERATIVE FORESTRY ASSISTANCE  10.664  COOPERATIVE FORESTRY ASSISTANCE  10.664  LONGLEAF ALLIANCE  COOPERATIVE FORESTRY ASSISTANCE  10.664	, ,			
PILOT PROJECTS TO REDUCE DEPENDENCY AND INCREASE WORK REQUIREMENTS AND WORK EFFORT UNDER SNAP  10.596  EMERGING MARKETS PROGRAM  10.603  USDA LOCAL AND REGIONAL FOOD AID PROCUREMENT PROGRAM  10.652  FORESTRY RESEARCH  10.652  FORESTRY RESEARCH  10.652  FORESTRY RESEARCH  10.652  FORESTRY RESEARCH  10.652  U.S. ENDOWMENT FOR FORES  FORESTRY RESEARCH  10.652  AND COMMUNITIES, INC.  U.S. ENDOWMENT FOR FORES  FORESTRY RESEARCH  10.652  AND COMMUNITIES, INC.  U.S. ENDOWMENT FOR FORES  FORESTRY RESEARCH  10.652  COOPERATIVE FORESTRY ASSISTANCE  10.664  COOPERATIVE FORESTRY ASSISTANCE  10.664  COOPERATIVE FORESTRY ASSISTANCE  10.664  COOPERATIVE FORESTRY ASSISTANCE  10.664				
REQUIREMENTS AND WORK EFFORT UNDER SNAP  EMERGING MARKETS PROGRAM  USDA LOCAL AND REGIONAL FOOD AID PROCUREMENT PROGRAM  10.612  FORESTRY RESEARCH  FORESTRY RESEARCH  10.652  FORESTRY RESEARCH  10.652  CRADLE OF FORESTRY  U.S. ENDOWMENT FOR FORES  FORESTRY RESEARCH  10.652  AND COMMUNITIES, INC.  U.S. ENDOWMENT FOR FORES  FORESTRY RESEARCH  10.652  AND COMMUNITIES, INC.  U.S. ENDOWMENT FOR FORES  FORESTRY RESEARCH  10.652  AND COMMUNITIES, INC.  FORESTRY RESEARCH  10.652  COOPERATIVE FORESTRY ASSISTANCE  10.664  COOPERATIVE FORESTRY ASSISTANCE  10.664  LONGLEAF ALLIANCE  COOPERATIVE FORESTRY ASSISTANCE  10.664		10.582		
EMERGING MARKETS PROGRAM  USDA LOCAL AND REGIONAL FOOD AID PROCUREMENT PROGRAM  10.612  FORESTRY RESEARCH  FORESTRY RESEARCH  10.652  FORESTRY RESEARCH  10.652  CRADLE OF FORESTRY  U.S. ENDOWMENT FOR FORES  FORESTRY RESEARCH  10.652  AND COMMUNITIES, INC.  U.S. ENDOWMENT FOR FORES  AND COMMUNITIES, INC.  U.S. ENDOWMENT FOR FORES  FORESTRY RESEARCH  10.652  AND COMMUNITIES, INC.  FORESTRY RESEARCH  10.652  AND COMMUNITIES, INC.  FORESTRY RESEARCH  10.652  COOPERATIVE FORESTRY ASSISTANCE  10.664  COOPERATIVE FORESTRY ASSISTANCE  10.664  COOPERATIVE FORESTRY ASSISTANCE  10.664  COOPERATIVE FORESTRY ASSISTANCE  10.664		10 ===		
USDA LOCAL AND REGIONAL FOOD AID PROCUREMENT PROGRAM  FORESTRY RESEARCH  FORESTRY RESEARCH  10.652  FORESTRY RESEARCH  10.652  CRADLE OF FORESTRY  U.S. ENDOWMENT FOR FORES  FORESTRY RESEARCH  10.652  AND COMMUNITIES, INC.  U.S. ENDOWMENT FOR FORES  AND COMMUNITIES, INC.  U.S. ENDOWMENT FOR FORES  FORESTRY RESEARCH  10.652  AND COMMUNITIES, INC.  FORESTRY RESEARCH  10.652  AND COMMUNITIES, INC.  FORESTRY RESEARCH  10.652  COOPERATIVE FORESTRY ASSISTANCE  10.664  COOPERATIVE FORESTRY ASSISTANCE  10.664  COOPERATIVE FORESTRY ASSISTANCE  10.664  COOPERATIVE FORESTRY ASSISTANCE  10.664				
FORESTRY RESEARCH  FORESTRY RESEARCH  10.652  CRADLE OF FORESTRY  U.S. ENDOWMENT FOR FORES  FORESTRY RESEARCH  10.652  AND COMMUNITIES, INC.  U.S. ENDOWMENT FOR FORES  FORESTRY RESEARCH  10.652  AND COMMUNITIES, INC.  U.S. ENDOWMENT FOR FORES  FORESTRY RESEARCH  10.652  AND COMMUNITIES, INC.  FORESTRY RESEARCH  10.652  COOPERATIVE FORESTRY ASSISTANCE  10.664  COOPERATIVE FORESTRY ASSISTANCE  10.664  COOPERATIVE FORESTRY ASSISTANCE  10.664  COOPERATIVE FORESTRY ASSISTANCE  10.664				
FORESTRY RESEARCH  10.652  CRADLE OF FORESTRY U.S. ENDOWMENT FOR FORES FORESTRY RESEARCH  10.652  AND COMMUNITIES, INC. U.S. ENDOWMENT FOR FORES FORESTRY RESEARCH  10.652  AND COMMUNITIES, INC. U.S. ENDOWMENT FOR FORES FORESTRY RESEARCH  10.652  AND COMMUNITIES, INC.  FORESTRY RESEARCH  10.652  COOPERATIVE FORESTRY ASSISTANCE  10.664  COOPERATIVE FORESTRY ASSISTANCE  10.664  COOPERATIVE FORESTRY ASSISTANCE  10.664				
### COOPERATIVE FORESTRY ASSISTANCE  #### U.S. ENDOWMENT FOR FORES #### AND COMMUNITIES, INC.  #### U.S. ENDOWMENT FOR FORES ####################################				
FORESTRY RESEARCH  10.652  AND COMMUNITIES, INC.  U.S. ENDOWMENT FOR FORES  FORESTRY RESEARCH  10.652  AND COMMUNITIES, INC.  U.S. ENDOWMENT FOR FORES  FORESTRY RESEARCH  10.652  AND COMMUNITIES, INC.  FORESTRY RESEARCH  10.652  COOPERATIVE FORESTRY ASSISTANCE  10.664  COOPERATIVE FORESTRY ASSISTANCE  10.664  COOPERATIVE FORESTRY ASSISTANCE  10.664	FORESTRY RESEARCH	10.652		
FORESTRY RESEARCH  10.652  AND COMMUNITIES, INC.  U.S. ENDOWMENT FOR FORES  FORESTRY RESEARCH  10.652  AND COMMUNITIES, INC.  10.652  COOPERATIVE FORESTRY ASSISTANCE  10.664  COOPERATIVE FORESTRY ASSISTANCE  10.664  COOPERATIVE FORESTRY ASSISTANCE  10.664  COOPERATIVE FORESTRY ASSISTANCE  10.664				U.S. ENDOWMENT FOR FORESTRY
FORESTRY RESEARCH  10.652  U.S. ENDOWMENT FOR FORES  FORESTRY RESEARCH  10.652  AND COMMUNITIES, INC.  10.652  COOPERATIVE FORESTRY ASSISTANCE  10.664  COOPERATIVE FORESTRY ASSISTANCE  10.664  COOPERATIVE FORESTRY ASSISTANCE  10.664  COOPERATIVE FORESTRY ASSISTANCE  10.664	FORESTRY RESEARCH	10.652		AND COMMUNITIES, INC.
FORESTRY RESEARCH  10.652  FORESTRY RESEARCH  10.652  COOPERATIVE FORESTRY ASSISTANCE  10.664  COOPERATIVE FORESTRY ASSISTANCE  10.664  COOPERATIVE FORESTRY ASSISTANCE  10.664  10.664  10.664  10.664				U.S. ENDOWMENT FOR FORESTRY
FORESTRY RESEARCH 10.652  FORESTRY RESEARCH 10.652  COOPERATIVE FORESTRY ASSISTANCE 10.664  COOPERATIVE FORESTRY ASSISTANCE 10.664  COOPERATIVE FORESTRY ASSISTANCE 10.664  COOPERATIVE FORESTRY ASSISTANCE 10.664	FORESTRY RESEARCH	10.652		AND COMMUNITIES, INC.
FORESTRY RESEARCH 10.652  COOPERATIVE FORESTRY ASSISTANCE 10.664  COOPERATIVE FORESTRY ASSISTANCE 10.664  COOPERATIVE FORESTRY ASSISTANCE 10.664				U.S. ENDOWMENT FOR FORESTRY
FORESTRY RESEARCH 10.652  COOPERATIVE FORESTRY ASSISTANCE 10.664  COOPERATIVE FORESTRY ASSISTANCE 10.664  COOPERATIVE FORESTRY ASSISTANCE 10.664	FORESTRY RESEARCH	10.652		AND COMMUNITIES, INC.
COOPERATIVE FORESTRY ASSISTANCE 10.664  COOPERATIVE FORESTRY ASSISTANCE 10.664  COOPERATIVE FORESTRY ASSISTANCE 10.664	FORESTRY RESEARCH	10.652		
COOPERATIVE FORESTRY ASSISTANCE 10.664 LONGLEAF ALLIANCE COOPERATIVE FORESTRY ASSISTANCE 10.664				
COOPERATIVE FORESTRY ASSISTANCE 10.664				LONGLEAF ALLIANCE
COLUMNIC AND ROADS. CRANTS TO STATES				
SCHOOLS AND KOADS - GRANTS TO STATES 10.665	SCHOOLS AND ROADS - GRANTS TO STATES	10.665		

Indented and italicized award lines indicate pass-through funding.

Identifying Number Assigned By Funder Pass-Through	Total Amount Provided to	Federal	Federal Program	Cluster	Cluster
Entity	Sub-Recipients	Expenditures	Total	Name	Total
18-CHS-205205-VSU		\$243,303	\$5,586,984	N/A	\$(
		\$3,738,239	\$5,586,984	N/A	\$
17HDFS205198UGRF		\$84,988	\$5,586,984	RESEARCH AND DEVELOPMENT	\$1,146,369,26
G3833701		\$3,188	\$5,586,984	RESEARCH AND DEVELOPMENT	\$1,146,369,26
S18053		\$34,365	\$5,586,984	RESEARCH AND DEVELOPMENT	\$1,146,369,26
SKASU0001021501		\$18,834	\$5,586,984	RESEARCH AND DEVELOPMENT	\$1,146,369,26
F9000837602045		\$169,650	\$5,586,984	RESEARCH AND DEVELOPMENT	\$1,146,369,26
31000-04		\$4,498	\$5,586,984	RESEARCH AND DEVELOPMENT	\$1,146,369,26
3101112		\$26,736	\$5,586,984	RESEARCH AND DEVELOPMENT	\$1,146,369,26
C000593817		\$5,632	\$5,586,984	RESEARCH AND DEVELOPMENT	\$1,146,369,26
C00067296-2		\$90	\$5,586,984	RESEARCH AND DEVELOPMENT	\$1,146,369,26
32072619105		\$16,690	\$5,586,984	RESEARCH AND DEVELOPMENT	\$1,146,369,26
	\$162,159	\$1,240,771	\$5,586,984	RESEARCH AND DEVELOPMENT	\$1,146,369,26
		\$8,840,391	\$8,840,391	RESEARCH AND DEVELOPMENT	\$1,146,369,26
		\$1,758,992	\$1,758,992	RESEARCH AND DEVELOPMENT	\$1,146,369,26
		\$13,171	\$66,404	N/A	\$
		¥/	420,121	. 4	
		\$53,233	\$66,404	RESEARCH AND DEVELOPMENT	\$1,146,369,26
		\$22,584	\$22,584	N/A	\$
		\$2,109,160,419	\$2,435,303,692	SNAP CLUSTER	\$2,534,375,95
		\$326,143,273	\$2,435,303,692	SNAP CLUSTER	\$2,534,375,95
	\$183,083,255	\$184,227,840	\$184,227,840	CHILD NUTRITION CLUSTER	\$824,191,88
	\$581,668,529	\$603,413,202	\$624,698,326	CHILD NUTRITION CLUSTER	\$824,191,88
		\$21,285,124	\$624,698,326	CHILD NUTRITION CLUSTER	\$824,191,88
	\$8,915	\$8,915	\$8,915	CHILD NUTRITION CLUSTER	\$824,191,88
	\$48,278,626	\$158,070,218	\$158,070,218	N/A	\$
	\$7,250,050	\$7,463,208	\$7,463,208	N/A	\$
	\$14,976,459	\$15,256,801	\$15,256,801	CHILD NUTRITION CLUSTER	\$824,191,88
	\$2,045,082	\$12,684,231	\$12,684,231	N/A	\$
	\$10,590,956	\$99,072,262	\$99,072,262	SNAP CLUSTER	\$2,534,375,95
	\$574,162	\$2,286,754	\$2,286,754	FOOD DISTRIBUTION CLUSTER	\$27,126,42
	\$4,839,415	\$4,889,312	\$4,889,312	FOOD DISTRIBUTION CLUSTER	\$27,126,42
10283	+ 1,000,100	\$13,650	\$19,950,361	FOOD DISTRIBUTION CLUSTER	\$27,126,42
		\$18,628,302	\$19,950,361	FOOD DISTRIBUTION CLUSTER	\$27,126,42
		¢1 200 400	\$19,950,361	FOOD DISTRIBUTION CLUSTER	¢27.126.42
		\$1,308,409	\$1,325,006	N/A	\$27,126,42
		\$1,325,006		,	Ş
		\$2,959	\$2,959 \$261.814	N/A	3
		\$261,814		N/A	
	¢1 004 07E	\$859,754	\$859,754	N/A	9
	\$1,994,975 \$3,921,949	\$2,010,888 \$3,921,949	\$2,010,888 \$3,921,949	N/A N/A	Ç
	<del>43,321,343</del>	Ų3,32±,343	<del>\$3,321,343</del>	14/77	*
		\$161,302	\$161,302	N/A	Ş
		\$20,663	\$20,663	N/A	\$
	\$15,971	\$15,971	\$15,971	RESEARCH AND DEVELOPMENT	\$1,146,369,26
		\$334,863	\$571,665	N/A	\$
RCFIARR272706CV		\$62,725	\$571,665	RESEARCH AND DEVELOPMENT	\$1,146,369,26
2012008		-\$544	\$571,665	RESEARCH AND DEVELOPMENT	\$1,146,369,26
		\$108,718	\$571,665	RESEARCH AND DEVELOPMENT	\$1,146,369,26
E17-22		,			
E17-22			\$571.665	RESEARCH AND DEVELOPMENT	\$1,146,369.26
		\$4,864	<i>\$571,665</i> \$571.665	RESEARCH AND DEVELOPMENT RESEARCH AND DEVELOPMENT	
E17-22		<i>\$4,864</i> \$61,039	\$571,665	RESEARCH AND DEVELOPMENT	\$1,146,369,26
E17-22 E1795		<i>\$4,864</i> \$61,039 \$3,858,587	\$571,665 \$3,942,262	RESEARCH AND DEVELOPMENT N/A	\$1,146,369,26 \$
E17-22		\$4,864 \$61,039 \$3,858,587 \$3,708	\$571,665 \$3,942,262 \$3,942,262	RESEARCH AND DEVELOPMENT N/A RESEARCH AND DEVELOPMENT	\$1,146,369,26 \$ \$1,146,369,26
E17-22 E1795		<i>\$4,864</i> \$61,039 \$3,858,587	\$571,665 \$3,942,262	RESEARCH AND DEVELOPMENT N/A	\$1,146,369,26. \$1,146,369,26. \$ \$1,146,369,26. \$1,146,369,26

	Federal CFDA	Additional Award Identification	Name of Funder Pass-Through
Federal Awarding Agency/Program Title	Number	(Optional)	Entity
RURAL DEVELOPMENT, FORESTRY, AND COMMUNITIES	10.672		
			U.S. ENDOWMENT FOR FORESTRY
WOOD UTILIZATION ASSISTANCE	10.674		AND COMMUNITIES, INC.
WOOD UTILIZATION ASSISTANCE	10.674		OLUG STATE LIMINERSITY
URBAN AND COMMUNITY FORESTRY PROGRAM URBAN AND COMMUNITY FORESTRY PROGRAM	10.675 10.675		OHIO STATE UNIVERSITY
ORDAN AND COMMONTH FORESTRI FROGRAM	10.075		U.S. ENDOWMENT FOR FORESTRY
FOREST LEGACY PROGRAM	10.676		AND COMMUNITIES, INC.
FOREST LEGACY PROGRAM	10.676		
FOREST STEWARDSHIP PROGRAM	10.678		
FOREST STEWARDSHIP PROGRAM	10.678		
FOREST HEALTH PROTECTION	10.680		
FOREST HEALTH PROTECTION	10.680		
NATIONAL FISH AND WILDLIFE FOUNDATION	10.683		VENNICONAL CTATE LINUVERCITY
			KENNESAW STATE UNIVERSITY RESEARCH AND SERVICE
NATIONAL FISH AND WILDLIFE FOUNDATION	10.683		FOUNDATION
INTERNATIONAL FORESTRY PROGRAMS	10.684		
GOOD NEIGHBOR AUTHORITY	10.691		
WATERSHED RESTORATION AND ENHANCEMENT AGREEMENT AUTHORITY	10.693		
STATE & PRIVATE FORESTRY COOPERATIVE FIRE ASSISTANCE	10.698		COLORADO STATE UNIVERSITY
PARTNERSHIP AGREEMENTS	10.699		
RESEARCH JOINT VENTURE AND COST REIMBURSABLE AGREEMENTS	10.707		
COMMUNITY FACILITIES LOANS AND GRANTS	10.766		
COMMUNITY FACILITIES LOANS AND GRANTS	10.766		
NORMAN E. BORLAUG INTERNATIONAL AGRICULTURAL SCIENCE AND			
TECHNOLOGY FELLOWSHIP	10.777		
DISTANCE LEARNING AND TELEMEDICINE LOANS AND GRANTS	10.855		
RURAL ENERGY FOR AMERICA PROGRAM	10.868		
SOIL AND WATER CONSERVATION	10.902		DDIED CDEEK CONCEDIATION
SOIL AND WATER CONSERVATION	10.902		BRIER CREEK CONSERVATION  DISTRICT
SOIL AND WATER CONSERVATION  SOIL AND WATER CONSERVATION	10.902		JOHNS HOPKINS UNIVERSITY
SOIL AND WATER CONSERVATION	10.902		LONGLEAF ALLIANCE
SOIL AND WATER CONSERVATION	10.902		
SOIL SURVEY	10.903		NORTH CAROLINA STATE UNIVERSITY
SOIL SURVEY	10.903		
ENVIRONMENTAL QUALITY INCENTIVES PROGRAM	10.912		
ENVIRONMENTAL QUALITY INCENTIVES PROGRAM	10.912		CLEMSON UNIVERSITY
ENVIRONMENTAL QUALITY INCENTIVES PROGRAM	10.912		FLINT RIVER SOIL AND WATER CONSERVATION DISTRICT
ENVIRONMENTAL QUALITY INCENTIVES PROGRAM	10.912		NORTH CAROLINA STATE UNIVERSITY
ENVIRONMENTAL QUALITY INCENTIVES PROGRAM	10.912		PHEASANTS FOREVER, INC.
ENVIRONMENTAL QUALITY INCENTIVES PROGRAM	10.912		PHEASANTS FOREVER, INC. UNIVERSITY OF WISCONSIN -
ENVIRONMENTAL QUALITY INCENTIVES PROGRAM	10.912		MADISON
ENVIRONMENTAL QUALITY INCENTIVES PROGRAM	10.912		
WILDLIFE HABITAT INCENTIVE PROGRAM	10.914		
WATERSHED REHABILITATION PROGRAM	10.916		
			FLINT RIVER SOIL AND WATER
GRASSLAND RESERVE PROGRAM	10.920		CONSERVATION DISTRICT
SCIENTIFIC COOPERATION AND RESEARCH	10.961		
EFETAC WEBSITE/SOFTWARE SERVICES 2018/2019	10.RD	123456818C0016	
SOUTHERN PINE HEALTH RESEARCH COOPERATIVE - US	10.RD	1243ZP18P0036	
STEWARDSHIP OF RARE SPECIES ON THE SAVANNAH RIVER GROW IT, KNOW IT TRAINING PROGRAM	10.RD 10.RD	18-CS-11083601-002 20186801027672	
THE IMPACT OF NUTRITION ASSISTANCE PROGRAMS ON FO.	10.RD 10.RD	320000218519244	UNIVERSITY OF KENTUCKY
ACQUISITION OF GOODS AND SERVICES	10.RD	5860408021	C ENGITE OF RENTOCKT
ACQUISITION OF GOODS AND SERVICES	TO.KD	2000408021	

Indented and italicized award lines indicate pass-through funding.

Identifying Number Assigned By Funder Pass-Through	Total Amount Provided to	Federal	Federal Program	Cluster Name	Cluster
Entity	Sub-Recipients	Expenditures \$780	**Total	RESEARCH AND DEVELOPMENT	<i>Total</i> \$1,146,369,26
		7780	7780	RESEARCH AND DEVELOP MENT	\$1,140,309,20
E19-08		\$4,919	\$94,283	RESEARCH AND DEVELOPMENT	\$1,146,369,265
		\$89,364	\$94,283	RESEARCH AND DEVELOPMENT	\$1,146,369,26
60071596		\$3,692	\$23,023	RESEARCH AND DEVELOPMENT	\$1,146,369,265
		\$19,331	\$23,023	RESEARCH AND DEVELOPMENT	\$1,146,369,26
14-PA-11080105-004		\$8,235	\$10,243	N/A	\$0
		\$2,008	\$10,243	N/A	\$
		\$287,503	\$314,025	N/A	\$
		\$26,522	\$314,025	RESEARCH AND DEVELOPMENT	\$1,146,369,26
		\$208,202	\$440,450	N/A	\$
		\$232,248	\$440,450	RESEARCH AND DEVELOPMENT	\$1,146,369,26
		\$45,735	\$56,268	N/A	\$
0406.18.061358		\$10,533	\$56,268	RESEARCH AND DEVELOPMENT	\$1,146,369,26
		\$24,619	\$24,619	RESEARCH AND DEVELOPMENT	\$1,146,369,26
		\$5,633	\$5,633	N/A	\$
		\$253,816	\$253,816	RESEARCH AND DEVELOPMENT	\$1,146,369,26
G-91388-01		\$1,041	\$1,041	RESEARCH AND DEVELOPMENT	\$1,146,369,26
0 31000 01	\$6,092	\$656,706	\$656,706	RESEARCH AND DEVELOPMENT	\$1,146,369,26
	77,55	\$18,733	\$18,733	RESEARCH AND DEVELOPMENT	\$1,146,369,26
		Ţ=5): 23	Ţ-0,:00	COMMUNITY FACILITIES LOANS	+ =/= : =/= ==/==
		\$108,167	\$76,198,167	AND GRANTS CLUSTER	\$76,198,16
				COMMUNITY FACILITIES LOANS	
		\$76,090,000	\$76,198,167	AND GRANTS CLUSTER	\$76,198,16
		\$34,010	\$34,010	RESEARCH AND DEVELOPMENT	\$1,146,369,26
		\$1,639,943	\$1,639,943	N/A	\$1,140,309,20
		\$11,006	\$11,006	RESEARCH AND DEVELOPMENT	\$1,146,369,26
		\$213,434	\$353,030	N/A	\$
RBCWC0001167301		\$503	\$353,030	RESEARCH AND DEVELOPMENT	\$1,146,369,26
520595110		\$9,643	\$353,030	RESEARCH AND DEVELOPMENT	\$1,146,369,26
32.2019.01.00		\$19,573	\$353,030	RESEARCH AND DEVELOPMENT	\$1,146,369,26
		\$109,877	\$353,030	RESEARCH AND DEVELOPMENT	\$1,146,369,26
2019-0725-02		\$19,359	\$43,314	RESEARCH AND DEVELOPMENT	\$1,146,369,26
2013 0723 02		\$23,955	\$43,314	RESEARCH AND DEVELOPMENT	\$1,146,369,26
		\$364,424	\$1,149,789	N/A	\$1,140,303,20
19802072022261		\$9,525	\$1,149,789	RESEARCH AND DEVELOPMENT	\$1,146,369,26
RFRWCRF328190CV		\$171,324	\$1,149,789	RESEARCH AND DEVELOPMENT	\$1,146,369,26
2015272901		\$45,868	¢1 140 700	RESEARCH AND DEVELOPMENT	¢1 146 260 26
WLFW 2018-08		\$9,254	\$1,149,789 \$1,149,789	RESEARCH AND DEVELOPMENT	\$1,146,369,26 \$1,146,369,26
WLFW 2018-08 WLFW 2018-10		\$133,079	\$1,149,789	RESEARCH AND DEVELOPMENT	\$1,146,369,26
WE! W 2010 10		7133,073	<i>\$1,143,763</i>	NESE/MENT/NO DEVELOTIVENT	71,140,303,20
128		\$24,439	\$1,149,789	RESEARCH AND DEVELOPMENT	\$1,146,369,26
	\$72,317	\$391,876	\$1,149,789	RESEARCH AND DEVELOPMENT	\$1,146,369,26
		\$97,105	\$97,105	RESEARCH AND DEVELOPMENT	\$1,146,369,26
		\$1,750,821	\$1,750,821	N/A	\$
RFRWC0001092001		\$9,325	\$9.325	RESEARCH AND DEVELOPMENT	\$1,146,369,26
		\$3,725	\$3,725	RESEARCH AND DEVELOPMENT	\$1,146,369,26
		\$6,422	\$216,434	RESEARCH AND DEVELOPMENT	\$1,146,369,26
		\$17,693	\$216,434	RESEARCH AND DEVELOPMENT	\$1,146,369,26
		\$13,424	\$216,434	RESEARCH AND DEVELOPMENT	\$1,146,369,26
		\$20,551	\$216,434	RESEARCH AND DEVELOPMENT	\$1,146,369,26
320000218519244		<i>\$35,497</i>	\$216,434	RESEARCH AND DEVELOPMENT	\$1,146,369,26

Federal Awarding Agency/Program Title	Federal CFDA Number	Additional Award Identification (Optional)	Name of Funder Pass-Through Entity
rougham maraning rigoroy, rrogram mac		(Optional)	FOUNDATION FOR FOOD AND
WALLACE - HARNESSING ENDOPHYTES TO IMPROVE CROP EF.	10.RD	593608	AGRICULTURE RESEARCH
STUDY OF POPULATION RESPONSE OF BOBWHITE TO THE CO.	10.RD	9500068554	UNIVERSITY OF TENNESSEE
			U.S. ENDOWMENT FOR FORESTRY
TECHNO-ECONOMIC ASSESSMENT AND LIFE CYCLE ANALYSIS	10.RD	E1746	AND COMMUNITIES, INC.
INTEGRATING GOPHER TORTOISE RECOVERY	10.RD	LLA201803	LONGLEAF ALLIANCE
CLEAN WATER3 - REDUCE, REMEDIATE, RECYCLE, ENHANC.  OTAL DEPARTMENT OF AGRICULTURE	10.RD	SUB00001399	UNIVERSITY OF FLORIDA
EPARTMENT OF COMMERCE			
OCEAN EXPLORATION	11.011		MOTE MARINE LABORATORY
OCEAN EXPLORATION	11.011		
			THE SOUTHEAST COASTAL OCEAN
INTEGRATED OCEAN OBSERVING SYSTEM (IOOS)	11.012		OBSERVING REGIONAL ASSOCIATION
			THE SOUTHEAST COASTAL OCEAN
INTEGRATED OCEAN OBSERVING SYSTEM (IOOS)	11.012		OBSERVING REGIONAL ASSOCIATION
			THE SOUTHEAST COASTAL OCEAN
INTEGRATED OCEAN OBSERVING SYSTEM (IOOS)	11.012		OBSERVING REGIONAL ASSOCIATION
INTEGRATED OCEAN OBSERVING STATEM (1003)	11.012		OBSERVING REGIONAL ASSOCIATION
			THE SOUTHEAST COASTAL OCEAN
INTEGRATED OCEAN OBSERVING SYSTEM (IOOS)	11.012		OBSERVING REGIONAL ASSOCIATION
, ,			
			THE SOUTHEAST COASTAL OCEAN
INTEGRATED OCEAN OBSERVING SYSTEM (IOOS)	11.012		OBSERVING REGIONAL ASSOCIATION
			THE SOUTHEAST COASTAL OCEAN
INTEGRATED OCEAN OBSERVING SYSTEM (IOOS)	11.012		OBSERVING REGIONAL ASSOCIATION
CLUSTER GRANTS	11.020		
BIPARTISAN BUDGET ACT OF 2018	11.022		
			THE CONTHEAST COASTAL OCEAN
BIPARTISAN BUDGET ACT OF 2018	11.022		THE SOUTHEAST COASTAL OCEAN OBSERVING REGIONAL ASSOCIATION
BIFANTISAN BODGET ACT OF 2016	11.022		OBSERVING REGIONAL ASSOCIATION
			THE SOUTHEAST COASTAL OCEAN
BIPARTISAN BUDGET ACT OF 2018	11.022		OBSERVING REGIONAL ASSOCIATION
			GEORGIA SOUTHERN UNIVERSITY
			RESEARCH AND SERVICE
ECONOMIC DEVELOPMENT TECHNICAL ASSISTANCE	11.303		FOUNDATION, INC.
CONOMIC DEVELOPMENT TECHNICAL ASSISTANCE	11.303		
RADE ADJUSTMENT ASSISTANCE FOR FIRMS	11.313		
NTERJURISDICTIONAL FISHERIES ACT OF 1986	11.407		
			GEORGIA SOUTHERN UNIVERSITY
CEA CRANT CURRORT			RESEARCH AND SERVICE
SEA GRANT SUPPORT	11.417		FOUNDATION, INC.
SEA GRANT SUPPORT	11.417		JUNIATA COLLEGE
SEA GRANT SUPPORT	11.417		SOUTH CAROLINA SEA GRANT CONSORTIUM. INC.
JLA UNANI JUFFUNI	11.41/		SOUTH CAROLINA SEA GRANT
SEA GRANT SUPPORT	11.417		CONSORTIUM, INC.
SEA GRANT SUPPORT	11.417		UNIVERSITY OF FLORIDA
			UNIVERSITY OF GEORGIA MARINE
			EXTENSION AND GEORGIA SEA
SEA GRANT SUPPORT	11.417		GRANT
SEA GRANT SUPPORT	11.417		UNIVERSITY OF MISSISSIPPI
EA GRANT SUPPORT	11.417		
COASTAL ZONE MANAGEMENT ADMINISTRATION AWARDS	11.419		
			GEORGIA SOUTHERN UNIVERSITY
			RESEARCH AND SERVICE
COASTAL ZONE MANAGEMENT ADMINISTRATION AWARDS	11.419		FOUNDATION, INC.

Indented and italicized award lines indicate pass-through funding.

Identifying Number Assigned By Funder Pass-Through Entity	Total Amount Provided to Sub-Recipients	Federal Expenditures	Federal Program Total	Cluster Name	Cluster Total
593608		\$111,969	\$216.434	RESEARCH AND DEVELOPMENT	\$1,146,369,265
9500068554		\$7,320	\$216,434	RESEARCH AND DEVELOPMENT	\$1,146,369,265
3300000334		77,320	<i>\$210,434</i>	RESEARCH AND DEVELOT MENT	71,140,303,203
E1746		-\$414	\$216,434	RESEARCH AND DEVELOPMENT	\$1,146,369,265
LLA201803		-\$48	\$216,434	RESEARCH AND DEVELOPMENT	\$1,146,369,265
SUB00001399		\$0	\$216,434	RESEARCH AND DEVELOPMENT	\$1,146,369,265
	\$869,813,056	\$3,772,894,639			
MML 105-320		\$37,086	\$743,402	RESEARCH AND DEVELOPMENT	\$1,146,369,265
		\$706,316	\$743,402	RESEARCH AND DEVELOPMENT	\$1,146,369,265
NA16NOS0120028		\$104,195	\$359,183	N/A	\$0
IOOS.16(028)GATECH.FZ.GLD					
.1		\$38,282	\$359,183	RESEARCH AND DEVELOPMENT	\$1,146,369,265
.1		730,202	<i>\$333,</i> 103	RESEARCH AND DEVELOT WEINT	Ş1,1 <del>4</del> 0,303,203
1000 1010001110110110110		444400	4050 400		44 446 060 065
IOOS.16(028)UGA/SKIO.P#3		\$14,482	\$359,183	RESEARCH AND DEVELOPMENT	\$1,146,369,265
IOOS16028UGASKIOCE		\$12,144	\$359,183	RESEARCH AND DEVELOPMENT	\$1,146,369,265
IOOS16028UGASKIODS		\$113,999	\$359,183	RESEARCH AND DEVELOPMENT	\$1,146,369,265
IOOS16028UGASNOA		\$76,081	\$359,183	RESEARCH AND DEVELOPMENT	\$1,146,369,265
10031002800A3NOA		\$97,199	\$97,199	RESEARCH AND DEVELOPMENT	\$1,146,369,265
		\$20,386	\$80,035	N/A	\$0
33772		\$18,386	\$80,035	RESEARCH AND DEVELOPMENT	\$1,146,369,265
IOOS19191SKIOCESUPGLIDE		¢44.262	¢00.025	DECEARCIL AND DELICIONATALE	Ć4 446 260 265
R1		\$41,263	\$80,035	RESEARCH AND DEVELOPMENT	\$1,146,369,265
62026222		A	40.40.00	A1/-	4-
63828383-3		\$117,201	\$243,834	N/A	\$0
	\$272,042	\$126,633	\$243,834 \$928,176	RESEARCH AND DEVELOPMENT N/A	\$1,146,369,265
	\$272,042	\$928,176 \$134,330	\$134,330	N/A	\$0 \$0
		Ŷ134,330	<b>7134,330</b>	14/1	ΨO
63828383-4	\$16,335	\$154,396	\$1,884,986	RESEARCH AND DEVELOPMENT	\$1,146,369,265
RJNCG0001061001	773	\$17,243	\$1,884,986	RESEARCH AND DEVELOPMENT	\$1,146,369,265
ACE4.D		ć2.450	¢1 004 00C	DECEARCIL AND DEVELOPMENT	¢1 14C 2C0 2CE
ASE1B		\$2,450	\$1,884,986	RESEARCH AND DEVELOPMENT	\$1,146,369,265
CPASW		\$2,000	\$1,884,986	RESEARCH AND DEVELOPMENT	\$1,146,369,265
CON009495		\$9,796	\$1,884,986	RESEARCH AND DEVELOPMENT	\$1,146,369,265
AWARD_CONTRACT_LINE-3-					
28864		\$9,696	\$1,884,986	RESEARCH AND DEVELOPMENT	\$1,146,369,265
19-01-033	,	\$19,860	\$1,884,986	RESEARCH AND DEVELOPMENT	\$1,146,369,265
	\$166,964	\$1,669,545	\$1,884,986	RESEARCH AND DEVELOPMENT	\$1,146,369,265
	\$229,359	\$1,982,520	\$2,285,829	N/A	\$0
63828383-5		\$79,407	\$2,285,829	RESEARCH AND DEVELOPMENT	\$1,146,369,265

Fadarat Association Association	Federal CFDA	Additional Award Identification	Name of Funder Pass-Through
Federal Awarding Agency/Program Title	Number	(Optional)	Entity
COASTAL ZONE MANAGEMENT ADMINISTRATION AWARDS	11.419 11.420		UNIVERSITY OF MICHIGAN
COASTAL ZONE MANAGEMENT ESTUARINE RESEARCH RESERVES MARINE SANCTUARY PROGRAM	11.420		
			UNIVERSITY CORPORATION FOR
CLIMATE AND ATMOSPHERIC RESEARCH	11.431		ATMOSPHERIC RESEARCH
CLIMATE AND ATMOSPHERIC RESEARCH	11.431		
COOPERATIVE FISHERY STATISTICS	11.434		
SOUTHEAST AREA MONITORING AND ASSESSMENT PROGRAM	11.435		
MARINE MAMMAL DATA PROGRAM	11.439		COLUTI ATLANTIC FIGUEDY
REGIONAL FISHERY MANAGEMENT COUNCILS	11.441		SOUTH ATLANTIC FISHERY  MANAGEMENT COUNCIL
WEATHER AND AIR QUALITY RESEARCH	11.441		WANAGEWENT COONCIL
APPLIED METEOROLOGICAL RESEARCH	11.468		FLORIDA STATE UNIVERSITY
AFFLIED WETEONOLOGICAL RESEARCH	11.400		CONSORTIUM FOR OCEAN
CONGRESSIONALLY IDENTIFIED AWARDS AND PROJECTS	11.469		LEADERSHIP
UNALLIED SCIENCE PROGRAM	11.472		ELADENSIIII
OFFICE FOR COASTAL MANAGEMENT	11.473		
ATLANTIC COASTAL FISHERIES COOPERATIVE MANAGEMENT ACT	11.474		
THE WITE CONSTITETION ENGINEERS COOT ENVITTE WITH CENTER THE	11.77		UNIVERSITY OF MARYLAND EASTERI
EDUCATIONAL PARTNERSHIP PROGRAM	11.481		SHORE
STATE AND LOCAL IMPLEMENTATION GRANT PROGRAM	11.549		
MEASUREMENT AND ENGINEERING RESEARCH AND STANDARDS	11.609		GENEDGE
			POLYTECHNIC UNIVERSITY OF
MEASUREMENT AND ENGINEERING RESEARCH AND STANDARDS	11.609		PUERTO RICO
MEASUREMENT AND ENGINEERING RESEARCH AND STANDARDS	11.609		LEHIGH UNIVERSITY
MEASUREMENT AND ENGINEERING RESEARCH AND STANDARDS	11.609		
MANUFACTURING EXTENSION PARTNERSHIP	11.611		
ARRANGEMENTS FOR INTERDISCIPLINARY RESEARCH			
INFRASTRUCTURE	11.619		COLORADO STATE UNIVERSITY
ARRANGEMENTS FOR INTERDISCIPLINARY RESEARCH INFRASTRUCTURE	11.619		NATIONAL INSTITUTE FOR INNOVATION IN MANUFACTURING BIOPHARMACEUTICALS
INFRASTRUCTURE	11.019		NATIONAL INSTITUTE FOR
ARRANGEMENTS FOR INTERDISCIPLINARY RESEARCH INFRASTRUCTURE	11.619		INNOVATION IN MANUFACTURING BIOPHARMACEUTICALS
ARRANGEMENTS FOR INTERDISCIPLINARY RESEARCH	11.019		BIOPHARMACEUTICALS
INFRASTRUCTURE	11.619		UNIVERSITY OF DELAWARE
SCIENCE, TECHNOLOGY, BUSINESS AND/OR EDUCATION OUTREACH	11.620		ONVENSITY OF BEBLOOMINE
MINORITY BUSINESS RESOURCE DEVELOPMENT	11.802		
MBDA BUSINESS CENTER	11.805		
MARINE DEBRIS PROGRAM	11.999		
TOTAL DEPARTMENT OF COMMERCE	11.000		
DEPARTMENT OF DEFENSE			
PAYMENTS TO STATES IN LIEU OF REAL ESTATE TAXES	12.112		
STATE MEMORANDUM OF AGREEMENT PROGRAM FOR THE			
REIMBURSEMENT OF TECHNICAL SERVICES	12.113		
COLLABORATIVE RESEARCH AND DEVELOPMENT	12.114		UNIVERSITY OF MICHIGAN
DEPARTMENT OF DEFENSE APPROPRIATION ACT OF 2003	12.116		
BASIC AND APPLIED SCIENTIFIC RESEARCH	12.300		
BASIC AND APPLIED SCIENTIFIC RESEARCH	12.300		AMERICAN SYSTEMS
BASIC AND APPLIED SCIENTIFIC RESEARCH	12.300		AMEWAS, INC.
BASIC AND APPLIED SCIENTIFIC RESEARCH	12.300		AMEWAS, INC.
BASIC AND APPLIED SCIENTIFIC RESEARCH	12.300		BAE SYSTEMS, INC.
BASIC AND APPLIED SCIENTIFIC RESEARCH	12.300		BORGWARNER, INC.
BASIC AND APPLIED SCIENTIFIC RESEARCH	12.300		BOSTON CHILDREN'S HOSPITAL COGNITIVE ENGINEERING RESEARCI
BASIC AND APPLIED SCIENTIFIC RESEARCH	12.300		INSTITUTE
BASIC AND APPLIED SCIENTIFIC RESEARCH	12.300		CONTINUUM DYNAMICS, INC.
BASIC AND APPLIED SCIENTIFIC RESEARCH	12.300		CONTINUUM DYNAMICS, INC.
BASIC AND APPLIED SCIENTIFIC RESEARCH	12.300		CONTINUUM DYNAMICS, INC.
BASIC AND APPLIED SCIENTIFIC RESEARCH	12.300		CRAFT TECH

Indented and italicized award lines indicate pass-through funding.

Identifying Number Assigned By Funder	Total Amount		Federal	<b>.</b>	
Pass-Through Entity	Provided to	Federal Expenditures	Program Total	Cluster Name	Cluster Total
SUBK00011125	Sub-Recipients \$84,219	\$223,902	\$2,285,829	RESEARCH AND DEVELOPMENT	\$1,146,369,265
302/100011123	<del>90-1,213</del>	\$631,714	\$631,714	N/A	\$0
		\$18,000	\$18,000	RESEARCH AND DEVELOPMENT	\$1,146,369,265
840412668		\$10,468	\$250,570	RESEARCH AND DEVELOPMENT	\$1,146,369,265
		\$240,102	\$250,570	RESEARCH AND DEVELOPMENT	\$1,146,369,265
		\$135,588	\$135,588	N/A	\$0
		\$106,948	\$106,948	N/A	\$0
		\$26,756	\$26,756	N/A	\$0
CA 1C 02 CA 8 CA 17 02 CA		¢45 630	Ć45 C20	21/2	\$0
SA-16-02-GA & SA-17-02-GA		<i>\$45,628</i> \$111,468	<i>\$45,628</i> \$111,468	<i>N/A</i> RESEARCH AND DEVELOPMENT	\$1,146,369,265
R01856		\$41,146	\$41,146	RESEARCH AND DEVELOPMENT	\$1,146,369,265
N01830		<i>уч1,140</i>	771,170	RESEARCH AND DEVELOT WENT	Ş1,1 <del>4</del> 0,303,203
NA07SEC4690001		\$3,458	\$3,458	N/A	\$0
	\$34,255	\$1,032,571	\$1,032,571	N/A	\$0
		\$143,162	\$143,162	N/A	\$0
		\$722,588	\$722,588	N/A	\$0
NA11SEC4810002		\$293,076	\$293,076	RESEARCH AND DEVELOPMENT	\$1,146,369,265
		\$74,074	\$74,074	N/A	\$0
138138		\$20,540	\$2,482,665	N/A	\$0
		445.000	40.400.555		40
AGMT DTD 9/26/19		\$45,933	\$2,482,665	N/A RESEARCH AND DEVELOPMENT	\$0
543580-78002	\$128,337	<i>\$45,783</i> \$2,370,409	<i>\$2,482,665</i> \$2,482,665	RESEARCH AND DEVELOPMENT	\$1,146,369,265 \$1,146,369,265
	\$198,365	\$3,207,202	\$3,207,202	N/A	\$1,140,309,203
	7130,303	73,207,202	73,207,202	14/74	70
G-00745-13		\$36,102	\$294,514	RESEARCH AND DEVELOPMENT	\$1,146,369,265
PC1.0-26		\$148,944	\$294,514	RESEARCH AND DEVELOPMENT	\$1,146,369,265
TDD		¢12.410	Ć204 F44	DECEARCII AND DEVELORMENT	¢1 14C 2C0 2CE
TBD		\$12,410	\$294,514	RESEARCH AND DEVELOPMENT	\$1,146,369,265
PC1026		\$97,058	\$294,514	RESEARCH AND DEVELOPMENT	\$1,146,369,265
7 01020		\$30,087	\$30,087	RESEARCH AND DEVELOPMENT	\$1,146,369,265
	\$62,500	\$331,213	\$331,213	N/A	\$0
	\$48,000	\$307,267	\$307,267	N/A	\$0
		\$0	\$0	RESEARCH AND DEVELOPMENT	\$1,146,369,265
	\$1,240,376	\$17,046,669			
	Ć1 FF1 207	¢1 FF1 207	¢1 FF1 207	NI/A	ćo
	\$1,551,307	\$1,551,307	\$1,551,307	N/A	\$0
		\$566,269	\$566,269	N/A	\$0
3003179759		\$115,548	\$115,548	RESEARCH AND DEVELOPMENT	\$1,146,369,265
0000173703		\$384,860	\$384,860	N/A	\$0
		\$2,252	\$117,972,621	N/A	\$0
S19025_1		\$191,538	\$117,972,621	RESEARCH AND DEVELOPMENT	\$1,146,369,265
PO18-01655		\$53,685	\$117,972,621	RESEARCH AND DEVELOPMENT	\$1,146,369,265
PO19-01008		\$387,379	\$117,972,621	RESEARCH AND DEVELOPMENT	\$1,146,369,265
975057		\$20,150	\$117,972,621	RESEARCH AND DEVELOPMENT	\$1,146,369,265
ARG DTD 11/22/2019		\$60,327	\$117,972,621	RESEARCH AND DEVELOPMENT	\$1,146,369,265
CON008608		\$0	\$117,972,621	RESEARCH AND DEVELOPMENT	\$1,146,369,265
CEDI CTDC 2047 2202		¢04.640	6117 072 624	DECEARCH AND DEVELOPMENT	¢1 14C 2C0 2C5
CERI GTRC 2017-2382 141428		\$94,649 \$2.734	\$117,972,621	RESEARCH AND DEVELOPMENT	\$1,146,369,265
141428 AGT DTD MAY 27, 2017		\$2,734 \$114,999	\$117,972,621 \$117,972,621	RESEARCH AND DEVELOPMENT RESEARCH AND DEVELOPMENT	\$1,146,369,265 \$1,146,369,265
AGT DTD MAY 27, 2017 AGT DTD OCT 10, 2017		\$114,999 \$74,661	\$117,972,621	RESEARCH AND DEVELOPMENT	\$1,146,369,265
140988		\$14,667	\$117,972,621	RESEARCH AND DEVELOPMENT	\$1,146,369,265
1.0000		717,007	Y==1,312,021	DEVELOR MENT	φ±,± .0,303,203

	Federal CFDA	Additional Award Identification	Name of Funder Pass-Through
Federal Awarding Agency/Program Title	Number	(Optional)	Entity
BASIC AND APPLIED SCIENTIFIC RESEARCH	12.300		CRAFT TECH
BASIC AND APPLIED SCIENTIFIC RESEARCH	12.300		DYNETICS, INC.
BASIC AND APPLIED SCIENTIFIC RESEARCH	12.300		DYNETICS, INC.
BASIC AND APPLIED SCIENTIFIC RESEARCH	12.300		DYNETICS, INC.
BASIC AND APPLIED SCIENTIFIC RESEARCH	12.300		ENGILITY CORPORATION
BASIC AND APPLIED SCIENTIFIC RESEARCH	12.300		ENVISIONEERING, INC.
BASIC AND APPLIED SCIENTIFIC RESEARCH	12.300		FLORIDA STATE UNIVERSITY
BASIC AND APPLIED SCIENTIFIC RESEARCH	12.300		INNOVEERING, LLC
BASIC AND APPLIED SCIENTIFIC RESEARCH	12.300		JACOBS TECHNOLOGY, INC.
BASIC AND APPLIED SCIENTIFIC RESEARCH	12.300		JACOBS TECHNOLOGY, INC.
BASIC AND APPLIED SCIENTIFIC RESEARCH	12.300		LEIDOS, INC.
BASIC AND APPLIED SCIENTIFIC RESEARCH	12.300		LEIDOS, INC.
BASIC AND APPLIED SCIENTIFIC RESEARCH	12.300		
BASIC AIND APPLIED SCIENTIFIC RESEARCH	12.300		LEIDOS, INC.
BASIC AND APPLIED SCIENTIFIC RESEARCH	12.300		LUNA INNOVATIONS INCORPORATED
BASIC AND APPLIED SCIENTIFIC RESEARCH	12.300		LUNA INNOVATIONS INCORPORATED
DASIC AND ADDUCED SCIENTIFIC DESCARCIA	12 200		LUNA INNOVATIONS INCORPORATED
BASIC AND APPLIED SCIENTIFIC RESEARCH	12.300		
BASIC AND APPLIED SCIENTIFIC RESEARCH	12.300		NEC CORPORATION
	40.000		NORTHROP GRUMMAN
BASIC AND APPLIED SCIENTIFIC RESEARCH	12.300		CORPORATION
BASIC AND APPLIED SCIENTIFIC RESEARCH	12.300		PENDAR TECHNOLOGIES, LLC
BASIC AND APPLIED SCIENTIFIC RESEARCH	12.300		PHYSICAL OPTICS CORPORATION
BASIC AND APPLIED SCIENTIFIC RESEARCH	12.300		PHYSICAL SCIENCES, INC.
BASIC AND APPLIED SCIENTIFIC RESEARCH	12.300		PHYSICAL SCIENCES, INC.
BASIC AND APPLIED SCIENTIFIC RESEARCH	12.300		PRINCETON UNIVERSITY
BASIC AND APPLIED SCIENTIFIC RESEARCH	12.300		PURDUE UNIVERSITY
BASIC AND APPLIED SCIENTIFIC RESEARCH	12.300		RAYTHEON COMPANY
BASIC AND APPLIED SCIENTIFIC RESEARCH	12.300		RICE UNIVERSITY
BASIC AND APPLIED SCIENTIFIC RESEARCH	12.300		SAIC, INC.
BASIC AND APPLIED SCIENTIFIC RESEARCH	12.300		SAIC, INC.
BASIC AND APPLIED SCIENTIFIC RESEARCH	12.300		SOAR TECHNOLOGY, INC.
BASIC AND APPLIED SCIENTIFIC RESEARCH	12.300		SOAR TECHNOLOGY, INC.
BASIC AND APPLIED SCIENTIFIC RESEARCH	12.300		SOAR TECHNOLOGY, INC.
			STEALTH SOFTWARE TECHNOLOGIES,
BASIC AND APPLIED SCIENTIFIC RESEARCH	12.300		INC.
BASIC AND APPLIED SCIENTIFIC RESEARCH	12.300		STRATEGIC ANALYSIS, INC.
BASIC AND APPLIED SCIENTIFIC RESEARCH	12.300		TEKLA RESEARCH, INC.
BASIC AND APPLIED SCIENTIFIC RESEARCH	12.300		THE BOEING COMPANY
BASIC AND APPLIED SCIENTIFIC RESEARCH	12.300		TUFTS UNIVERSITY
BASIC AND APPLIED SCIENTIFIC RESEARCH	12.300		UNIVERSITY OF CALIFORNIA, SAN DIEGO
			UNIVERSITY OF CALIFORNIA, SAN
BASIC AND APPLIED SCIENTIFIC RESEARCH	12.300		DIEGO
BASIC AND APPLIED SCIENTIFIC RESEARCH	12.300		UNIVERSITY OF CENTRAL FLORIDA
BASIC AND APPLIED SCIENTIFIC RESEARCH	12.300		UNIVERSITY OF CONNECTICUT
BASIC AND APPLIED SCIENTIFIC RESEARCH	12.300		UNIVERSITY OF CONNECTICUT
BASIC AND APPLIED SCIENTIFIC RESEARCH	12.300		UNIVERSITY OF MARYLAND
BASIC AND APPLIED SCIENTIFIC RESEARCH	12.300		UNIVERSITY OF NORTH TEXAS
BASIC AND APPLIED SCIENTIFIC RESEARCH	12.300		UNIVERSITY OF NOTRE DAME
BASIC AND APPLIED SCIENTIFIC RESEARCH	12.300		UNIVERSITY OF PENNSYLVANIA
BASIC AND APPLIED SCIENTIFIC RESEARCH	12.300		UNIVERSITY OF SOUTH CAROLINA
			UNIVERSITY OF SOUTHERN
BASIC AND APPLIED SCIENTIFIC RESEARCH	12.300		CALIFORNIA UNIVERSITY OF SOUTHERN
BASIC AND APPLIED SCIENTIFIC RESEARCH	12.300		CALIFORNIA
BASIC AND APPLIED SCIENTIFIC RESEARCH	12.300		UNIVERSITY OF VIRGINIA
BASIC AND APPLIED SCIENTIFIC RESEARCH	12.300		UNIVERSITY OF WASHINGTON
BASIC AND APPLIED SCIENTIFIC RESEARCH	12.300		VIASAT, INC.
BASIC AND APPLIED SCIENTIFIC RESEARCH	12.300		ZETA ASSOCIATES, INC.
SIC AND APPLIED SCIENTIFIC RESEARCH	12.300		ZETATIOGOTATES, INC.
SCIENTIFIC RESEARCH - COMBATING WEAPONS OF MASS DESTRUCTION	12.351		EMORY UNIVERSITY
DESTRUCTION	12.331		LIVION I DIVIVENSITI

Indented and italicized award lines indicate pass-through funding.

Identifying Number	Total Assessed		Fodorel		
Assigned By Funder Pass-Through	Total Amount	Fadauul	Federal	Christian	Charten
-	Provided to	Federal	Program	Cluster	Cluster
Entity N68335-18-C-0850	Sub-Recipients	Expenditures	Total	Name RESEARCH AND DEVELOPMENT	Total
3903		\$37,380 \$200,739	\$117,972,621 \$117,972,621	RESEARCH AND DEVELOPMENT	\$1,146,369,265 \$1,146,369,265
DI-SC-18-65		\$490,965	\$117,972,621	RESEARCH AND DEVELOPMENT	\$1,146,369,265
DI-SC-19-40/TO 0001		\$3,031,073	\$117,972,621	RESEARCH AND DEVELOPMENT	\$1,146,369,265
PO-0017302		\$3,031,073	\$117,972,621	RESEARCH AND DEVELOPMENT	\$1,146,369,265
PO 19-0426		\$139,760	\$117,972,621	RESEARCH AND DEVELOPMENT	\$1,146,369,265
R02079		\$33,236	\$117,972,621	RESEARCH AND DEVELOPMENT	\$1,146,369,265
AGT DTD NOV 1, 2017		\$9,934	\$117,972,621	RESEARCH AND DEVELOPMENT	\$1,146,369,265
1172-384-15-03		\$167,244	\$117,972,621	RESEARCH AND DEVELOPMENT	\$1,146,369,265
CES-III-13-043		-\$67,794	\$117,972,621	RESEARCH AND DEVELOPMENT	\$1,146,369,265
P010217722		\$97,622	\$117,972,621	RESEARCH AND DEVELOPMENT	\$1,146,369,265
P010230959		\$103,499	\$117,972,621	RESEARCH AND DEVELOPMENT	\$1,146,369,265
P010237525		\$52,081	\$117,972,621	RESEARCH AND DEVELOPMENT	\$1,146,369,265
, 01020, 020		<i>402)001</i>	<i>\( \psi \)</i>	7,202, 11,0,7,11,0 02,722,0,71,0,2,77	<i>ψ</i> 2)2 10)303)203
29601		\$718	\$117,972,621	RESEARCH AND DEVELOPMENT	\$1,146,369,265
3602-NVY-2S/GTRI		\$60,239	\$117,972,621	RESEARCH AND DEVELOPMENT	\$1,146,369,265
AGR DTD 12/19/16		\$42,822	\$117,972,621	RESEARCH AND DEVELOPMENT	\$1,146,369,265
AGR 01/01/2020		\$79.897	\$117,972,621	RESEARCH AND DEVELOPMENT	\$1,146,369,265
71011 01/01/2020		713,031	7117,372,021	NESE/ INC. I / II V DE VEEO / IVIE I V	ψ1,140,303,203
7500159934		\$2,483,552	\$117,972,621	RESEARCH AND DEVELOPMENT	\$1,146,369,265
AGR DTD 01/01/20		\$30,000	\$117,972,621	RESEARCH AND DEVELOPMENT	\$1,146,369,265
POC#10201-GTRI		\$470,963	\$117,972,621	RESEARCH AND DEVELOPMENT	\$1,146,369,265
86042-4215-46		\$38,971	\$117,972,621	RESEARCH AND DEVELOPMENT	\$1,146,369,265
87352-4233-46		\$65,932	\$117,972,621	RESEARCH AND DEVELOPMENT	\$1,146,369,265
SUB0000364		\$125,002	\$117,972,621	RESEARCH AND DEVELOPMENT	\$1,146,369,265
13000648-032		\$2,182	\$117,972,621	RESEARCH AND DEVELOPMENT	\$1,146,369,265
4201913471		-\$338	\$117,972,621	RESEARCH AND DEVELOPMENT	\$1,146,369,265
R18684		\$171,478	\$117,972,621	RESEARCH AND DEVELOPMENT	\$1,146,369,265
P010236291		-\$1,325	\$117,972,621	RESEARCH AND DEVELOPMENT	\$1,146,369,265
P010238931		\$552,092	\$117,972,621	RESEARCH AND DEVELOPMENT	\$1,146,369,265
34208		\$43,373	\$117,972,621	RESEARCH AND DEVELOPMENT	\$1,146,369,265
SC-18-015		\$9,180	\$117,972,621	RESEARCH AND DEVELOPMENT	\$1,146,369,265
SC-19-005		\$120,926	\$117,972,621	RESEARCH AND DEVELOPMENT	\$1,146,369,265
AGREEMENT DATED 9 OCT		7120,320	7117,572,021	RESEARCH AND DEVELOT WILLY	71,140,303,203
2019		\$123,563	\$117,972,621	RESEARCH AND DEVELOPMENT	\$1,146,369,265
SA-GAT-NRL-0135-2019		\$136,891	\$117,972,621	RESEARCH AND DEVELOPMENT	\$1,146,369,265
TRI-18-007		\$1,821	\$117,972,621	RESEARCH AND DEVELOPMENT	\$1,146,369,265
1451798				RESEARCH AND DEVELOPMENT	
0NR029		\$293,431 \$183,394	\$117,972,621	RESEARCH AND DEVELOPMENT	\$1,146,369,265
UNR029		\$103,394	\$117,972,621	RESEARCH AND DEVELOPMENT	\$1,146,369,265
#108547341		\$92,652	\$117,972,621	RESEARCH AND DEVELOPMENT	\$1,146,369,265
43019109		-\$1,026	\$117,972,621	RESEARCH AND DEVELOPMENT	\$1,146,369,265
CON005059		\$19,324	\$117,972,621	RESEARCH AND DEVELOPMENT	\$1,146,369,265
176432		\$28,687	\$117,972,621	RESEARCH AND DEVELOPMENT	\$1,146,369,265
184733		\$341,791	\$117,972,621	RESEARCH AND DEVELOPMENT	\$1,146,369,265
43832-Z8995001		\$48,594	\$117,972,621	RESEARCH AND DEVELOPMENT	\$1,146,369,265
GF270701		\$10,613	\$117,972,621	RESEARCH AND DEVELOPMENT	\$1,146,369,265
208107GT		\$137,804	\$117,972,621	RESEARCH AND DEVELOPMENT	\$1,146,369,265
578186		\$149,789	\$117,972,621	RESEARCH AND DEVELOPMENT	\$1,146,369,265
18-3437		-\$14,510	\$117,972,621	RESEARCH AND DEVELOPMENT	\$1,146,369,265
		4	4		4
118062232		\$15,000	\$117,972,621	RESEARCH AND DEVELOPMENT	\$1,146,369,265
127224382		\$127,342	\$117,972,621	RESEARCH AND DEVELOPMENT	\$1,146,369,265
GG12136.159334		\$187,327	\$117,972,621	RESEARCH AND DEVELOPMENT	\$1,146,369,265
#UWSC9065		\$431,556	\$117,972,621	RESEARCH AND DEVELOPMENT	\$1,146,369,265
4208464		\$431,953	\$117,972,621	RESEARCH AND DEVELOPMENT	\$1,146,369,265
090051SC-GTARC-01		\$281,385	\$117,972,621	RESEARCH AND DEVELOPMENT	\$1,146,369,265
SSSSSISC GIANCUI	\$20,804,443	\$105,336,796	\$117,972,621	RESEARCH AND DEVELOPMENT	\$1,146,369,265
	,	+===,000,700	+ · / · · · · / · · · · · · · · ·		+ =,= .0,000,200
A166238		\$109,893	\$2,290,946	RESEARCH AND DEVELOPMENT	\$1,146,369,265

Endoral Augustine Annual December 7th	Federal CFDA	Additional Award Identification	Name of Funder Pass-Through
Federal Awarding Agency/Program Title CENTIFIC RESEARCH - COMBATING WEAPONS OF MASS DESTRUCTION	Number 12.351	(Optional)	Entity
JENTIFIC RESEARCH - COMBATING WEAPONS OF MASS DESTRUCTION	12.351		INSTITUTE OF INTERNATIONAL
DOTE LANGUAGE AND CHITUDE TRAINING CRANTS	42.257		
ROTC LANGUAGE AND CULTURE TRAINING GRANTS	12.357		EDUCATION, INC.
			INSTITUTE OF INTERNATIONAL
ROTC LANGUAGE AND CULTURE TRAINING GRANTS	12.357		EDUCATION, INC.
			INSTITUTE OF INTERNATIONAL
ROTC LANGUAGE AND CULTURE TRAINING GRANTS	12.357		EDUCATION, INC.
			INSTITUTE OF INTERNATIONAL
ROTC LANGUAGE AND CULTURE TRAINING GRANTS	12.357		EDUCATION, INC.
ILITARY CONSTRUCTION, NATIONAL GUARD	12.400		
ATIONAL GUARD MILITARY OPERATIONS AND MAINTENANCE (O&M)			
ROJECTS	12.401		
ATIONAL GUARD CHALLENGE PROGRAM	12.404		
			ALBERT EINSTEIN COLLEGE OF
MILITARY MEDICAL RESEARCH AND DEVELOPMENT	12.420		MEDICINE
			AUGUSTA BIOMEDICAL RESEARCH
MILITARY MEDICAL RESEARCH AND DEVELOPMENT	12.420		CORPORATION
MILITARY MEDICAL RESEARCH AND DEVELOPMENT	12.420		DREXEL UNIVERSITY
MILITARY MEDICAL RESEARCH AND DEVELOPMENT  MILITARY MEDICAL RESEARCH AND DEVELOPMENT	12.420		EMORY UNIVERSITY
	12.420		EMORY UNIVERSITY  EMORY UNIVERSITY
MILITARY MEDICAL RESEARCH AND DEVELOPMENT			
MILITARY MEDICAL RESEARCH AND DEVELOPMENT	12.420		GENEVA FOUNDATION
MILITARY MEDICAL RESEARCH AND DEVELOPMENT	12.420		GENEVA FOUNDATION
MILITARY MEDICAL RESEARCH AND DEVELOPMENT	12.420		MISSISSIPPI STATE UNIVERSITY
MILITARY MEDICAL RESEARCH AND DEVELOPMENT	12.420		ROCKEFELLER UNIVERSITY
MILITARY MEDICAL RESEARCH AND DEVELOPMENT	12.420		SHEPHERD CENTER
MILITARY MEDICAL RESEARCH AND DEVELOPMENT	12.420		UNIVERSITY OF ARIZONA
MILITARY MEDICAL RESEARCH AND DEVELOPMENT	12.420		UNIVERSITY OF ARKANSAS
			UNIVERSITY OF ILLINOIS AT URBANA
MILITARY MEDICAL RESEARCH AND DEVELOPMENT	12.420		CHAMPAIGN
MILITARY MEDICAL RESEARCH AND DEVELOPMENT	12.420		WAKE FOREST UNIVERSITY
ILITARY MEDICAL RESEARCH AND DEVELOPMENT	12.420		
			ADVANCED SYSTEMS &
BASIC SCIENTIFIC RESEARCH	12.431		TECHNOLOGIES, INC.
			ADVANCED SYSTEMS &
BASIC SCIENTIFIC RESEARCH	12.431		TECHNOLOGIES, INC.
B. Idio Galetti in to the See in G. 1	12,701		ADVANCED SYSTEMS &
BASIC SCIENTIFIC RESEARCH	12.431		TECHNOLOGIES, INC.
DASIC SCIENTIFIC RESEARCH	12.731		ADVANCED SYSTEMS &
BASIC SCIENTIFIC RESEARCH	12.431		
BASIC SCIENTIFIC RESEARCH	12.431		TECHNOLOGIES, INC.
D. C.	10.101		ADVANCED SYSTEMS &
BASIC SCIENTIFIC RESEARCH	12.431		TECHNOLOGIES, INC.
BASIC SCIENTIFIC RESEARCH	12.431		ATA AEROSPACE, LLC
BASIC SCIENTIFIC RESEARCH	12.431		AUTONOMOUS SOLUTIONS, INC.
BASIC SCIENTIFIC RESEARCH	12.431		CARNEGIE MELLON UNIVERSITY
BASIC SCIENTIFIC RESEARCH	12.431		CONTINUUM DYNAMICS, INC.
BASIC SCIENTIFIC RESEARCH	12.431		CORNELL UNIVERSITY
BASIC SCIENTIFIC RESEARCH	12.431		DIGITAL ANALOG INTEGRATION, INC
BASIC SCIENTIFIC RESEARCH	12.431		DIGITAL ANALOG INTEGRATION, INC
BASIC SCIENTIFIC RESEARCH	12.431		GIRD SYSTEMS, INC.
BASIC SCIENTIFIC RESEARCH	12.431		GIRD SYSTEMS, INC.
BASIC SCIENTIFIC RESEARCH	12.431		GRAF RESEARCH, LLC
BASIC SCIENTIFIC RESEARCH	12.431		GRAF RESEARCH, LLC
BASIC SCIENTIFIC RESEARCH			JACOBS TECHNOLOGY, INC.
BASIC SCIENTIFIC RESEARCH  BASIC SCIENTIFIC RESEARCH	12.431		
DASIC SCIENTIFIC RESEARCH	12.431		KAREM AIRCRAFT, INC.
			KENNESAW STATE UNIVERSITY
			RESEARCH AND SERVICE
BASIC SCIENTIFIC RESEARCH	12.431		FOUNDATION
BASIC SCIENTIFIC RESEARCH	12.431		LUNA INNOVATIONS INCORPORATE
Brisic Scientific Reservices			
BASIC SCIENTIFIC RESEARCH	12.431		METOVA FEDERAL, LLC

Indented and italicized award lines indicate pass-through funding.

Identifying Number Assigned By Funder Pass-Through	Total Amount Provided to	Federal	Federal Program	Cluster	Cluster
Entity	Sub-Recipients	Expenditures	Total	Name	Total
	\$818,512	\$2,181,053	\$2,290,946	RESEARCH AND DEVELOPMENT	\$1,146,369,265
PGO1801-GT-03-PGO-051- P021		\$86,606	\$368,009	N/A	\$0
PGO1801-GT-03-PGO-051-					
P01		\$9,721	\$368,009	N/A	\$0
PGO1801-UNG-23		\$171,476	\$368,009	N/A	\$0
PGO1801-GT-03-PGO-051- P022		¢100 206	\$368.009	RESEARCH AND DEVELORMENT	¢1 146 260 265
P022		<i>\$100,206</i> \$874,705	\$874,705	RESEARCH AND DEVELOPMENT N/A	<i>\$1,146,369,265</i> \$0
		Ş67 <del>-1</del> ,765	707-1,703	N/A	ÇÜ
		\$48,579,705	\$48,579,705	N/A	\$0
		\$16,521,910	\$16,521,910	N/A	\$0
321184		\$158,467	\$4,110,441	RESEARCH AND DEVELOPMENT	\$1,146,369,265
SUB 32372		\$19,975	\$4,110,441	RESEARCH AND DEVELOPMENT	\$1,146,369,265
W81XWH1810750		\$48,607	\$4,110,441	RESEARCH AND DEVELOPMENT	\$1,146,369,265
A083981		\$10,638	\$4,110,441	RESEARCH AND DEVELOPMENT	\$1,146,369,265
W81XWH1810526		\$2,174	\$4,110,441	RESEARCH AND DEVELOPMENT	\$1,146,369,265
S1100002 S1106501		\$53,056	\$4,110,441	RESEARCH AND DEVELOPMENT	\$1,146,369,265 \$1,146,369,265
183905.310605.01		\$161,120 \$50,793	\$4,110,441 \$4,110,441	RESEARCH AND DEVELOPMENT RESEARCH AND DEVELOPMENT	\$1,146,369,265
W81XW1710290		\$2,173	\$4,110,441	RESEARCH AND DEVELOPMENT	\$1,146,369,265
CON007436		\$21,446	\$4,110,441	RESEARCH AND DEVELOPMENT	\$1,146,369,265
W81XWH-17-1-0443		\$8,691	\$4,110,441	RESEARCH AND DEVELOPMENT	\$1,146,369,265
SA1711151		\$25,125	\$4,110,441	RESEARCH AND DEVELOPMENT	\$1,146,369,265
084199-16474		\$17,144	\$4,110,441	RESEARCH AND DEVELOPMENT	\$1,146,369,265
WFUHS 441052 ER-02		\$7,836	\$4,110,441	RESEARCH AND DEVELOPMENT	\$1,146,369,265
	\$314,147	\$3,523,196	\$4,110,441	RESEARCH AND DEVELOPMENT	\$1,146,369,265
2017-311A (WAS 2017-311) PA02		\$2,031	\$162,075,136	RESEARCH AND DEVELOPMENT	\$1,146,369,265
2017-311A PA 5		\$5,786,182	\$162,075,136	RESEARCH AND DEVELOPMENT	\$1,146,369,265
PA 03/NSC-16-0160		\$136,789	\$162,075,136	RESEARCH AND DEVELOPMENT	\$1,146,369,265
PA 04; NSC-16-0190		\$190,527	\$162,075,136	RESEARCH AND DEVELOPMENT	\$1,146,369,265
PROJECT AGREEMENT NO.: 1		\$391,391	\$162,075,136	RESEARCH AND DEVELOPMENT	\$1,146,369,265
AGT DTD OCT 13, 2017		\$30,263	\$162,075,136	RESEARCH AND DEVELOPMENT	\$1,146,369,265
AGMT DTD 19-JUN-2020		\$3,726	\$162,075,136	RESEARCH AND DEVELOPMENT	\$1,146,369,265
1130233-423485		\$109,767	\$162,075,136	RESEARCH AND DEVELOPMENT	\$1,146,369,265
PO # 19-181		\$21,138	\$162,075,136	RESEARCH AND DEVELOPMENT	\$1,146,369,265
76091-10525		\$395,858	\$162,075,136	RESEARCH AND DEVELOPMENT	\$1,146,369,265
AGMT DTD 18-NOV-2015		\$16,636	\$162,075,136	RESEARCH AND DEVELOPMENT	\$1,146,369,265
W0110V10C004		¢10.027	¢162.075.426	DECEARCH AND DEVELOPMENT	¢1 14C 2C0 2C5
W911QX19C004 42-002-1018CF40		\$16,837 \$598,389	\$162,075,136 \$162,075,136	RESEARCH AND DEVELOPMENT RESEARCH AND DEVELOPMENT	\$1,146,369,265 \$1,146,369,265
W15QKN-15-9-1004		\$82,467	\$162,075,136	RESEARCH AND DEVELOPMENT	\$1,146,369,265
GTARC136560 DTD. 7-30-		702,407	\$102,075,150	RESEARCH AND DEVELOPMENT	\$1,140,303,203
2018		\$59,188	\$162,075,136	RESEARCH AND DEVELOPMENT	\$1,146,369,265
W56KGU-18-C-0020		\$68,412	\$162,075,136	RESEARCH AND DEVELOPMENT	\$1,146,369,265
6/21/19 MEMO TO FILE		\$277	\$162,075,136	RESEARCH AND DEVELOPMENT	\$1,146,369,265
25115		\$73,662	\$162,075,136	RESEARCH AND DEVELOPMENT	\$1,146,369,265
W911NF-15-2-0107		\$8,441	\$162,075,136	RESEARCH AND DEVELOPMENT	\$1,146,369,265
3623-ARM-1T/GTARC		\$43,869	\$162,075,136	RESEARCH AND DEVELOPMENT	\$1,146,369,265
CBL-240		-\$482	\$162,075,136	RESEARCH AND DEVELOPMENT	\$1,146,369,265
AGR DTD 09/25/2017		\$4,554	\$162,075,136	RESEARCH AND DEVELOPMENT	\$1,146,369,265

	Federal CFDA	Additional Award	Name of Funder
Federal Awarding Agency/Program Title	Number	Identification (Optional)	Pass-Through Entity
			NATIONAL ADVANCED MOBILITY
BASIC SCIENTIFIC RESEARCH	12.431		CONSORTIUM
BASIC SCIENTIFIC RESEARCH	12.431		NORTH CAROLINA STATE UNIVERSITY
BASIC SCIENTIFIC RESEARCH	12.431		NORTHWESTERN UNIVERSITY
BASIC SCIENTIFIC RESEARCH	12.431		RADIANCE TECHNOLOGIES, INC.
BASIC SCIENTIFIC RESEARCH	12.431		SAIC, INC.
BASIC SCIENTIFIC RESEARCH	12.431		SCIENTIFIC RESEARCH CORPORATION
BASIC SCIENTIFIC RESEARCH	12.431		SCIENTIFIC RESEARCH CORPORATION
BASIC SCIENTIFIC RESEARCH	12.431		SCIENTIFIC RESEARCH CORPORATION
BASIC SCIENTIFIC RESEARCH	12.431		SCIENTIFIC RESEARCH CORPORATION
BASIC SCIENTIFIC RESEARCH	12.431		SIGNATURE RESEARCH, INC.
Bridge Sci. El Vill Per H25Er III 617	12.701		SOUTH CAROLINA RESEARCH
BASIC SCIENTIFIC RESEARCH	12.431		AUTHORITY
BASIC SCIENTIFIC RESEARCH	12.431		STANFORD UNIVERSITY
BASIC SCIENTIFIC RESEARCH	12.431		STEVENS INSTITUTE OF TECHNOLOGY
BASIC SCIENTIFIC RESEARCH	12.431		STEVENS INSTITUTE OF TECHNOLOGY
BASIC SCIENTIFIC RESEARCH	12.431		STEVENS INSTITUTE OF TECHNOLOGY
BASIC SCIENTIFIC RESEARCH	12.431		UNIVERSITY OF ARIZONA
			UNIVERSITY OF CALIFORNIA, LOS
BASIC SCIENTIFIC RESEARCH	12.431		ANGELES
			UNIVERSITY OF ILLINOIS AT URBANA-
BASIC SCIENTIFIC RESEARCH	12.431		CHAMPAIGN
BASIC SCIENTIFIC RESEARCH	12.431		UNIVERSITY OF PENNSYLVANIA
BASIC SCIENTIFIC RESEARCH	12.431		UNIVERSITY OF WASHINGTON
BASIC SCIENTIFIC RESEARCH	12.431		
THE LANGUAGE FLAGSHIP GRANTS TO INSTITUTIONS OF HIGHER	12.550		INSTITUTE OF INTERNATIONAL
EDUCATION THE LANGUAGE FLAGSHIP GRANTS TO INSTITUTIONS OF HIGHER	12.550		EDUCATION, INC. INSTITUTE OF INTERNATIONAL
EDUCATION	12.550		EDUCATION, INC.
THE LANGUAGE FLAGSHIP GRANTS TO INSTITUTIONS OF HIGHER	12.330		INSTITUTE OF INTERNATIONAL
EDUCATION	12.550		EDUCATION, INC.
THE LANGUAGE FLAGSHIP GRANTS TO INSTITUTIONS OF HIGHER	12.330		INSTITUTE OF INTERNATIONAL
EDUCATION	12.550		EDUCATION, INC.
THE LANGUAGE FLAGSHIP GRANTS TO INSTITUTIONS OF HIGHER			INSTITUTE OF INTERNATIONAL
EDUCATION	12.550		EDUCATION, INC.
INVITATIONAL GRANTS FOR MILITARY-CONNECTED SCHOOLS	12.557		
			MIDDLE GEORGIA REGIONAL
COMMUNITY INVESTMENT	12.600		COMMISSION
COMMUNITY ECONOMIC ADJUSTMENT ASSISTANCE FOR COMPATIBLE USE	40.640		
AND JOINT LAND USE STUDIES	12.610		
ECONOMIC ADJUSTMENT ASSISTANCE FOR STATE GOVERNMENTS	12.617		
TROOPS TO TEACHERS GRANT PROGRAM	12.620		
BASIC, APPLIED, AND ADVANCED RESEARCH IN SCIENCE AND ENGINEERING	12.630		ADMANCED RECENTRATIVE
BASIC, APPLIED, AND ADVANCED RESEARCH IN SCIENCE AND ENGINEERING	12 620		ADVANCED REGENERATIVE MANUFACTURING INSTITUTE
BASIC, APPLIED, AND ADVANCED RESEARCH IN SCIENCE AND	12.630		ALION SCIENCE AND TECHNOLOGY
ENGINEERING	12.630		CORPORATION
BASIC, APPLIED, AND ADVANCED RESEARCH IN SCIENCE AND	12.030		CONTONATION
ENGINEERING	12.630		AZIMUTH CORPORATION
BASIC, APPLIED, AND ADVANCED RESEARCH IN SCIENCE AND	12.000		
ENGINEERING	12.630		BAE SYSTEMS, INC.
BASIC, APPLIED, AND ADVANCED RESEARCH IN SCIENCE AND			., <del>.</del> .
ENGINEERING	12.630		BAE SYSTEMS, INC.

Indented and italicized award lines indicate pass-through funding.

Identifying Number Assigned By Funder Pass-Through Entity	Total Amount Provided to Sub-Recipients	Federal Expenditures	Federal Program Total	Cluster Name	Cluster Total
70-201708 T01		\$360,530	\$162,075,136	RESEARCH AND DEVELOPMENT	\$1,146,369,265
5902		\$28,229	\$162,075,136	RESEARCH AND DEVELOPMENT	\$1,146,369,265
CON010459		\$199,323	\$162,075,136	RESEARCH AND DEVELOPMENT	\$1,146,369,265
18S-1329		\$115,588	\$162,075,136	RESEARCH AND DEVELOPMENT	\$1,146,369,265
4600005751/5		\$0	\$162,075,136	RESEARCH AND DEVELOPMENT	\$1,146,369,265
AGR DATED 5/14/18		-\$132	\$162,075,136	RESEARCH AND DEVELOPMENT	\$1,146,369,265
SR20180749		\$540,803	\$162,075,136	RESEARCH AND DEVELOPMENT	\$1,146,369,265
SR20180865		\$352,230	\$162,075,136	RESEARCH AND DEVELOPMENT	\$1,146,369,265
SR20180986		\$66,853	\$162,075,136	RESEARCH AND DEVELOPMENT	\$1,146,369,265
AGR DTD 04/11/17		\$100,876	\$162,075,136	RESEARCH AND DEVELOPMENT	\$1,146,369,265
2017-311 PROJECT					
AGREEMENT 04		-\$26,589	\$162,075,136	RESEARCH AND DEVELOPMENT	\$1,146,369,265
#61892934-130810		\$233,698	\$162,075,136	RESEARCH AND DEVELOPMENT	\$1,146,369,265
#2102942-01		\$79,482	\$162,075,136	RESEARCH AND DEVELOPMENT	\$1,146,369,265
2102929-02; WRT-1002		\$12,731	\$162,075,136	RESEARCH AND DEVELOPMENT	\$1,146,369,265
2102960-01		\$149,939	\$162,075,136	RESEARCH AND DEVELOPMENT	\$1,146,369,265
530518		\$39,604	\$162,075,136	RESEARCH AND DEVELOPMENT	\$1,146,369,265
1000GSA785		\$183,518	\$162,075,136	RESEARCH AND DEVELOPMENT	\$1,146,369,265
078122-17266		\$119,025	\$162,075,136	RESEARCH AND DEVELOPMENT	\$1,146,369,265
572622		\$847,753	\$162,075,136	RESEARCH AND DEVELOPMENT	\$1,146,369,265
UWSC7915 P.O. # BPO					
3109		\$10,993	\$162,075,136	RESEARCH AND DEVELOPMENT	\$1,146,369,265
	\$21,425,768	\$150,620,760	\$162,075,136	RESEARCH AND DEVELOPMENT	\$1,146,369,265
0054UGA11		\$24,060	\$752,550	RESEARCH AND DEVELOPMENT	\$1,146,369,265
0054-UGA-11-AM-280-P05		\$756	\$752,550	RESEARCH AND DEVELOPMENT	\$1,146,369,265
0054UGA11P	\$55,925	\$446,101	\$752,550	RESEARCH AND DEVELOPMENT	\$1,146,369,265
0054 UNG 46 CUN 200		6262.274	ć752.550	DECEARCH AND DEVELOPMENT	Ć4 44C 2CO 2CE
0054-UNG-16-CHN-280		\$263,374	\$752,550	RESEARCH AND DEVELOPMENT	\$1,146,369,265
SIOIE0001200001		\$18,259	\$752,550	RESEARCH AND DEVELOPMENT	\$1,146,369,265
		\$26,915	\$26,915	RESEARCH AND DEVELOPMENT	\$1,146,369,265
RMGRC0000992101		\$26,949	\$26,949	RESEARCH AND DEVELOPMENT	\$1,146,369,265
		\$533,161	\$533,161	N/A	\$0
		\$13,142	\$13,142	N/A N/A	\$0 \$0
	\$219,258	\$219,258	\$219,258	N/A	\$0
	<b>7213,230</b>	ŲZ13,230	ŲZ13,230	1477	Ç.
		\$713,588	\$123,701,450	N/A	\$0
T0170 SUB1148651-001 TO NO.		\$8,326	\$123,701,450	RESEARCH AND DEVELOPMENT	\$1,146,369,265
001		\$255,429	\$123,701,450	RESEARCH AND DEVELOPMENT	\$1,146,369,265
AWARD_CONTRACT_LINE-3-		,	4		4
16022		\$74,896	\$123,701,450	RESEARCH AND DEVELOPMENT	\$1,146,369,265
1017356		\$589,291	\$123,701,450	RESEARCH AND DEVELOPMENT	\$1,146,369,265
992051		\$29,510	\$123,701,450	RESEARCH AND DEVELOPMENT	\$1,146,369,265

Federal Awarding Agency/Program Title	Federal CFDA Number	Additional Award Identification (Optional)	Name of Funder Pass-Through Entity
BASIC, APPLIED, AND ADVANCED RESEARCH IN SCIENCE AND		(Optional)	CALIFORNIA INSTITUTE OF
ENGINEERING	12.630		TECHNOLOGY
BASIC, APPLIED, AND ADVANCED RESEARCH IN SCIENCE AND			
ENGINEERING	12.630		CFD RESEARCH CORPORATION
BASIC, APPLIED, AND ADVANCED RESEARCH IN SCIENCE AND			
ENGINEERING	12.630		CFD RESEARCH CORPORATION
BASIC, APPLIED, AND ADVANCED RESEARCH IN SCIENCE AND			
ENGINEERING	12.630		CHARLES RIVER ANALYTICS, INC.
BASIC, APPLIED, AND ADVANCED RESEARCH IN SCIENCE AND			
ENGINEERING	12.630		CHARLES RIVER ANALYTICS, INC.
BASIC, APPLIED, AND ADVANCED RESEARCH IN SCIENCE AND	42.620		COLUMN AFROSRACE
ENGINEERING	12.630		COLLINS AEROSPACE
BASIC, APPLIED, AND ADVANCED RESEARCH IN SCIENCE AND	12.620		DUVELIMINERCITY
ENGINEERING  BASIC, APPLIED, AND ADVANCED RESEARCH IN SCIENCE AND	12.630		DUKE UNIVERSITY
ENGINEERING	12.630		DYNETICS, INC.
BASIC, APPLIED, AND ADVANCED RESEARCH IN SCIENCE AND	12.030		DTNETICS, INC.
ENGINEERING	12.630		DYNETICS, INC.
BASIC, APPLIED, AND ADVANCED RESEARCH IN SCIENCE AND	12.030		DINETICS, INC.
ENGINEERING	12.630		DYNETICS, INC.
BASIC, APPLIED, AND ADVANCED RESEARCH IN SCIENCE AND			
ENGINEERING	12.630		DYNETICS, INC.
BASIC, APPLIED, AND ADVANCED RESEARCH IN SCIENCE AND			•
ENGINEERING	12.630		DYNETICS, INC.
BASIC, APPLIED, AND ADVANCED RESEARCH IN SCIENCE AND			
ENGINEERING	12.630		DYNETICS, INC.
BASIC, APPLIED, AND ADVANCED RESEARCH IN SCIENCE AND			
ENGINEERING	12.630		DYNETICS, INC.
BASIC, APPLIED, AND ADVANCED RESEARCH IN SCIENCE AND			
ENGINEERING	12.630		DYNETICS, INC.
BASIC, APPLIED, AND ADVANCED RESEARCH IN SCIENCE AND	42.522		D.W.57100 W.O
ENGINEERING	12.630		DYNETICS, INC.
BASIC, APPLIED, AND ADVANCED RESEARCH IN SCIENCE AND ENGINEERING	12.630		DVNETICS INC
BASIC, APPLIED, AND ADVANCED RESEARCH IN SCIENCE AND	12.030		DYNETICS, INC.
ENGINEERING	12.630		DYNETICS, INC.
BASIC, APPLIED, AND ADVANCED RESEARCH IN SCIENCE AND	12.030		DINETICS, IIVC.
ENGINEERING	12.630		DYNETICS, INC.
BASIC, APPLIED, AND ADVANCED RESEARCH IN SCIENCE AND			<b>__</b>
ENGINEERING	12.630		DYNETICS, INC.
BASIC, APPLIED, AND ADVANCED RESEARCH IN SCIENCE AND			
ENGINEERING	12.630		DYNETICS, INC.
BASIC, APPLIED, AND ADVANCED RESEARCH IN SCIENCE AND			
ENGINEERING	12.630		DYNETICS, INC.
BASIC, APPLIED, AND ADVANCED RESEARCH IN SCIENCE AND			
ENGINEERING	12.630		EMORY UNIVERSITY
BASIC, APPLIED, AND ADVANCED RESEARCH IN SCIENCE AND			
ENGINEERING	12.630		EXCET, INC.
BASIC, APPLIED, AND ADVANCED RESEARCH IN SCIENCE AND	42.620		EVCET INC
ENGINEERING  PASIC APPLIED AND ADVANCED RESEARCH IN SCIENCE AND	12.630		EXCET, INC.
BASIC, APPLIED, AND ADVANCED RESEARCH IN SCIENCE AND ENGINEERING	12.630		FLORIDA A&M UNIVERSITY
ENGINEERING	12.030		GEORGIA SOUTHERN UNIVERSITY
BASIC, APPLIED, AND ADVANCED RESEARCH IN SCIENCE AND			RESEARCH AND SERVICE
ENGINEERING	12.630		FOUNDATION, INC.
BASIC, APPLIED, AND ADVANCED RESEARCH IN SCIENCE AND			
ENGINEERING	12.630		HARRIS CORPORATION
BASIC, APPLIED, AND ADVANCED RESEARCH IN SCIENCE AND			
ENGINEERING	12.630		HONEYWELL INTERNATIONAL, INC.
BASIC, APPLIED, AND ADVANCED RESEARCH IN SCIENCE AND			
ENGINEERING	12.630		HONEYWELL INTERNATIONAL, INC.
BASIC, APPLIED, AND ADVANCED RESEARCH IN SCIENCE AND			
ENGINEERING	12.630		INTEL CORPORATION

Indented and italicized award lines indicate pass-through funding.

Identifying Number Assigned By Funder Pass-Through Entity	Total Amount Provided to Sub-Recipients	Federal Expenditures	Federal Program Total	Cluster Name	Cluster Total
S404649		\$59,335	\$123,701,450	RESEARCH AND DEVELOPMENT	\$1,146,369,265
20180196		\$50,919	\$123,701,450	RESEARCH AND DEVELOPMENT	\$1,146,369,265
9373		\$120,727	\$123,701,450	RESEARCH AND DEVELOPMENT	\$1,146,369,265
140D0419C0048		\$86,270	\$123,701,450	RESEARCH AND DEVELOPMENT	\$1,146,369,265
56038		\$330,325	\$123,701,450	RESEARCH AND DEVELOPMENT	\$1,146,369,265
PO 4507393359		\$67,171	\$123,701,450	RESEARCH AND DEVELOPMENT	\$1,146,369,265
313-0639		\$123,520	\$123,701,450	RESEARCH AND DEVELOPMENT	\$1,146,369,265
DI-SC-15-05 TASK ORDER NO 06		\$37,114	\$123,701,450	RESEARCH AND DEVELOPMENT	\$1,146,369,265
DI-SC-15-05 TASK ORDER NO 08		\$100,672	\$123,701,450	RESEARCH AND DEVELOPMENT	\$1,146,369,265
DI-SC-15-05 TO 09		\$73,987	\$123,701,450	RESEARCH AND DEVELOPMENT	\$1,146,369,265
DI-SC-15-05 TO 10		\$286,116	\$123,701,450	RESEARCH AND DEVELOPMENT	\$1,146,369,265
DI-SC-15-05 TO 11		\$303,610	\$123,701,450	RESEARCH AND DEVELOPMENT	\$1,146,369,265
DI-SC-15-05 TO4		\$331,573	\$123,701,450	RESEARCH AND DEVELOPMENT	\$1,146,369,265
DI-SC-15-05/TO7		\$129,654	\$123,701,450	RESEARCH AND DEVELOPMENT	\$1,146,369,265
DI-SC-16-01 TASK ORDER 81		\$5,348	\$123,701,450	RESEARCH AND DEVELOPMENT	\$1,146,369,265
DI-SC-16-01 TO 117		\$52,753	\$123,701,450	RESEARCH AND DEVELOPMENT	\$1,146,369,265
DI-SC-16-01 TO 128		\$233,445	\$123,701,450	RESEARCH AND DEVELOPMENT	\$1,146,369,265
DI-SC-16-01 TO 129		\$138,525	\$123,701,450	RESEARCH AND DEVELOPMENT	\$1,146,369,265
DI-SC-16-01/TO 146		\$80,239	\$123,701,450	RESEARCH AND DEVELOPMENT	\$1,146,369,265
DI-SC-16-01/TO 161		\$507,852	\$123,701,450	RESEARCH AND DEVELOPMENT	\$1,146,369,265
PO SB80027		\$4,958	\$123,701,450	RESEARCH AND DEVELOPMENT	\$1,146,369,265
SB800038		\$1,466	\$123,701,450	RESEARCH AND DEVELOPMENT	\$1,146,369,265
T803614		-\$3,652	\$123,701,450	RESEARCH AND DEVELOPMENT	\$1,146,369,265
8071		\$70,168	\$123,701,450	RESEARCH AND DEVELOPMENT	\$1,146,369,265
PO 7607		\$1	\$123,701,450	RESEARCH AND DEVELOPMENT	\$1,146,369,265
C-5050		\$6,992	\$123,701,450	RESEARCH AND DEVELOPMENT	\$1,146,369,265
63828383-6	\$21,370	\$63,597	\$123,701,450	RESEARCH AND DEVELOPMENT	\$1,146,369,265
PO A000502775		\$335,408	\$123,701,450	RESEARCH AND DEVELOPMENT	\$1,146,369,265
3501700183E		-\$729	\$123,701,450	RESEARCH AND DEVELOPMENT	\$1,146,369,265
3501701149E		-\$1,474	\$123,701,450	RESEARCH AND DEVELOPMENT	\$1,146,369,265
CW2051835		\$40,374	\$123,701,450	RESEARCH AND DEVELOPMENT	\$1,146,369,265

Federal Awarding Agency/Program Title	Federal CFDA Number	Additional Award Identification (Optional)	Name of Funder Pass-Through Entity
BASIC, APPLIED, AND ADVANCED RESEARCH IN SCIENCE AND		(Optional)	2,
ENGINEERING BASIC, APPLIED, AND ADVANCED RESEARCH IN SCIENCE AND	12.630		INTELLIGENT AUTOMATION, INC.
ENGINEERING	12.630		JACOBS TECHNOLOGY, INC.
BASIC, APPLIED, AND ADVANCED RESEARCH IN SCIENCE AND ENGINEERING	12.630		JACOBS TECHNOLOGY, INC.
BASIC, APPLIED, AND ADVANCED RESEARCH IN SCIENCE AND ENGINEERING	12.630		LEIDOS, INC.
BASIC, APPLIED, AND ADVANCED RESEARCH IN SCIENCE AND ENGINEERING	12.630		LEIDOS, INC.
BASIC, APPLIED, AND ADVANCED RESEARCH IN SCIENCE AND ENGINEERING	12.630		LOCKHEED MARTIN CORPORATIO
BASIC, APPLIED, AND ADVANCED RESEARCH IN SCIENCE AND ENGINEERING	12.630		MACAULAY-BROWN, INC.
BASIC, APPLIED, AND ADVANCED RESEARCH IN SCIENCE AND			,
ENGINEERING BASIC, APPLIED, AND ADVANCED RESEARCH IN SCIENCE AND	12.630		MICROSEMI CORPORATION
ENGINEERING	12.630		MORSECORP, INC.
BASIC, APPLIED, AND ADVANCED RESEARCH IN SCIENCE AND ENGINEERING	12.630		NATIONAL SCIENCE TEACHERS ASSOCIATION
BASIC, APPLIED, AND ADVANCED RESEARCH IN SCIENCE AND ENGINEERING	12.630		NORTHROP GRUMMAN CORPORATION
BASIC, APPLIED, AND ADVANCED RESEARCH IN SCIENCE AND			
ENGINEERING BASIC, APPLIED, AND ADVANCED RESEARCH IN SCIENCE AND	12.630		NORTHWESTERN UNIVERSITY NOVATEUR RESEARCH SOLUTION
ENGINEERING BASIC, APPLIED, AND ADVANCED RESEARCH IN SCIENCE AND	12.630		LLC
ENGINEERING BASIC, APPLIED, AND ADVANCED RESEARCH IN SCIENCE AND	12.630		OCEUS NETWORKS, INC.
ENGINEERING	12.630		OHIO STATE UNIVERSITY
BASIC, APPLIED, AND ADVANCED RESEARCH IN SCIENCE AND ENGINEERING	12.630		OPTISYS
BASIC, APPLIED, AND ADVANCED RESEARCH IN SCIENCE AND ENGINEERING	12.630		PHOSPHORTECH CORPORATION
BASIC, APPLIED, AND ADVANCED RESEARCH IN SCIENCE AND ENGINEERING	12.630		PHOSPHORTECH CORPORATION
BASIC, APPLIED, AND ADVANCED RESEARCH IN SCIENCE AND ENGINEERING	12.630		PHYSICAL SCIENCES, INC.
BASIC, APPLIED, AND ADVANCED RESEARCH IN SCIENCE AND ENGINEERING	12.630		PHYSICAL SCIENCES, INC.
BASIC, APPLIED, AND ADVANCED RESEARCH IN SCIENCE AND ENGINEERING	12.630		POLY-ORTH INTERNATIONAL
BASIC, APPLIED, AND ADVANCED RESEARCH IN SCIENCE AND ENGINEERING	12.630		QUANTITECH, INC.
ENGINEERING  ENGINEERING			
BASIC, APPLIED, AND ADVANCED RESEARCH IN SCIENCE AND	12.630		RICE UNIVERSITY
ENGINEERING BASIC, APPLIED, AND ADVANCED RESEARCH IN SCIENCE AND	12.630		SIEMENS CORPORATION
ENGINEERING BASIC, APPLIED, AND ADVANCED RESEARCH IN SCIENCE AND	12.630		SMARTRONIX, INC.
ENGINEERING BASIC, APPLIED, AND ADVANCED RESEARCH IN SCIENCE AND	12.630		SPACE DYNAMICS LABORATORY
ENGINEERING BASIC, APPLIED, AND ADVANCED RESEARCH IN SCIENCE AND	12.630		SPACE DYNAMICS LABORATORY
ENGINEERING BASIC, APPLIED, AND ADVANCED RESEARCH IN SCIENCE AND	12.630		SPACEWORKS ENTERPRISES, INC
ENGINEERING	12.630		STEVENS INSTITUTE OF TECHNOLO
BASIC, APPLIED, AND ADVANCED RESEARCH IN SCIENCE AND ENGINEERING	12.630		STEVENS INSTITUTE OF TECHNOLO
BASIC, APPLIED, AND ADVANCED RESEARCH IN SCIENCE AND ENGINEERING	12.630		SYSTEM HIGH CORPORATION
BASIC, APPLIED, AND ADVANCED RESEARCH IN SCIENCE AND ENGINEERING	12.630		SYSTEMS ENGINEERING RESEARC CENTER

Indented and italicized award lines indicate pass-through funding.

Identifying Number Assigned By Funder Pass-Through Entity	Total Amount Provided to Sub-Recipients	Federal Expenditures	Federal Program Total	Cluster Name	Cluster Total
2509-1		\$1,062,761	\$123,701,450	RESEARCH AND DEVELOPMENT	\$1,146,369,265
1153-01-01-06		\$12,523	\$123,701,450	RESEARCH AND DEVELOPMENT	\$1,146,369,265
1153-01-02-06		\$485,414	\$123,701,450	RESEARCH AND DEVELOPMENT	\$1,146,369,265
P010170252-1		\$741	\$123,701,450	RESEARCH AND DEVELOPMENT	\$1,146,369,265
P010192863		\$1,591,623	\$123,701,450	RESEARCH AND DEVELOPMENT	\$1,146,369,265
4103970772		\$17,892	\$123,701,450	RESEARCH AND DEVELOPMENT	\$1,146,369,265
DSC2134-01		\$105,684	\$123,701,450	RESEARCH AND DEVELOPMENT	\$1,146,369,265
PB92205BV		\$42,137	\$123,701,450	RESEARCH AND DEVELOPMENT	\$1,146,369,265
ICARUS-3-01		\$90,054	\$123,701,450	RESEARCH AND DEVELOPMENT	\$1,146,369,265
20-871-010		\$20,880	\$123,701,450	RESEARCH AND DEVELOPMENT	\$1,146,369,265
8140000981		\$64,077	\$123,701,450	RESEARCH AND DEVELOPMENT	\$1,146,369,265
60053553GEOR		\$9,642	\$123,701,450	RESEARCH AND DEVELOPMENT	\$1,146,369,265
SUBK-NGA172-003		\$60,178	\$123,701,450	RESEARCH AND DEVELOPMENT	\$1,146,369,265
P100		-\$5,100	\$123,701,450	RESEARCH AND DEVELOPMENT	\$1,146,369,265
60063184 (FORMERLY 60057838)		\$63	\$123,701,450	RESEARCH AND DEVELOPMENT	\$1,146,369,265
AGR NOVEMBER 11, 2019		\$3,132	\$123,701,450	RESEARCH AND DEVELOPMENT	\$1,146,369,265
AGE DTD 03/10/16		\$16,510	\$123,701,450	RESEARCH AND DEVELOPMENT	\$1,146,369,265
AGR DTD 8/4/2017		\$227,109	\$123,701,450	RESEARCH AND DEVELOPMENT	\$1,146,369,265
10-02931		\$6,094	\$123,701,450	RESEARCH AND DEVELOPMENT	\$1,146,369,265
PO 10-04345		\$18,281	\$123,701,450	RESEARCH AND DEVELOPMENT	\$1,146,369,265
AGRMT DTD 12/23/16		\$10,322	\$123,701,450	RESEARCH AND DEVELOPMENT	\$1,146,369,265
47QFSA18F0005		\$48	\$123,701,450	RESEARCH AND DEVELOPMENT	\$1,146,369,265
R1A601		\$36,650	\$123,701,450	RESEARCH AND DEVELOPMENT	\$1,146,369,265
GRP122-01		\$57,876	\$123,701,450	RESEARCH AND DEVELOPMENT	\$1,146,369,265
17R14S, TASK ORDER #01		\$456,974	\$123,701,450	RESEARCH AND DEVELOPMENT	\$1,146,369,265
CP0049402		\$1,096	\$123,701,450	RESEARCH AND DEVELOPMENT	\$1,146,369,265
CP0053206		\$16,162	\$123,701,450	RESEARCH AND DEVELOPMENT	\$1,146,369,265
AGT DTD APR 9, 2018		\$1	\$123,701,450	RESEARCH AND DEVELOPMENT	\$1,146,369,265
2102876-02		\$15,985	\$123,701,450	RESEARCH AND DEVELOPMENT	\$1,146,369,265
2102962-01; WRT 1012		\$262,435	\$123,701,450	RESEARCH AND DEVELOPMENT	\$1,146,369,265
56133		\$25,464	\$123,701,450	RESEARCH AND DEVELOPMENT	\$1,146,369,265
2102961-01		\$6,165	\$123,701,450	RESEARCH AND DEVELOPMENT	\$1,146,369,265

Federal Awarding Agency/Program Title	Federal CFDA Number	Additional Award Identification (Optional)	Name of Funder Pass-Through Entity
BASIC, APPLIED, AND ADVANCED RESEARCH IN SCIENCE AND		( - p )	
ENGINEERING	12.630		TETRA TECH, INC.
BASIC, APPLIED, AND ADVANCED RESEARCH IN SCIENCE AND ENGINEERING	12.630		THE CHARLES STARK DRAPER LABORATORY, INC.
BASIC, APPLIED, AND ADVANCED RESEARCH IN SCIENCE AND			THE CHARLES STARK DRAPER
ENGINEERING	12.630		LABORATORY, INC.
BASIC, APPLIED, AND ADVANCED RESEARCH IN SCIENCE AND	12 620		UNIVERSITY OF CALIFORNIA
ENGINEERING BASIC, APPLIED, AND ADVANCED RESEARCH IN SCIENCE AND	12.630		UNIVERSITY OF ILLINOIS AT URBANA
ENGINEERING	12.630		CHAMPAIGN
BASIC, APPLIED, AND ADVANCED RESEARCH IN SCIENCE AND ENGINEERING	12.630		UNIVERSITY OF MICHIGAN
BASIC, APPLIED, AND ADVANCED RESEARCH IN SCIENCE AND			
ENGINEERING	12.630		UNIVERSITY OF NOTRE DAME
BASIC, APPLIED, AND ADVANCED RESEARCH IN SCIENCE AND			
ENGINEERING	12.630		UNIVERSITY OF NOTRE DAME
BASIC, APPLIED, AND ADVANCED RESEARCH IN SCIENCE AND ENGINEERING	12.630		UNIVERSITY OF NOTRE DAME
BASIC, APPLIED, AND ADVANCED RESEARCH IN SCIENCE AND	12.030		ONIVERSITI OF NOTICE DAME
ENGINEERING	12.630		UNIVERSITY OF NOTRE DAME
BASIC, APPLIED, AND ADVANCED RESEARCH IN SCIENCE AND			
ENGINEERING	12.630		UNIVERSITY OF NOTRE DAME
BASIC, APPLIED, AND ADVANCED RESEARCH IN SCIENCE AND	42.620		UNIVERSITY OF DENINGY VANIA
ENGINEERING  BASIC, APPLIED, AND ADVANCED RESEARCH IN SCIENCE AND	12.630		UNIVERSITY OF PENNSYLVANIA
ENGINEERING	12.630		UNIVERSITY OF PENNSYLVANIA
BASIC, APPLIED, AND ADVANCED RESEARCH IN SCIENCE AND	12.030		CHIVENSHIP OF PERMISTERNIUM
ENGINEERING	12.630		WEST COAST SOLUTIONS
BASIC, APPLIED, AND ADVANCED RESEARCH IN SCIENCE AND			
ENGINEERING	12.630		WEST COAST SOLUTIONS
ASIC, APPLIED, AND ADVANCED RESEARCH IN SCIENCE AND ENGINEERING	3 12.630		
ISIC, AFFEIED, AND ADVANCED RESEARCH IN SCIENCE AND ENGINEERING	3 12.030		GEORGIA SOUTHERN UNIVERSITY
			RESEARCH AND SERVICE
LEGACY RESOURCE MANAGEMENT PROGRAM	12.632		FOUNDATION, INC.
			SOUTHWESTERN OHIO COUNCIL FO
AIR FORCE DEFENSE RESEARCH SCIENCES PROGRAM	12.800		HIGHER EDUCATION
R FORCE DEFENSE RESEARCH SCIENCES PROGRAM	12.800		ALION SCIENCE AND TECHNOLOGY
AIR FORCE DEFENSE RESEARCH SCIENCES PROGRAM	12.800		CORPORATION
			ALTAMIRA TECHNOLOGIES
AIR FORCE DEFENSE RESEARCH SCIENCES PROGRAM	12.800		CORPORATION
AIR FORCE DEFENSE RESEARCH SCIENCES PROGRAM	12.800		APPLIED RESEARCH SOLUTIONS
AIR FORCE DEFENSE RESEARCH SCIENCES PROGRAM	12.800		ATC MATERIALS
AIR FORCE DEFENSE RESEARCH SCIENCES PROGRAM	12.800		ATC MATERIALS
AIR FORCE DEFENSE RESEARCH SCIENCES PROGRAM	12.800		AURA TECHNOLOGIES, LLC
AIR FORCE DEFENSE RESEARCH SCIENCES PROGRAM	12.800		BAE SYSTEMS, INC. BINGHAMTON UNIVERSITY, STATE
AIR FORCE DEFENSE RESEARCH SCIENCES PROGRAM	12.800		UNIVERSITY OF NEW YORK
			BINGHAMTON UNIVERSITY, STATE
AIR FORCE DEFENSE RESEARCH SCIENCES PROGRAM	12.800		UNIVERSITY OF NEW YORK
			BINGHAMTON UNIVERSITY, STATE
AIR FORCE DEFENSE RESEARCH SCIENCES PROGRAM	12.800		UNIVERSITY OF NEW YORK
AIR FORCE DEFENSE RESEARCH SCIENCES PROGRAM	12.800		BINGHAMTON UNIVERSITY, STATE UNIVERSITY OF NEW YORK
AIN FORCE DEL ENSE RESEARCH SCIENCES PROGRAM	12.000		BINGHAMTON UNIVERSITY, STATE
AIR FORCE DEFENSE RESEARCH SCIENCES PROGRAM	12.800		UNIVERSITY OF NEW YORK
	12.800		BOOZ ALLEN HAMILTON, INC.
AIR FORCE DEFENSE RESEARCH SCIENCES PROGRAM			
AIR FORCE DEFENSE RESEARCH SCIENCES PROGRAM AIR FORCE DEFENSE RESEARCH SCIENCES PROGRAM	12.800		BOOZ ALLEN HAMILTON, INC.
AIR FORCE DEFENSE RESEARCH SCIENCES PROGRAM			CLARKSON AEROSPACE
	12.800 12.800 12.800		

Indented and italicized award lines indicate pass-through funding.

Identifying Number Assigned By Funder Pass-Through Entity	Total Amount Provided to Sub-Recipients	Federal Expenditures	Federal Program Total	Cluster Name	Cluster Total
AID-OAA I-14-00068/TO-16- 00016		\$326,052	\$123,701,450	RESEARCH AND DEVELOPMENT	\$1,146,369,265
00010		\$320,032	\$123,701,430	NESEANCH AIND DEVELOPMENT	\$1,140,303,203
SC001-000000001284		\$25,939	\$123,701,450	RESEARCH AND DEVELOPMENT	\$1,146,369,265
SC001-0000001318		\$96,139	\$123,701,450	RESEARCH AND DEVELOPMENT	\$1,146,369,265
10037		\$157,454	\$123,701,450	RESEARCH AND DEVELOPMENT	\$1,146,369,265
096363-17536		\$151,881	\$123,701,450	RESEARCH AND DEVELOPMENT	\$1,146,369,265
SUBK00011571		\$320,557	\$123,701,450	RESEARCH AND DEVELOPMENT	\$1,146,369,265
#203278GT-BAKIR		\$277,110	\$123,701,450	RESEARCH AND DEVELOPMENT	\$1,146,369,265
#203278GT-YU		\$400,336	\$123,701,450	RESEARCH AND DEVELOPMENT	\$1,146,369,265
203278GT-KHAN		\$241,113	\$123,701,450	RESEARCH AND DEVELOPMENT	\$1,146,369,265
203278GT-NAEEMI		\$270,791	\$123,701,450	RESEARCH AND DEVELOPMENT	\$1,146,369,265
203278GT-RAYCHOWDHURY		\$628,297	\$123,701,450	RESEARCH AND DEVELOPMENT	\$1,146,369,265
#576905		\$152,968	\$123,701,450	RESEARCH AND DEVELOPMENT	\$1,146,369,265
575015		\$39,890	\$123,701,450	RESEARCH AND DEVELOPMENT	\$1,146,369,265
140208		\$139,859	\$123,701,450	RESEARCH AND DEVELOPMENT	\$1,146,369,265
AGR DTD 4-20-18				RESEARCH AND DEVELOPMENT	
AGR DID 4-20-18		\$3,122	\$123,701,450	RESEARCH AND DEVELOPMENT	\$1,146,369,265
	\$5,363,889	\$110,443,765	\$123,701,450	RESEARCH AND DEVELOPMENT	\$1,146,369,265
63828383-7		\$24,457	\$24,457	RESEARCH AND DEVELOPMENT	\$1,146,369,265
RY9-GA-19-5-AFRL21		\$3,434	\$188,455,232	N/A	\$0
N19-GA-19-3-AFNL21		\$20,966	\$188,455,232	N/A	\$0
SUB1148651-002		\$210,863	\$188,455,232	RESEARCH AND DEVELOPMENT	\$1,146,369,265
		7-2-7-000	7-20, 100,-00		7-/- 10/000/-00
13025_001-GTRI		\$214,891	\$188,455,232	RESEARCH AND DEVELOPMENT	\$1,146,369,265
115 69361		\$80,930 \$7,985	\$188,455,232 \$188,455,232	RESEARCH AND DEVELOPMENT RESEARCH AND DEVELOPMENT	\$1,146,369,265 \$1,146,369,265
AGMT DTD 11-08-2019		\$57,698	\$188,455,232	RESEARCH AND DEVELOPMENT	\$1,146,369,265
AGR DTD 11/14/17		-\$2,886	\$188,455,232	RESEARCH AND DEVELOPMENT	\$1,146,369,265
994129		\$9,107	\$188,455,232	RESEARCH AND DEVELOPMENT	\$1,146,369,265
		, - , -	,,, -		, , ,,,,,,,,
77723/1138629		-\$130	\$188,455,232	RESEARCH AND DEVELOPMENT	\$1,146,369,265
81628/1147215-2		\$47,083	\$188,455,232	RESEARCH AND DEVELOPMENT	\$1,146,369,265
85442		\$196,021	\$188,455,232	RESEARCH AND DEVELOPMENT	\$1,146,369,265
87545/1160002		\$400	\$188,455,232	RESEARCH AND DEVELOPMENT	\$1,146,369,265
AWARD_CONTRACT_LINE-3-		<i>ϕ</i> .00	,, .00,232	327220	7 = , = .0,000,200
18232		\$118,091	\$188,455,232	RESEARCH AND DEVELOPMENT	\$1,146,369,265
106445SB18		\$85,054	\$188,455,232	RESEARCH AND DEVELOPMENT	\$1,146,369,265
106445SB18/TO 3		\$767,129	\$188,455,232	RESEARCH AND DEVELOPMENT	\$1,146,369,265
42 67700 00 00		4-	¢400 455 005	DECEARCH AND DESIGNATION	44 446 202 2==
13-S7700-02-C2		\$0	\$188,455,232	RESEARCH AND DEVELOPMENT	\$1,146,369,265
89102-11265		\$165,834	\$188,455,232	RESEARCH AND DEVELOPMENT	\$1,146,369,265
FA8650-18-P-5047		-\$78	\$188,455,232	RESEARCH AND DEVELOPMENT	\$1,146,369,265

Federal Awarding Agency/Program Title	Federal CFDA Number	Additional Award Identification (Optional)	Name of Funder Pass-Through Entity
reactar Awarding Agency/Trogram Trac	Number	(Ориони)	ENGINEERING RESEARCH & ANALYSIS
AIR FORCE DEFENSE RESEARCH SCIENCES PROGRAM	12.800		COMPANY
AIR FORCE DEFENSE RESEARCH SCIENCES PROGRAM	12.800		FLEXTECH ALLIANCE, INC.
AIR FORCE DEFENSE RESEARCH SCIENCES PROGRAM	12.800		FLORIDA INSTITUTE OF TECHNOLOGY
ALD FORCE DEFENCE RECEARCH COUNTER DROODANA	12.000		FLORIDA INTERNATIONAL
AIR FORCE DEFENSE RESEARCH SCIENCES PROGRAM	12.800		UNIVERSITY FLORIDA INTERNATIONAL
AIR FORCE DEFENSE RESEARCH SCIENCES PROGRAM	12.800		UNIVERSITY
			GLOBAL TECHNOLOGY CONNECTION,
AIR FORCE DEFENSE RESEARCH SCIENCES PROGRAM	12.800		INC.
			HEWLETT PACKARD ENTERPRISE
AIR FORCE DEFENSE RESEARCH SCIENCES PROGRAM	12.800		DEVELOPMENT LP
AIR FORCE DEFENSE RESEARCH SCIENCES PROGRAM	12.800		INFOSCITEX CORPORATION
IIR FORCE DEFENSE RESEARCH SCIENCES PROGRAM  IIR FORCE DEFENSE RESEARCH SCIENCES PROGRAM	12.800 12.800		INFOSCITEX CORPORATION INFOSCITEX CORPORATION
IN FORCE DEFENSE RESEARCH SCIENCES FROGRAM	12.800		INNOVATIVE ADVANCED MATERIALS,
NIR FORCE DEFENSE RESEARCH SCIENCES PROGRAM	12.800		INC.
			INNOVATIVE SCIENTIFIC SOLUTIONS,
IIR FORCE DEFENSE RESEARCH SCIENCES PROGRAM	12.800		INC.
			INNOVATIVE SCIENTIFIC SOLUTIONS,
NIR FORCE DEFENSE RESEARCH SCIENCES PROGRAM	12.800		INC.
AIR FORCE DEFENSE RESEARCH SCIENCES PROGRAM	12.800		IOWA STATE UNIVERSITY
AIR FORCE DEFENSE RESEARCH SCIENCES PROGRAM	12.800		JT4, LLC
IR FORCE DEFENSE RESEARCH SCIENCES PROGRAM  IR FORCE DEFENSE RESEARCH SCIENCES PROGRAM	12.800 12.800		KBRWYLE KBRWYLE
IR FORCE DEFENSE RESEARCH SCIENCES PROGRAM	12.800		KBRWYLE
IR FORCE DEFENSE RESEARCH SCIENCES PROGRAM	12.800		L3 TECHNOLOGIES, INC.
IIR FORCE DEFENSE RESEARCH SCIENCES PROGRAM	12.800		L3 TECHNOLOGIES, INC.
IR FORCE DEFENSE RESEARCH SCIENCES PROGRAM	12.800		LOCKHEED MARTIN CORPORATION
IR FORCE DEFENSE RESEARCH SCIENCES PROGRAM	12.800		LOCKHEED MARTIN CORPORATION
IR FORCE DEFENSE RESEARCH SCIENCES PROGRAM	12.800		LONG WAVE, INC.
IR FORCE DEFENSE RESEARCH SCIENCES PROGRAM	12.800		LUNA INNOVATIONS INCORPORATED
IR FORCE DEFENSE RESEARCH SCIENCES PROGRAM	12.800		LUNA INNOVATIONS INCORPORATED
UR FORCE REFERICE RECEARCH COLENOTE REOCEANA	12.000		MANCER TECHNIQUOCIES, LLC (MATECUL)
AIR FORCE DEFENSE RESEARCH SCIENCES PROGRAM	12.800		MAGEE TECHNOLOGIES, LLC (MTECH)  MASSACHUSETTS INSTITUTE OF
			TECHNOLOGY, LINCOLN
NIR FORCE DEFENSE RESEARCH SCIENCES PROGRAM	12.800		LABORATORY
			MASSACHUSETTS INSTITUTE OF
			TECHNOLOGY, LINCOLN
AIR FORCE DEFENSE RESEARCH SCIENCES PROGRAM	12.800		LABORATORY
IR FORCE DEFENSE RESEARCH SCIENCES PROGRAM	12.800		MATRIX RESEARCH, INC.
AIR FORCE DEFENSE RESEARCH SCIENCES PROGRAM  AIR FORCE DEFENSE RESEARCH SCIENCES PROGRAM	12.800		MATRIX RESEARCH, INC.  MATRIX RESEARCH, INC.
IN FORCE DEFENSE RESEARCH SCIENCES PROGRAM	12.800		MATRIX RESEARCH, INC.
AIR FORCE DEFENSE RESEARCH SCIENCES PROGRAM	12.800		NEXTFLEX
IIR FORCE DEFENSE RESEARCH SCIENCES PROGRAM	12.800		NORTH CAROLINA STATE UNIVERSITY
			NORTHROP GRUMMAN
IR FORCE DEFENSE RESEARCH SCIENCES PROGRAM	12.800		CORPORATION
IR FORCE DEFENSE RESEARCH SCIENCES PROGRAM	12.800		NORTHROP GRUMMAN CORPORATION
MR FORCE DEFENSE RESEARCH SCIENCES PROGRAM	12.800		NORTHROP GRUMMAN CORPORATION
			NORTHROP GRUMMAN
AIR FORCE DEFENSE RESEARCH SCIENCES PROGRAM	12.800		CORPORATION
AIR FORCE DEFENSE RESEARCH SCIENCES PROGRAM	12.800		NORTHROP GRUMMAN CORPORATION
AIR FORCE DEFENSE RESEARCH SCIENCES PROGRAM	12.800		OHIO AEROSPACE INSTITUTE
			PEMDAS TECHNOLOGIES &
AIR FORCE DEFENSE RESEARCH SCIENCES PROGRAM	12.800		INNOVATIONS

Indented and italicized award lines indicate pass-through funding.

Identifying Number Assigned By Funder Pass-Through Entity	Total Amount Provided to Sub-Recipients	Federal Expenditures	Federal Program Total	Cluster Name	Cluster Total
FA9101-19-C-0033 3		\$152,552 \$349,485	\$188,455,232 \$188,455,232	RESEARCH AND DEVELOPMENT RESEARCH AND DEVELOPMENT	\$1,146,369,265 \$1,146,369,265
DTFACT-17-C-0001		\$51,904	\$188,455,232	RESEARCH AND DEVELOPMENT	\$1,146,369,265
800009491-01UG		\$205,662	\$188,455,232	RESEARCH AND DEVELOPMENT	\$1,146,369,265
800011034-01UG		\$1,392	\$188,455,232	RESEARCH AND DEVELOPMENT	\$1,146,369,265
AWARD DTD 11/18/19		\$55,510	\$188,455,232	RESEARCH AND DEVELOPMENT	\$1,146,369,265
CW2275049		ćo	¢100 AEE 222	DESCRIPCIL AND DEVELOPMENT	¢1 146 260 265
FA865015D2516		-\$8 \$43,197	\$188,455,232 \$188,455,232	RESEARCH AND DEVELOPMENT RESEARCH AND DEVELOPMENT	\$1,146,369,265 \$1,146,369,265
PO 193640		\$239,290	\$188,455,232	RESEARCH AND DEVELOPMENT	\$1,146,369,265
PO 193640 PO 194763					
PU 194763		\$120,979	\$188,455,232	RESEARCH AND DEVELOPMENT	\$1,146,369,265
AGT DTD AUGUST 25, 2017		\$24,034	\$188,455,232	RESEARCH AND DEVELOPMENT	\$1,146,369,265
AGR DTD 4/28/2020		\$80,695	\$188,455,232	RESEARCH AND DEVELOPMENT	\$1,146,369,265
54.650 40 B 2026		624 705	6400 455 222	DECEMBELL AND DELICIONATALE	¢4.446.260.265
FA650-19-P-2026		\$31,795	\$188,455,232	RESEARCH AND DEVELOPMENT	\$1,146,369,265
130186		\$6,933	\$188,455,232	RESEARCH AND DEVELOPMENT	\$1,146,369,265
FA8240-18-C-7218		\$6,677	\$188,455,232	RESEARCH AND DEVELOPMENT	\$1,146,369,265
APSC02292		\$30,963	\$188,455,232	RESEARCH AND DEVELOPMENT	\$1,146,369,265
LXS005518		\$58,800	\$188,455,232	RESEARCH AND DEVELOPMENT	\$1,146,369,265
LXS006819		\$71,735	\$188,455,232	RESEARCH AND DEVELOPMENT	\$1,146,369,265
4501766939		\$80,000	\$188,455,232	RESEARCH AND DEVELOPMENT	\$1,146,369,265
4700083088		\$28,727	\$188,455,232	RESEARCH AND DEVELOPMENT	\$1,146,369,265
4103577628		\$780	\$188,455,232	RESEARCH AND DEVELOPMENT	\$1,146,369,265
6574008559		\$14,983	\$188,455,232	RESEARCH AND DEVELOPMENT	\$1,146,369,265
GTRC01-001		\$18,379	\$188,455,232	RESEARCH AND DEVELOPMENT	\$1,146,369,265
3660-AFR-1S/GTARC		\$23,150	\$188,455,232	RESEARCH AND DEVELOPMENT	\$1,146,369,265
FA8650-18-P-5043		\$33	\$188,455,232	RESEARCH AND DEVELOPMENT	\$1,146,369,265
N000197248P800		\$66,684	\$188,455,232	RESEARCH AND DEVELOPMENT	\$1,146,369,265
7000437192		\$172,628	\$188,455,232	RESEARCH AND DEVELOPMENT	\$1,146,369,265
7000472951		\$361,361	\$188,455,232	RESEARCH AND DEVELOPMENT	\$1,146,369,265
ESCE-002		\$37,300	\$188,455,232	RESEARCH AND DEVELOPMENT	\$1,146,369,265
S-2014-011-02-04		\$74,561	\$188,455,232	RESEARCH AND DEVELOPMENT	\$1,146,369,265
TASK ORDER 022		\$47,498	\$188,455,232	RESEARCH AND DEVELOPMENT	\$1,146,369,265
AGREEMENT DATED 21-FEB-		, , , , , , , , , , , , , , , , , , , ,	,,,		, , .,,
2017		-\$4	\$188,455,232	RESEARCH AND DEVELOPMENT	\$1,146,369,265
2019-1679-02		\$94,868	\$188,455,232	RESEARCH AND DEVELOPMENT	\$1,146,369,265
7500157138		\$19,002	\$188,455,232	RESEARCH AND DEVELOPMENT	\$1,146,369,265
7500165537		\$987,466	\$188,455,232	RESEARCH AND DEVELOPMENT	\$1,146,369,265
7500172237		\$50,077	\$188,455,232	RESEARCH AND DEVELOPMENT	\$1,146,369,265
MP00214577		\$254	\$188,455,232	RESEARCH AND DEVELOPMENT	\$1,146,369,265
MP00251956		\$19,009	\$188,455,232	RESEARCH AND DEVELOPMENT	\$1,146,369,265
OAI-PACE-17005 MOD#002		\$20,830	\$188,455,232	RESEARCH AND DEVELOPMENT	\$1,146,369,265
CCA DATE 26 UIN 2010		ć4 202	Ć100 AEE 222	DECEADOU AND DEVELOPMENT	¢1 146 260 265
SSA DATE 26 JUN 2019		\$4,382	\$188,455,232	RESEARCH AND DEVELOPMENT	\$1,146,369,265

	Federal	Additional Award	Name of Funder
	CFDA	Identification	Pass-Through
Federal Awarding Agency/Program Title	Number	(Optional)	Entity
AIR FORCE DEFENSE RESEARCH SCIENCES PROGRAM	12.800		PENNSYLVANIA STATE UNIVERSITY
AIR FORCE DEFENSE RESEARCH SCIENCES PROGRAM	12.800		PHYSICAL SCIENCES, INC.
AIR FORCE DEFENSE RESEARCH SCIENCES PROGRAM	12.800		PURDUE UNIVERSITY
AIR FORCE DEFENSE RESEARCH SCIENCES PROGRAM	12.800		RAYTHEON COMPANY
AIR FORCE DEFENSE RESEARCH SCIENCES PROGRAM AIR FORCE DEFENSE RESEARCH SCIENCES PROGRAM	12.800		RAYTHEON COMPANY
AIR FURCE DEFENSE RESEARCH SCIENCES PROGRAM	12.800		RELIANCE TEST & TECHNOLOGY  SCIENTIFIC APPLICATIONS AND
AIR FORCE DEFENSE RESEARCH SCIENCES PROGRAM	12.800		RESEARCH ASSOCIATES, INC. (SARA)
AIR FORCE DEFENSE RESEARCH SCIENCES PROGRAM	12.800		SENTAR, INC.
AIR FORCE DEFENSE RESEARCH SCIENCES PROGRAM	12.800		SOSSEC, INC.
AIR FORCE DEFENSE RESEARCH SCIENCES PROGRAM	12.800		SOUTHWEST RESEARCH INSTITUTE
AINT ONCE DELENSE RESEARCH SCIENCES I ROGRAM	12.000		SOUTHWESTERN OHIO COUNCIL FOR
AIR FORCE DEFENSE RESEARCH SCIENCES PROGRAM	12.800		HIGHER EDUCATION
AIR FORCE DEFENSE RESEARCH SCIENCES PROGRAM	12.800		SPECTRAL ENERGIES, LLC
AIR FORCE DEFENSE RESEARCH SCIENCES PROGRAM	12.800		SPECTRAL ENERGIES, LLC
AIR FORCE DEFENSE RESEARCH SCIENCES PROGRAM	12.800		SPECTRAL ENERGIES, LLC
AIR FORCE DEFENSE RESEARCH SCIENCES PROGRAM	12.800		SPG INSITUTE
AIR FORCE DEFENSE RESEARCH SCIENCES PROGRAM	12.800		SPG INSITUTE
AIR FORCE DEFENSE RESEARCH SCIENCES PROGRAM	12.800		SRI INTERNATIONAL
AIR FORCE DEFENSE RESEARCH SCIENCES PROGRAM	12.800		STELLAR SCIENCE
AINT ONCE DELENSE RESEARCH SCIENCES I ROGRAM	12.000		STONY BROOK UNIVERSITY, STATE
AIR FORCE DEFENSE RESEARCH SCIENCES PROGRAM	12.800		UNIVERSITY OF NEW YORK
AIR FORCE DEFENSE RESEARCH SCIENCES PROGRAM	12.800		SURVICE ENGINEERING COMPANY
AIR FORCE DEFENSE RESEARCH SCIENCES PROGRAM	12.800		TAU TECHNOLOGIES, LLC
AIR FORCE DEFENSE RESEARCH SCIENCES PROGRAM	12.800		THE BOEING COMPANY
AIR FORCE DEFENSE RESEARCH SCIENCES PROGRAM	12.800		THE PERDUCO GROUP, INC.
AIR FORCE DEFENSE RESEARCH SCIENCES PROGRAM	12.800		UES, INC.
AIR FORCE DEFENSE RESEARCH SCIENCES PROGRAM	12.800		UES, INC.
AIR FORCE DEFENSE RESEARCH SCIENCES PROGRAM	12.800		UES, INC.
AIR FORCE DEFENSE RESEARCH SCIENCES PROGRAM	12.800		UES, INC.
AIR FORCE DEFENSE RESEARCH SCIENCES PROGRAM	12.800		UES, INC.
AIR FORCE DEFENSE RESEARCH SCIENCES PROGRAM	12.800		UES, INC.
THE TOTAL PLANE HESE MENT SCIENCES THOUGHT	12.000		UNIVERSAL TECHNOLOGY
AIR FORCE DEFENSE RESEARCH SCIENCES PROGRAM	12.800		CORPORATION
			UNIVERSAL TECHNOLOGY
AIR FORCE DEFENSE RESEARCH SCIENCES PROGRAM	12.800		CORPORATION
			UNIVERSAL TECHNOLOGY
AIR FORCE DEFENSE RESEARCH SCIENCES PROGRAM	12.800		CORPORATION
, III 7 01102 021 21102 11202 III 017 0 01211020 7 110 0 11 III II	12,000		UNIVERSAL TECHNOLOGY
AIR FORCE DEFENSE RESEARCH SCIENCES PROGRAM	12.800		CORPORATION
			UNIVERSAL TECHNOLOGY
AIR FORCE DEFENSE RESEARCH SCIENCES PROGRAM	12.800		CORPORATION
AIR FORCE DEFENSE RESEARCH SCIENCES PROGRAM	12.800		UNIVERSITY OF CALIFORNIA
AIR FORCE DEFENSE RESEARCH SCIENCES PROGRAM	12.800		UNIVERSITY OF CENTRAL FLORIDA
AIR FORCE DEFENSE RESEARCH SCIENCES PROGRAM	12.800		UNIVERSITY OF HAWAI'I
AIR FORCE DEFENSE RESEARCH SCIENCES PROGRAM	12.800		UTAH STATE UNIVERSITY
AIR FORCE DEFENSE RESEARCH SCIENCES PROGRAM	12.800		VERUS RESEARCH
AIR FORCE DEFENSE RESEARCH SCIENCES PROGRAM	12.800		
LANGUAGE GRANT PROGRAM	12.900		
MATHEMATICAL SCIENCES GRANTS PROGRAM	12.901		
MATHEMATICAL SCIENCES GRANTS PROGRAM	12.901		FULTON COUNTY
MATHEMATICAL SCIENCES GRANTS PROGRAM	12.901		
			GEORGIA SOUTHERN UNIVERSITY
			RESEARCH AND SERVICE
INFORMATION SECURITY GRANTS	12.902		FOUNDATION, INC.
INFORMATION SECURITY GRANTS	12.902		PURDUE UNIVERSITY
INFORMATION SECURITY GRANTS	12.902		
INFORMATION SECURITY GRANTS	12.902		
GENCYBER GRANTS PROGRAM	12.903		
GENCYBER GRANTS PROGRAM	12.903		
CYBERSECURITY CORE CURRICULUM	12.905		
RESEARCH AND TECHNOLOGY DEVELOPMENT	12.910		UNIVERSITY OF CALIFORNIA
RESEARCH AND TECHNOLOGY DEVELOPMENT	12.910		EMORY UNIVERSITY
RESEARCH AND TECHNOLOGY DEVELOPMENT	12.910		EMORY UNIVERSITY

Indented and italicized award lines indicate pass-through funding.

Identifying Number Assigned By Funder Pass-Through	Total Amount Provided to	Federal	Federal Program	Cluster	Cluster
Entity	Sub-Recipients	Expenditures	Total	Name	Total
5676-GTRC-AFOSR-0017		\$155,440	\$188,455,232	RESEARCH AND DEVELOPMENT	\$1,146,369,265
10-02267		\$6,105	\$188,455,232	RESEARCH AND DEVELOPMENT	\$1,146,369,265
#13000716-051		\$180,094	\$188,455,232	RESEARCH AND DEVELOPMENT	\$1,146,369,265
14787		\$150,029	\$188,455,232	RESEARCH AND DEVELOPMENT	\$1,146,369,265
4201988553		\$704,187	\$188,455,232	RESEARCH AND DEVELOPMENT	\$1,146,369,265
R17N0095		-\$579	\$188,455,232	RESEARCH AND DEVELOPMENT	\$1,146,369,265
AFRL52.SC2		\$3,142,393	\$188,455,232	RESEARCH AND DEVELOPMENT	\$1,146,369,265
AGR DTD 04/12/17		\$5,048	\$188,455,232	RESEARCH AND DEVELOPMENT	\$1,146,369,265
PLA-0047		\$502,895	\$188,455,232	RESEARCH AND DEVELOPMENT	\$1,146,369,265
J99080CT		\$59,631	\$188,455,232	RESEARCH AND DEVELOPMENT	\$1,146,369,265
RY9-GA-19-5-AFRL22		\$47,885	\$188,455,232	RESEARCH AND DEVELOPMENT	\$1,146,369,265
FA8650-18-C-2001		\$110,819	\$188,455,232	RESEARCH AND DEVELOPMENT	\$1,146,369,265
SB1717-001-1		\$50,064	\$188,455,232	RESEARCH AND DEVELOPMENT	\$1,146,369,265
SB1819-001-1		\$49,634	\$188,455,232	RESEARCH AND DEVELOPMENT	\$1,146,369,265
2019-ARC-S-19004		\$543,274	\$188,455,232	RESEARCH AND DEVELOPMENT	\$1,146,369,265
2019-ARC-S-19006		\$298,214	\$188,455,232	RESEARCH AND DEVELOPMENT	\$1,146,369,265
19000270		\$41,206	\$188,455,232	RESEARCH AND DEVELOPMENT	\$1,146,369,265
GTARC 140941 8/29/2020		\$59,269	\$188,455,232	RESEARCH AND DEVELOPMENT	\$1,146,369,265
AGR DTD 3/16/2017		\$28,834	\$188,455,232	RESEARCH AND DEVELOPMENT	\$1,146,369,265
085001-002-0181-2014-05		\$10,762	\$188,455,232	RESEARCH AND DEVELOPMENT	\$1,146,369,265
TAU 2019-002		\$76,774	\$188,455,232	RESEARCH AND DEVELOPMENT	\$1,146,369,265
1636529		\$41,005	\$188,455,232	RESEARCH AND DEVELOPMENT	\$1,146,369,265
ATP 13 APR 2020		\$44,846	\$188,455,232	RESEARCH AND DEVELOPMENT	\$1,146,369,265
45688		\$79,324	\$188,455,232	RESEARCH AND DEVELOPMENT	\$1,146,369,265
S-111-048-001		\$11,637	\$188,455,232	RESEARCH AND DEVELOPMENT	\$1,146,369,265
S-124-001-004		\$399,879	\$188,455,232	RESEARCH AND DEVELOPMENT	\$1,146,369,265
S-162-11-MR002		\$41,823	\$188,455,232	RESEARCH AND DEVELOPMENT	\$1,146,369,265
S-162-11-MR003		\$75,000	\$188,455,232	RESEARCH AND DEVELOPMENT	\$1,146,369,265
S-162-11-MR006		\$39,595	\$188,455,232	RESEARCH AND DEVELOPMENT	\$1,146,369,265
142411-16F2639-19-48-C11		\$6,615	\$188,455,232	RESEARCH AND DEVELOPMENT	\$1,146,369,265
165852-18F5828-19-16-C1		\$65,370	\$188,455,232	RESEARCH AND DEVELOPMENT	\$1,146,369,265
165852-19F5830-19-03-C1		\$291,208	\$188,455,232	RESEARCH AND DEVELOPMENT	\$1,146,369,265
17-S8401-03-C1		\$86,686	\$188,455,232	RESEARCH AND DEVELOPMENT	\$1,146,369,265
18-7900-0008-38-C11		-\$118	\$188,455,232	RESEARCH AND DEVELOPMENT	\$1,146,369,265
#KK1912		\$114,528	\$188.455.232	RESEARCH AND DEVELOPMENT	\$1,146,369,265
287381		\$97,158	\$188,455,232	RESEARCH AND DEVELOPMENT	\$1,146,369,265
CON007875		\$236,308	\$188,455,232	RESEARCH AND DEVELOPMENT	\$1,146,369,265
CP0047450		\$24,999	\$188,455,232	RESEARCH AND DEVELOPMENT	\$1,146,369,265
1110-00037		\$79,223	\$188,455,232	RESEARCH AND DEVELOPMENT	\$1,146,369,265
	\$40,661,460	\$174,862,213	\$188,455,232	RESEARCH AND DEVELOPMENT	\$1,146,369,265
		\$68,731	\$68,731	N/A	\$0
		\$6,693	\$168,633	N/A	\$0
CON008346		-\$928	\$168,633	RESEARCH AND DEVELOPMENT	\$1,146,369,265
		\$162,868	\$168,633	RESEARCH AND DEVELOPMENT	\$1,146,369,265
63828383-8		\$56,494	\$438,386	N/A	\$0
30483		\$808	\$438,386	N/A	\$0
		\$208,369	\$438,386	N/A	\$0
		\$172,715	\$438,386	RESEARCH AND DEVELOPMENT	\$1,146,369,265
		\$136,151	\$155,733	N/A	\$0
		\$19,582	\$155,733	RESEARCH AND DEVELOPMENT	\$1,146,369,265
		\$12,784	\$12,784	N/A	\$0
103181		\$640	\$13,848,549	N/A	\$0
T680127		\$13,882	\$13,848,549	RESEARCH AND DEVELOPMENT	\$1,146,369,265
T793318		\$15,982	\$13,848,549	RESEARCH AND DEVELOPMENT	\$1,146,369,265

	Federal CFDA	Additional Award Identification	Name of Funder Pass-Through
Federal Awarding Agency/Program Title	Number	(Optional)	Entity
RESEARCH AND TECHNOLOGY DEVELOPMENT	12.910		GENERAL DYNAMICS MISSION SYSTEMS, INC.
RESEARCH AND TECHNOLOGY DEVELOPMENT	12.910		GENERAL DYNAMICS MISSION SYSTEMS, INC.
RESEARCH AND TECHNOLOGY DEVELOTIVIENT	12.510		INTERNATIONAL BUSINESS
RESEARCH AND TECHNOLOGY DEVELOPMENT	12.910		MACHINES CORPORATION
RESEARCH AND TECHNOLOGY DEVELOPMENT	12.910		SIEMENS CORPORATION
RESEARCH AND TECHNOLOGY DEVELOPMENT	12.910		SIEMENS CORPORATION
RESEARCH AND TECHNOLOGY DEVELOPMENT	12.910		SRI INTERNATIONAL
			TELEDYNE SCIENTIFIC AND IMAGING
RESEARCH AND TECHNOLOGY DEVELOPMENT	12.910		LLC
RESEARCH AND TECHNOLOGY DEVELOPMENT	12.910		UNIVERSITY OF CALIFORNIA
RESEARCH AND TECHNOLOGY DEVELOPMENT	12.910		UNIVERSITY OF CALIFORNIA
RESEARCH AND TECHNOLOGY DEVELOPMENT	12.910		UNIVERSITY OF COLORADO
RESEARCH AND TECHNOLOGY DEVELOPMENT	12.910		UNIVERSITY OF TENNESSEE
RESEARCH AND TECHNOLOGY DEVELOPMENT	12.910		UNIVERSITY OF TEXAS AT DALLAS
RESEARCH AND TECHNOLOGY DEVELOPMENT	12.910	2010 21 1121 21	2250051175205
COMBUSTION PRODUCT EVALUATION OF FLAME RETARDANT	12.RD	2019-04-UGA-01	PRESCIENT EDGE
SUPPORT FOR RESPONSIVE OPTICAL MATERIALS RESEARCH	12.RD	2385404UGAD3	AZIMUTH CORPORATION
WILL CLIMATE-MEDIATED PHENOLOGICAL SHIFTS AFFECT	12.RD	ARM212UGA, EP0165508	TUFTS UNIVERSITY
TEEN LEADERSHIP CAMP	12.RD	F4199917P1701	
2019 TEEN LEADERSHIP	12.RD	F4199919P0719	
2018 LABOR DAY- 165TH ANNUAL TEEN RESILIENCY A COMPREHENSIVE EVALUATION OF THE AIR FORCE PERSON	12.RD	F8W3LS8220AW01	
CHARACTERIZING MULTISCALE FEEDBACKS BETWEEN FOREST	12.RD 12.RD	FA701419CA031 G-27001-02	COLORADO STATE UNIVERSITY
SUBPROJECT 1: NOTIFICATION OF TOXIC EXPOSURE (NOTE)	12.RD	HQ0034209PT04	PHILIPS RESEARCH
IPA - CHAPPELL	12.RD	SUSAR0001017901	PHILIPS RESEARCH
IPA FOR HABITAT MODELING (CAITLIN CONN)	12.RD	SUSAR0001017301	
II A FORTIABITAL WODELING (CAITEIN CONN)	12.110	303AN0001023301	LG2 ENVIRONMENTAL SOLUTIONS,
2018 WADING BIRD SURVEYS AT THE NAVAL SUBMARINE BA.	12.RD	UGA-SREL WO 2018-001	INC.
COVALENT GRAFTING OF DURABLE AND OPTICALLY CLEAR	12.RD	W911QY 19P0013	
TELEHEALTH AT AMEDD MEDICAL CENTERS	12.RD	W911QY-16-A-0014-0017	GENEVA FOUNDATION
OVERSEAS MILITARY AND CULTURE	12.RD	W9124D-10-C-0036	
A NOVEL REACTIVE ELECTROCHEMICAL MEMBRANE SYSTEM	12.RD	W912HQ17C0010	
165TH CHOPPED PROGRAM	12.RD	W912JM18P0073	
165TH AIRLIFT WING TEEN LEADERSHIP RETREAT SUPPORT	12.RD	W912JM18P0074	
SALE OF FOREST PRODUCTS	12.U02	486TIMBER	
ARMY WO#12 DENTAL MATERIALS 2017-2018	12.U03	CONTRACT W91YTZ-17-P- 1949	
ARMY WO#12 DENTAL MATERIALS 2017-2018  ARMY WO#13 DENTAL MATERIALS 2018-2019	12.U03	CONTRACT W91YTZ18P0367	
ARMY WO #14 DENTAL MATERIALS 2019-2020	12.U05	CONTRACT W91YTZ19P0344	
THEORETICAL FOUNDATIONS FOR MACHINE LEARNING	12.U06	H98230-19-P-0820	
MACHINE LEARNING FOR DATA SCIENCE	12.U07	H98230-19-P-0823	
WACHINE LEAKWING FOR DATA SCIENCE	12.007	40-00250, 40-00251, 40-	
MILITARY TUITION ASSISTANCE	12.U08	00252	
TOTAL DEPARTMENT OF DEFENSE	12.000	00232	
DEPARTMENT OF HOUSING AND URBAN DEVELOPMENT			
SELECTION OF HOUSING AND ONDARK DEVELOPMENT			
HOUSING COUNSELING ASSISTANCE PROGRAM	14.169		
MANUFACTURED HOME DISPUTE RESOLUTION	14.171		
COMMUNITY DEVELOPMENT BLOCK GRANTS/STATE'S PROGRAM AND			
NON-ENTITLEMENT GRANTS IN HAWAII	14.228		
EMERGENCY SOLUTIONS GRANT PROGRAM	14.231		
SUPPORTIVE HOUSING PROGRAM	14.235		
SHELTER PLUS CARE	14.238		
HOME INVESTMENT PARTNERSHIPS PROGRAM	14.239		
HOUSING OPPORTUNITIES FOR PERSONS WITH AIDS	14.241		
CONTINUUM OF CARE PROGRAM	14.267		
HOUSING TRUST FUND	14.275		
PROJECT RENTAL ASSISTANCE DEMONSTRATION (PRA DEMO) PROGRAM OF SECTION 811 SUPPORTIVE HOUSING FOR PERSONS WITH DISABILITIES	14.326		
OF SECTION 911 SOLLOWIINE HORSING FOR LEKSONS MITH DISURILITES	14.320		

Indented and italicized award lines indicate pass-through funding.

Identifying Number Assigned By Funder Pass-Through Entity	Total Amount Provided to Sub-Recipients	Federal Expenditures	Federal Program Total	Cluster Name	Cluster Total
02ESM1022277		\$14,359	\$13,848,549	RESEARCH AND DEVELOPMENT	\$1,146,369,265
07162AOWLH		\$179,101	\$13,848,549	RESEARCH AND DEVELOPMENT	\$1,146,369,265
5004876066		\$50,149	\$13,848,549	RESEARCH AND DEVELOPMENT	\$1,146,369,265
126-003		\$249,777	\$13,848,549	RESEARCH AND DEVELOPMENT	\$1,146,369,265
TO #22		\$239,348	\$13,848,549	RESEARCH AND DEVELOPMENT	\$1,146,369,265
206-000114		\$121,663	\$13,848,549	RESEARCH AND DEVELOPMENT	\$1,146,369,265
PO00143792		\$92,213	\$13,848,549	RESEARCH AND DEVELOPMENT	\$1,146,369,265
#00009974		\$20,813	\$13,848,549	RESEARCH AND DEVELOPMENT	\$1,146,369,265
103182		\$446	\$13,848,549	RESEARCH AND DEVELOPMENT	\$1,146,369,265
FY18.920.001		\$87,523	\$13,848,549	RESEARCH AND DEVELOPMENT	\$1,146,369,265
A18-0652-S001		\$22,204	\$13,848,549	RESEARCH AND DEVELOPMENT	\$1,146,369,265
1907638		\$60,801	\$13,848,549	RESEARCH AND DEVELOPMENT	\$1,146,369,265
	\$5,988,516	\$12,679,648	\$13,848,549	RESEARCH AND DEVELOPMENT	\$1,146,369,265
2019-04-UGA-01	<i>\$3,300,310</i>	\$60,186	\$1,084,562	RESEARCH AND DEVELOPMENT	\$1,146,369,265
2385404UGAD3		\$21,255	\$1,084,562	RESEARCH AND DEVELOPMENT	\$1,146,369,265
ARM212UGA, EP0165508		\$88,894	\$1,084,562	RESEARCH AND DEVELOPMENT	\$1,146,369,265
ANNI2120GA, EF0103308		\$26,189		RESEARCH AND DEVELOPMENT	\$1,146,369,265
	¢20.20¢		\$1,084,562		
	\$38,286	\$327,662	\$1,084,562	RESEARCH AND DEVELOPMENT	\$1,146,369,265
	444.056	\$6,585	\$1,084,562	RESEARCH AND DEVELOPMENT	\$1,146,369,265
	\$11,356	\$359,508	\$1,084,562	RESEARCH AND DEVELOPMENT	\$1,146,369,265
G-27001-02		\$54,213	\$1,084,562	RESEARCH AND DEVELOPMENT	\$1,146,369,265
DTRA CON HQ0034209PT04		\$52,122	\$1,084,562	RESEARCH AND DEVELOPMENT	\$1,146,369,265
		\$7,166	\$1,084,562	RESEARCH AND DEVELOPMENT	\$1,146,369,265
		\$4,797	\$1,084,562	RESEARCH AND DEVELOPMENT	\$1,146,369,265
UGA-SREL WO 2018-001		-\$15,856	\$1,084,562	RESEARCH AND DEVELOPMENT	\$1,146,369,265
00/15/122 1/0 2010 001		\$57,428	\$1,084,562	RESEARCH AND DEVELOPMENT	\$1,146,369,265
SUBCONTRACT#: S-40037-		ψ3.7,1.20	¥2,00 .,002	NEGET WOLLD DE VEEGT MENT	¥1,1 10,000,1200
0017-01		\$12,145	\$1,084,562	RESEARCH AND DEVELOPMENT	\$1,146,369,265
		\$16,305	\$1,084,562	RESEARCH AND DEVELOPMENT	\$1,146,369,265
		-\$5,562	\$1,084,562	RESEARCH AND DEVELOPMENT	\$1,146,369,265
		\$11,397	\$1,084,562	RESEARCH AND DEVELOPMENT	\$1,146,369,265
		\$128	\$1,084,562	RESEARCH AND DEVELOPMENT	\$1,146,369,265
	\$14,409	\$14,409	\$14,409	N/A	\$0
		\$456	\$456	N/A	\$0
		\$6,375	\$6,375	N/A	\$0
		\$6,892	\$6,892	N/A	\$0
		\$24,189	\$24,189	N/A	\$0
		\$24,189	\$24,189	N/A	\$0
		\$1,925,938	\$1,925,938	N/A	\$0
	\$97,288,646	\$686,944,397			
	. ,	, ,- ,			
		¢001 143	¢001 142	NI/A	ćo
		\$801,143	\$801,143	N/A	\$0
		\$790,653	\$790,653	N/A	\$0
	\$39,915,893	\$41,040,409	\$41,040,409	N/A	\$0
		\$4,793,064	\$4,793,064	N/A	\$0
		\$1,449,570	\$1,449,570	N/A	\$0
		\$13,801,525	\$13,801,525	N/A	\$0
	\$11,112,098	\$22,310,490	\$22,310,490	N/A	\$0
	. , , , , , , , , ,	\$2,638,720	\$2,638,720	N/A	\$0
		\$676,231	\$676,231	N/A	\$0
		\$3,894,027	\$3,894,027	N/A	\$0
		\$636,863	\$636,863	N/A	\$0

	Federal CFDA	Additional Award Identification	Name of Funder Pass-Through
Federal Awarding Agency/Program Title	Number	(Optional)	Entity
SECTION 8 HOUSING CHOICE VOUCHERS	14.871		
MAINSTREAM VOUCHERS	14.879		
LEAD-BASED PAINT HAZARD CONTROL IN PRIVATELY-OWNED HOUSING TOTAL DEPARTMENT OF HOUSING AND URBAN DEVELOPMENT	14.900		
DEPARTMENT OF THE INTERIOR			
AGRICULTURE ON INDIAN LANDS	15.034		
JOINT FIRE SCIENCE PROGRAM	15.232		UNIVERSITY OF OREGON
JOINT FIRE SCIENCE PROGRAM	15.232		COLUTIVI CAROLINIA DERARTAMENT OF
MARINE MINERALS ACTIVITIES	15.424		SOUTH CAROLINA DEPARTMENT OF NATURAL RESOURCES
MARINE MINERALS ACTIVITIES  MARINE MINERALS ACTIVITIES	15.424		NATURAL RESOURCES
WATER DESALINATION RESEARCH AND DEVELOPMENT	15.506		
SPORT FISH RESTORATION	15.605		
31 OKT TISH KESTOKKHON	13.003		GULF STATES MARINE FISHERIES
FISH AND WILDLIFE MANAGEMENT ASSISTANCE	15.608		COMMISSION
EICH AND WILDLIEF MANAGEMENT ACCISTANCE	15 600		GULF STATES MARINE FISHERIES
FISH AND WILDLIFE MANAGEMENT ASSISTANCE FISH AND WILDLIFE MANAGEMENT ASSISTANCE	15.608 15.608		COMMISSION
WILDLIFE RESTORATION AND BASIC HUNTER EDUCATION	15.611		
WILDLIE RESTONATION AND BASIC HONTER EDUCATION	13.011		ALABAMA DEPARTMENT OF CONSERVATION AND NATURAL
WILDLIFE RESTORATION AND BASIC HUNTER EDUCATION	15.611		RESOURCES
WILDLIFE RESTORATION AND BASIC HUNTER EDUCATION	15.611		CORNELL UNIVERSITY KENNESAW STATE UNIVERSITY
WILDLIFE RESTORATION AND BASIC HUNTER EDUCATION	15.611		RESEARCH AND SERVICE FOUNDATION
WILDLIFE RESTORATION AND BASIC HUNTER EDUCATION  WILDLIFE RESTORATION AND BASIC HUNTER EDUCATION	15.611		STATE OF OKLAHOMA
WEDER E RESTORATION AND BASIC HOWER EDUCATION	15.011		TEXAS PARKS AND WILDLIFE
WILDLIFE RESTORATION AND BASIC HUNTER EDUCATION	15.611		DEPARTMENT
COASTAL WETLANDS PLANNING, PROTECTION AND RESTORATION	15.614		
COOPERATIVE ENDANGERED SPECIES CONSERVATION FUND	15.615		ALABAMA DEPARTMENT OF CONSERVATION AND NATURAL RESOURCES
COOPERATIVE ENDANGERED SPECIES CONSERVATION FUND	15.615		GEORGIA SOUTHERN UNIVERSITY RESEARCH AND SERVICE FOUNDATION, INC.
COOT ENATIVE ENDANGERED STEGES CONSERVATION TOND	13.013		SOUTH CAROLINA DEPARTMENT OF
COOPERATIVE ENDANGERED SPECIES CONSERVATION FUND	15.615		NATURAL RESOURCES
COOPERATIVE ENDANGERED SPECIES CONSERVATION FUND	15.615		
SPORTFISHING AND BOATING SAFETY ACT	15.622		
ENHANCED HUNTER EDUCATION AND SAFETY	15.626		
MULTISTATE CONSERVATION GRANT	15.628		NORTH CAROLINA STATE UNIVERSITY
MULTISTATE CONSERVATION GRANT	15.628		The state of the s
COASTAL	15.630		GEORGIA SOUTHERN UNIVERSITY RESEARCH AND SERVICE FOUNDATION, INC.
COASTAL	15.630		LONGLEAF ALLIANCE
COASTAL	15.630		LONGLEAF ALLIANCE
COASTAL	15.630		LONGLEAF ALLIANCE
PARTNERS FOR FISH AND WILDLIFE	15.631		2222, 122, 1132
STATE WILDLIFE GRANTS	15.634		
RESEARCH GRANTS (GENERIC)	15.650		CALLID
RESEARCH GRANTS (GENERIC)  RESEARCH GRANTS (GENERIC)	15.650 15.650		GALLUP GALLUP
RESEARCH GRANTS (GENERIC)	15.650 15.650		GALLUP GALLUP
RESEARCH GRANTS (GENERIC)	15.650		GALLUP
INCOLONIAL OCCUPANTO	13.030		KENNESAW STATE UNIVERSITY RESEARCH AND SERVICE
ENDANGERED SPECIES RECOVERY IMPLEMENTATION	15.657		FOUNDATION
ENDANGERED SPECIES RECOVERY IMPLEMENTATION	15.657		

Indented and italicized award lines indicate pass-through funding.

Identifying Number Assigned By Funder Pass-Through Entity	Total Amount Provided to Sub-Recipients	Federal Expenditures	Federal Program Total	Cluster Name	Cluster Total
		\$109,501,674	\$109,501,674	HOUSING VOUCHER CLUSTER	\$110,024,044
		\$522,370	\$522,370	HOUSING VOUCHER CLUSTER	\$110,024,044
		\$36,050	\$36,050	N/A	\$0
	\$51,027,991	\$202,892,789			
		\$0	\$0	RESEARCH AND DEVELOPMENT	\$1,146,369,265
281190C		\$51,105	\$77,807	RESEARCH AND DEVELOPMENT	\$1,146,369,265
		\$26,702	\$77,807	RESEARCH AND DEVELOPMENT	\$1,146,369,265
CCDNDEV2047040		¢20.670	6407.554	DECEARCH AND DELICIONATALE	£4.446.260.265
SCDNRFY2017018		<i>\$39,678</i> \$67,876	<i>\$107,554</i> <i>\$107,554</i>	RESEARCH AND DEVELOPMENT RESEARCH AND DEVELOPMENT	\$1,146,369,265 \$1,146,369,265
		\$21,428	\$21,428	RESEARCH AND DEVELOPMENT	\$1,146,369,265
	\$65,265	\$7,222,802	\$7,222,802	FISH AND WILDLIFE CLUSTER	\$27,884,589
	700,200	¥ · /===/	¥:,==,==		<del>+=-,,</del>
FWS-800-037-2018-UGA		\$10,280	\$92,457	RESEARCH AND DEVELOPMENT	\$1,146,369,265
FWS8010372019UGA		\$28,266	\$92,457	RESEARCH AND DEVELOPMENT	\$1,146,369,265
		\$53,911	\$92,457	RESEARCH AND DEVELOPMENT	\$1,146,369,265
		\$20,484,972	\$20,581,808	FISH AND WILDLIFE CLUSTER	\$27,884,589
1162 54		\$20,608	\$20,581,808	RESEARCH AND DEVELOPMENT	\$1,146,369,265
74496-10644		-\$653	\$20,581,808	RESEARCH AND DEVELOPMENT	\$1,146,369,265
TNBU 08012019 A103 153		\$24,256	\$20,581,808	RESEARCH AND DEVELOPMENT	\$1,146,369,265
F19AF00287 W204R1		\$29,982	\$20,581,808	RESEARCH AND DEVELOPMENT	\$1,146,369,265
470000		¢22.642	Ć20 F04 000	DECEARCH AND DEVELOPMENT	¢4 44C 2C0 2CE
479099		<i>\$22,643</i> \$3,099,456	\$20,581,808 \$3,099,456	RESEARCH AND DEVELOPMENT N/A	<i>\$1,146,369,265</i> \$0
		<del>\$3,033,430</del>	<del>-</del>	NA	Ç.
F16AP00584		\$1,260,799	\$1,341,352	N/A	\$0
63828383-9		\$48,294	\$1,341,352	RESEARCH AND DEVELOPMENT	\$1,146,369,265
P24014306117		\$23,747	\$1,341,352	RESEARCH AND DEVELOPMENT	\$1,146,369,265
	4500.400	\$8,512	\$1,341,352	RESEARCH AND DEVELOPMENT	\$1,146,369,265
	\$633,189	\$655,570	\$655,570	N/A FISH AND WILDLIFE CLUSTER	\$0
		\$176,815	\$176,815		\$27,884,589
2018031904		\$3,976	\$75,010	RESEARCH AND DEVELOPMENT	\$1,146,369,265
		\$71,034	\$75,010	RESEARCH AND DEVELOPMENT	\$1,146,369,265
63828383-10		\$1,319	\$10,684	RESEARCH AND DEVELOPMENT	\$1,146,369,265
32.2019.02.00		\$9,889	\$10,684	RESEARCH AND DEVELOPMENT	\$1,146,369,265
5520190200		\$19	\$10,684	RESEARCH AND DEVELOPMENT	\$1,146,369,265
LLA201807		-\$543	\$10,684	RESEARCH AND DEVELOPMENT	\$1,146,369,265
		\$6,432	\$6,432	N/A	\$0
		\$1,453,096	\$1,453,096	N/A	\$0 \$0
D17PC00002		\$26,315 <i>\$283,058</i>	\$416,273 <i>\$416,273</i>	N/A RESEARCH AND DEVELOPMENT	\$0 \$1,146,369,265
D17PC00002 D17PC00002-003		\$283,058 \$40,985	\$416,273 \$416,273	RESEARCH AND DEVELOPMENT	\$1,146,369,265
HR001119C0135-001		\$55,250	\$416,273	RESEARCH AND DEVELOPMENT	\$1,146,369,265
		\$10,665	\$416,273	RESEARCH AND DEVELOPMENT	\$1,146,369,265
F17AP00100		\$8,271	\$27,806	N/A	\$0
		\$19,535	\$27,806	RESEARCH AND DEVELOPMENT	\$1,146,369,265

	Fodosil	Additional	Manager also
	Federal CFDA	Award Identification	Name of Funder Pass-Through
Federal Awarding Agency/Program Title	Number	(Optional)	Entity
NFWF-USFWS CONSERVATION PARTNERSHIP	15.663		THE NATURE CONSERVANCY
NFWF-USFWS CONSERVATION PARTNERSHIP FISH AND WILDLIFE COORDINATION AND ASSISTANCE	15.663 15.664		
ADAPTIVE SCIENCE	15.670		MISSISSIPPI STATE UNIVERSITY
ADAFTIVE SCIENCE	13.070		GEORGIA SOUTHERN UNIVERSITY  RESEARCH AND SERVICE
COOPERATIVE ECOSYSTEM STUDIES UNITS	15.678		FOUNDATION, INC.
COOPERATIVE ECOSYSTEM STUDIES UNITS	15.678		
			GEORGIA SOUTHERN UNIVERSITY RESEARCH AND SERVICE
ASSISTANCE TO STATE WATER RESOURCES RESEARCH INSTITUTES	15.805		FOUNDATION, INC.
ASSISTANCE TO STATE WATER RESOURCES RESEARCH INSTITUTES	15.805		
EARTHQUAKE HAZARDS PROGRAM ASSISTANCE	15.807		
U.S. GEOLOGICAL SURVEY RESEARCH AND DATA COLLECTION	15.808		
COOPERATIVE RESEARCH UNITS	15.812		
NATIONAL LAND REMOTE SENSING EDUCATION OUTREACH AND RESEARCH	15.815		AMERICAVIEW
NATIONAL AND REGIONAL CLIMATE ADAPTATION SCIENCE CENTERS	15.820		OKLAHOMA STATE UNIVERSITY
HISTORIC PRESERVATION FUND GRANTS-IN-AID	15.904		OKLAHOWA STATE UNIVERSITY
HISTORIC PRESERVATION FUND GRANTS-IN-AID	15.904		
TECHNICAL PRESERVATION SERVICES	15.904		
OUTDOOR RECREATION ACQUISITION, DEVELOPMENT AND PLANNING	15.916		
NATIVE AMERICAN GRAVES PROTECTION AND REPATRIATION ACT	15.922		
NATIVE AMERICAN GRAVES PROTECTION AND REPAIRIATION ACT	13.922		GEORGIA SOUTHERN UNIVERSITY
COOPERATIVE RESEARCH AND TRAINING PROGRAMS RESOURCES OF THE NATIONAL PARK SYSTEM COOPERATIVE RESEARCH AND TRAINING PROGRAMS RESOURCES OF THE	15.945		RESEARCH AND SERVICE FOUNDATION, INC.
NATIONAL PARK SYSTEM	15.945		
EMERGENCY SUPPLEMENTAL HISTORIC PRESERVATION FUND	15.957		
DIAGNOSTIC, FIELD AND TRAINING ASSISTANCE FOR WILD	15.RD	F15PX01848	
DEPARTMENT OF JUSTICE			
SEXUAL ASSAULT SERVICES FORMULA PROGRAM	16.017		
OVW RESEARCH AND EVALUATION PROGRAM	16.026		
COMMUNITY-BASED VIOLENCE PREVENTION PROGRAM	16.123		
LEGAL ASSISTANCE FOR VICTIMS	16.524		
GRANTS TO REDUCE DOMESTIC VIOLENCE, DATING VIOLENCE, SEXUAL			
ASSAULT, AND STALKING ON CAMPUS	16.525		
JUVENILE JUSTICE AND DELINQUENCY PREVENTION	16.540		
MISSING CHILDREN'S ASSISTANCE	16.543		
STATE JUSTICE STATISTICS PROGRAM FOR STATISTICAL ANALYSIS CENTERS  NATIONAL INSTITUTE OF JUSTICE RESEARCH, EVALUATION, AND	16.550		
DEVELOPMENT PROJECT GRANTS	16.560		WESTED
DEVELOPMENT PROJECT GRANTS	10.500		KENNESAW STATE UNIVERSITY
NATIONAL INSTITUTE OF JUSTICE RESEARCH, EVALUATION, AND DEVELOPMENT PROJECT GRANTS	16.560		RESEARCH AND SERVICE FOUNDATION
NATIONAL INSTITUTE OF JUSTICE RESEARCH, EVALUATION, AND			RUTGERS, THE STATE UNIVERSITY OF
DEVELOPMENT PROJECT GRANTS	16.560		NEW JERSEY
NATIONAL INSTITUTE OF JUSTICE RESEARCH, EVALUATION, AND DEVELOPMENT PROJECT GRANTS	16.560		RUTGERS, THE STATE UNIVERSITY OF NEW JERSEY
NATIONAL INSTITUTE OF JUSTICE RESEARCH, EVALUATION, AND DEVELOPMENT PROJECT GRANTS	16.560		URBAN INSTITUTE
NATIONAL INSTITUTE OF JUSTICE RESEARCH, EVALUATION, AND			
DEVELOPMENT PROJECT GRANTS	16.560		
CHIME VICTIM ASSISTANCE	16 575		KENNESAW STATE UNIVERSITY  RESEARCH AND SERVICE
CRIME VICTIM ASSISTANCE	16.575		FOUNDATION
CRIME VICTIM ASSISTANCE	16.575		
CRIME VICTIM COMPENSATION	16.576		

Indented and italicized award lines indicate pass-through funding.

Identifying Number Assigned By Funder Pass-Through Entity	Total Amount Provided to Sub-Recipients	Federal Expenditures	Federal Program Total	Cluster Name	Cluster Total
GABU01072019		\$25,000	\$48,962	N/A	\$0
		\$23,962	\$48,962	N/A	\$0
		\$54,457	\$54,457	N/A	\$0
19100033134105		\$5,917	\$5,917	RESEARCH AND DEVELOPMENT	\$1,146,369,265
63828383-11		\$16,810	\$82,839	RESEARCH AND DEVELOPMENT	\$1,146,369,265
03020303-11		\$66,029	\$82,839	RESEARCH AND DEVELOPMENT	\$1,146,369,265
		\$00,029	702,033	RESEARCH AND DEVELOPMENT	Ş1,140,30 <i>3</i> ,203
63828383-12		\$1,875	\$58,260	RESEARCH AND DEVELOPMENT	\$1,146,369,265
	\$25,003	\$56,385	\$58,260	RESEARCH AND DEVELOPMENT	\$1,146,369,265
		\$12,616	\$12,616	RESEARCH AND DEVELOPMENT	\$1,146,369,265
		\$309,163	\$309,163	RESEARCH AND DEVELOPMENT	\$1,146,369,265
		\$219,011	\$219,011	RESEARCH AND DEVELOPMENT	\$1,146,369,265
AV18-GA-01	\$1,000	\$28,885	\$28,885	RESEARCH AND DEVELOPMENT	\$1,146,369,265
2-561570.UGA		\$77,291	\$77,291	RESEARCH AND DEVELOPMENT	\$1,146,369,265
	\$98,702	\$1,244,805	\$1,247,764	N/A	\$0
		\$2,959	\$1,247,764	RESEARCH AND DEVELOPMENT	\$1,146,369,265
	¢402.172	\$11,990	\$11,990 \$1,179,113	RESEARCH AND DEVELOPMENT N/A	\$1,146,369,265 \$0
	\$492,172	\$1,179,113 \$17,202	\$1,179,113	RESEARCH AND DEVELOPMENT	\$1,146,369,265
		\$17,202	\$17,202	RESEARCH AND DEVELOPMENT	\$1,140,309,203
63828383-13		\$13,558	\$531,891	N/A	\$0
	¢2.402	¢E10 222	¢E21 901	DECEARCH AND DEVELOPMENT	¢1 146 260 26E
	\$3,482	\$518,333	\$531,891	RESEARCH AND DEVELOPMENT N/A	\$1,146,369,265 \$0
		\$249,106 \$71,173	\$249,106 \$71,173	RESEARCH AND DEVELOPMENT	\$1,146,369,265
	\$1,318,813	\$39,571,990			
	\$648,578	\$699,326	\$699,326	N/A	\$0
	\$35,610	\$212,955	\$212,955	RESEARCH AND DEVELOPMENT	\$1,146,369,265
		\$660	\$660	N/A	\$0
	\$6,980	\$22,189	\$22,189	N/A	\$0
		\$262,042	\$262,042	N/A	\$0
	\$323,780	\$574,685	\$574,685	N/A	\$0
		\$392,928	\$392,928	N/A	\$0
		\$78,830	\$78,830	N/A	\$0
CON006958		\$85,306	\$780,815	N/A	\$0
2016-MU-CX-K011		\$11,443	\$780,815	RESEARCH AND DEVELOPMENT	\$1,146,369,265
CON012116		\$31,244	\$780,815	RESEARCH AND DEVELOPMENT	\$1,146,369,265
CON013345		\$15,703	\$780,815	RESEARCH AND DEVELOPMENT	\$1,146,369,265
01749-0001-GTARC-01		\$6,911	\$780,815	RESEARCH AND DEVELOPMENT	\$1,146,369,265
017-45 0001 0 TANC-01		\$630,208	\$780,815	RESEARCH AND DEVELOPMENT	\$1,146,369,265
				DESCARCE AND DEVELOPIVIENT	31.140.305.205
		\$030,208	\$760,013		, , ,,,,,,,,,
2015-VA-GX-0057				N/A	
2015-VA-GX-0057	\$60,410,627	\$29,950 \$83,474,964	\$83,504,914 \$83,504,914		<i>\$0</i> \$0

		Additional	
	Federal	Additional Award	Name of Funder
	CFDA	Identification	Pass-Through
Federal Awarding Agency/Program Title	Number	(Optional)	Entity
CRIME VICTIM ASSISTANCE/DISCRETIONARY GRANTS	16.582		
CRIME VICTIM ASSISTANCE/DISCRETIONARY GRANTS	16.582		EQUAL JUSTICE WORKS
			GEORGIA COALITION AGAINST
CRIME VICTIM ASSISTANCE/DISCRETIONARY GRANTS	16.582		DOMESTIC VIOLENCE
DRUG COURT DISCRETIONARY GRANT PROGRAM	16.585		
VIOLENCE AGAINST WOMEN FORMULA GRANTS	16.588		
GRANTS TO ENCOURAGE ARREST POLICIES AND ENFORCEMENT OF	16 500		
PROTECTION ORDERS PROGRAM RESIDENTIAL SUBSTANCE ABUSE TREATMENT FOR STATE PRISONERS	16.590 16.593		
CORRECTIONS TRAINING AND STAFF DEVELOPMENT	16.601		
STATE CRIMINAL ALIEN ASSISTANCE PROGRAM	16.606		
PROJECT SAFE NEIGHBORHOODS	16.609		
PROJECT SAFE NEIGHBORHOODS	16.609		
PUBLIC SAFETY PARTNERSHIP AND COMMUNITY POLICING GRANTS	16.710		
JUVENILE MENTORING PROGRAM	16.726		NATIONAL 4-H COUNCIL
JUVENILE MENTORING PROGRAM	16.726		
SPECIAL DATA COLLECTIONS AND STATISTICAL STUDIES	16.734		
EDWARD BYRNE MEMORIAL JUSTICE ASSISTANCE GRANT PROGRAM	16.738		
DNA BACKLOG REDUCTION PROGRAM	16.741		
PAUL COVERDELL FORENSIC SCIENCES IMPROVEMENT GRANT PROGRAM	16.742		
CRIMINAL AND JUVENILE JUSTICE AND MENTAL HEALTH	46 745		SULTON COUNTY
COLLABORATION PROGRAM	16.745		FULTON COUNTY
CRIMINAL AND JUVENILE JUSTICE AND MENTAL HEALTH COLLABORATION PROGRAM	16.745		NEWTON COUNTY
EDWARD BYRNE MEMORIAL COMPETITIVE GRANT PROGRAM	16.751		NEWTON COONT
SECOND CHANCE ACT REENTRY INITIATIVE	16.812		
JOHN R. JUSTICE PROSECUTORS AND DEFENDERS INCENTIVE ACT	16.816		
			THE COUNCIL OF STATE
JUSTICE REINVESTMENT INITIATIVE	16.827		GOVERNMENTS
INNOVATIVE RESPONSES TO BEHAVIOR IN THE COMMUNITY: SWIFT,			
CERTAIN, AND FAIR SUPERVISION PROGRAM	16.828		
NATIONAL SEXUAL ASSAULT KIT INITIATIVE	16.833		
BODY WORN CAMERA POLICY AND IMPLEMENTATION	16.835		
COMPREHENSIVE OPIOID, STIMULANT, AND SUBSTANCE ABUSE	46.000		INSTITUTE FOR
PROGRAM	16.838		INTERGOVERNMENTAL RESEARCH
COMPREHENSIVE OPIOID, STIMULANT, AND SUBSTANCE ABUSE PROGRAM	16.838		
STOP SCHOOL VIOLENCE	16.839		BEN HILL COUNTY
STOP SCHOOL VIOLENCE	16.839		COFFEE COUNTY
			RICHMOND COUNTY SCHOOL
STOP SCHOOL VIOLENCE	16.839		DISTRICT
OPIOID AFFECTED YOUTH INITIATIVE	16.842		
EQUITABLE SHARING PROGRAM	16.922		
DOJ FBI JTTF OCDETF OVERTIME	16.U09	FS11404	
FBI NGMOTF	16.U10	FS11402	
DHS SLOT OR ICE OT	16.U11	FS 13401	
DEA OVERTIME	16.U12	29001	
FEDERAL OVERTIME AGREEMENTS	16.U13	DOJ AND FBI TASK FORCE AGREEMENTS	
FEDERAL OVER TIIVIE AGREEIVIEN 13	10.013	ICE OVERTIME	
JOINT LAW ENFORCEMENT OPERATIONS	16.U14	REIMBURSEMENT	
TOTAL DEPARTMENT OF JUSTICE	10.01.	NEIWID OND EWIETT	
DEPARTMENT OF LABOR			
LABOR FORCE STATISTICS	17.002		
COMPENSATION AND WORKING CONDITIONS	17.002		
EMPLOYMENT SERVICE/WAGNER-PEYSER FUNDED ACTIVITIES	17.207		
UNEMPLOYMENT INSURANCE	17.225		
COVID-19-UNEMPLOYMENT INSURANCE	17.225	COVID-19	
SENIOR COMMUNITY SERVICE EMPLOYMENT PROGRAM	17.235		
TRADE ADJUSTMENT ASSISTANCE	17.245		
WIOA ADULT PROGRAM	17.258		ATLANTA REGIONAL COMMISSION

Indented and italicized award lines indicate pass-through funding.

Identifying Number Assigned By Funder Pass-Through Entity	Total Amount Provided to Sub-Recipients	Federal Expenditures	Federal Program Total	Cluster Name	Cluster Total
	\$425,022	\$463,313	\$536,548	N/A	\$0
2018CVJC		\$63,689	\$536,548	RESEARCH AND DEVELOPMENT	\$1,146,369,265
SGCADRE531340CV		\$9,546	\$536,548	RESEARCH AND DEVELOPMENT	\$1,146,369,265
	\$25,326	\$83,262	\$83,262	N/A	\$0
	\$3,880,857	\$5,162,318	\$5,162,318	N/A	\$0
		\$32,309	\$32,309	N/A	\$0
	\$61,072	\$273,056	\$273,056	N/A	\$0
	Ç01,072	\$69,888	\$69,888	N/A	\$0
		\$4,240,172	\$4,240,172	N/A	\$0
	\$154,411	\$242,745	\$244,956	N/A	\$0
	Ţ ·, ·	\$2,211	\$244,956	RESEARCH AND DEVELOPMENT	\$1,146,369,265
		\$450,665	\$450,665	N/A	\$0
2018-JU-FX-0005		\$37,087	\$192,652	N/A	\$0
	\$40,729	\$155,565	\$192,652	RESEARCH AND DEVELOPMENT	\$1,146,369,265
		\$118,157	\$118,157	N/A	\$0
	\$2,731,100	\$5,501,310	\$5,501,310	N/A	\$0
		\$1,603,840	\$1,603,840	N/A	\$0
		\$479,896	\$479,896	N/A	\$0
SCFULRE531267CV		\$2,061	\$12,842	RESEARCH AND DEVELOPMENT	\$1,146,369,265
2017MOBX0024		\$10,781	\$12,842	RESEARCH AND DEVELOPMENT	\$1,146,369,265
		-\$515	-\$515	N/A	\$0
		\$714,542	\$714,542	N/A	\$0
		\$52,339	\$52,339	N/A	\$0
31801		\$207,790	\$207,790	N/A	\$0
		\$8,120	\$8,120	N/A	\$0
	\$542,665	\$906,690	\$906,690	N/A	\$0
		\$3,452	\$3,452	N/A	\$0
38000_SFY20		\$73,469	\$126,777	N/A	\$0
	\$38,258	\$53,308	\$126,777	N/A	\$0
2018SVWX0011	\$30,230	\$87,797	\$160,602	N/A	\$0
2018SVWX0057		\$71,256	\$160,602	N/A	\$0
SUBAWARD NO. 34100-1		\$1,549	\$160,602	N/A	\$0
	4	\$106,307	\$106,307	N/A	\$0
	\$1,113	\$614,249	\$614,249	N/A	\$0
		\$18,796	\$18,796	N/A	\$0
		\$13,277 \$7,785	\$13,277 \$7,785	N/A N/A	\$0 \$0
		\$208,120	\$208,120	N/A	\$0
		\$265,549	\$265,549	N/A	\$0
		\$7,120	\$7,120	N/A	\$0
	\$69,326,128	\$119,500,643			
		\$1,599,701	\$1,599,701	N/A	\$0
		\$191,567	\$191,567	N/A	\$0
		\$13,331,482	\$13,331,482		\$19,245,890
		\$2,291,151,599	\$10,286,072,612	N/A	\$0 \$0
	\$1,772,513	\$7,994,921,013 \$1,813,385	\$10,286,072,612 \$1,813,385	N/A N/A	\$0 \$0
	71,772,313	\$3,965,742	\$3,965,742	N/A	\$0
WD1817.2		\$399,180	\$33,539,061	WIOA CLUSTER	\$109,527,165
		,,	,//		,,,-55

		Additional	
	Federal	Award	Name of Funder
	CFDA	Identification	Pass-Through
Federal Awarding Agency/Program Title	Number	(Optional)	Entity
IAWAA ADWIT DDOGDAAA	47.250		CENTRAL SAVANNAH RIVER AREA
WIOA ADULT PROGRAM	17.258		REGIONAL COMMISSION
WIOA ADULT PROGRAM	17.258		DEKALB COUNTY
WIOA ADULT PROGRAM	17.258		GEORGIA MOUNTAINS REGIONAL COMMISSION
			MIDDLE GEORGIA CONSORTIUM,
WIOA ADULT PROGRAM	17.258		INC. NORTHEAST GEORGIA REGIONAL
WIOA ADULT PROGRAM	17.258		COMMISSION
WIOA ADULT PROGRAM	17.258		NORTHEAST GEORGIA REGIONAL COMMISSION
WIOA ADULT PROGRAM	17.258		NORTHWEST GEORGIA REGIONAL COMMISSION
WIGHTIBELTTHOSIDIM	17.230		NORTHWEST GEORGIA REGIONAL
WIOA ADULT PROGRAM	17.258		COMMISSION
WIOA ADULT PROGRAM	17.258		NORTHWEST GEORGIA REGIONAL COMMISSION
			RIVER VALLEY REGIONAL
WIOA ADULT PROGRAM	17.258		COMMISSION
WIOA ADULT PROGRAM	17.258		SOUTHERN GEORGIA REGIONAL COMMISSION
			SOUTHERN GEORGIA REGIONAL
WIOA ADULT PROGRAM	17.258		COMMISSION
			WEST CENTRAL GEORGIA WORKFORCE DEVELOPMENT
WIOA ADULT PROGRAM	17.258		CORPORATION
WIOA ADULT PROGRAM	17.258		
WIOA YOUTH ACTIVITIES	17.259		DEKALB COUNTY
WONTEGHTACHTALS	17.233		GEORGIA MOUNTAINS REGIONAL
WIOA YOUTH ACTIVITIES	17.259		COMMISSION
WIOA YOUTH ACTIVITIES	17.259		GEORGIA MOUNTAINS REGIONAL COMMISSION
WIDA TOUTH ACTIVITIES	17.259		MIDDLE GEORGIA CONSORTIUM,
WIOA YOUTH ACTIVITIES	17.259		INC.
			NORTHEAST GEORGIA REGIONAL
WIOA YOUTH ACTIVITIES	17.259		COMMISSION NORTHEAST GEORGIA REGIONAL
WIOA YOUTH ACTIVITIES	17.259		COMMISSION
			NORTHWEST GEORGIA REGIONAL
WIOA YOUTH ACTIVITIES	17.259		COMMISSION
WIOA YOUTH ACTIVITIES	17.259		SOUTHERN GEORGIA REGIONAL COMMISSION
WIGA TOUTH ACTIVITIES	17.233		SOUTHERN GEORGIA REGIONAL
WIOA YOUTH ACTIVITIES	17.259		COMMISSION
			WEST CENTRAL GEORGIA
WIOA YOUTH ACTIVITIES	17.259		WORKFORCE DEVELOPMENT CORPORATION
WIOA YOUTH ACTIVITIES	17.259		CONFONATION
WIOA PILOTS, DEMONSTRATIONS, AND RESEARCH PROJECTS	17.261		
H-1B JOB TRAINING GRANTS	17.268		
WORK OPPORTUNITY TAX CREDIT PROGRAM (WOTC)	17.271		
TEMPORARY LABOR CERTIFICATION FOR FOREIGN WORKERS	17.273		
YOUTHBUILD	17.274		FUTURE SEEKERS, INC.
YOUTHBUILD	17.274		CEORCIA MOUNTAING DECIONAL
WIOA NATIONAL DISLOCATED WORKER GRANTS / WIA NATIONAL EMERGENCY GRANTS	17.277		GEORGIA MOUNTAINS REGIONAL COMMISSION
COVID-19-WIOA NATIONAL DISLOCATED WORKER GRANTS / WIA	11.2//		COIVIIVII 331OIV
NATIONAL EMERGENCY GRANTS	17.277	COVID-19	
			THREE RIVERS REGIONAL
WIOA DISLOCATED WORKER FORMULA GRANTS	17.278		COMMISSION

Indented and italicized award lines indicate pass-through funding.

Identifying Number Assigned By Funder Pass-Through Entity	Total Amount Provided to Sub-Recipients	Federal Expenditures	Federal Program Total	Cluster Name	Cluster Total
WIOA1		\$136,431	\$33,539,061	WIOA CLUSTER	\$109,527,165
AA323611855A13/AA30743 1755A13/AA332241955A13		\$76,611	\$33,539,061	WIOA CLUSTER	\$109,527,165
FY19ADULT		\$145,719	\$33,539,061	WIOA CLUSTER	\$109,527,165
17-11-20-AD		\$443,279	\$33,539,061	WIOA CLUSTER	\$109,527,165
25860		\$123,567	\$33,539,061	WIOA CLUSTER	\$109,527,165
3549A		\$1,427,669	\$33,539,061	WIOA CLUSTER	\$109,527,165
01-15-108-CA1		\$276,736	\$33,539,061	WIOA CLUSTER	\$109,527,165
01-15-114		\$387,374	\$33,539,061	WIOA CLUSTER	\$109,527,165
82717001		\$258,788	\$33,539,061	WIOA CLUSTER	\$109,527,165
11-15-16-08-015`		\$236,808	\$33,539,061	WIOA CLUSTER	\$109,527,165
19-06, 19-08 AA-32361-18-55-A-13 AND		\$898,675	\$33,539,061	WIOA CLUSTER	\$109,527,165
AA-33224-19-55-A-13 A		\$387,553	\$33,539,061	WIOA CLUSTER	\$109,527,165
270529166A		\$84,834	\$33,539,061	WIOA CLUSTER	\$109,527,165
	\$25,498,151	\$28,255,837	\$33,539,061	WIOA CLUSTER	\$109,527,165
AA323611855A13/AA30743 1755A13/AA332241955A13 2		\$8,949	\$28,601,959	WIOA CLUSTER	\$109,527,165
25753		\$72,802	\$28,601,959	WIOA CLUSTER	\$109,527,165
WIOA YOUTH		\$217,874	\$28,601,959	WIOA CLUSTER	\$109,527,165
17-11-24-OSY		\$267,790	\$28,601,959	WIOA CLUSTER	\$109,527,165
25996		\$158,878	\$28,601,959	WIOA CLUSTER	\$109,527,165
3549Y		\$36,508	\$28,601,959	WIOA CLUSTER	\$109,527,165
01-15-20-989		\$590,987	\$28,601,959	WIOA CLUSTER	\$109,527,165
19-06, 19-07 AA-32361-18-55-A-13 AND		\$208,451	\$28,601,959	WIOA CLUSTER	\$109,527,165
AA-33224-19-55-A-13 B		\$3,339	\$28,601,959	WIOA CLUSTER	\$109,527,165
270529166B		\$233,125	\$28,601,959	WIOA CLUSTER	\$109,527,165
	\$24,763,739	\$26,803,256	\$28,601,959	WIOA CLUSTER	\$109,527,165
		\$180,614	\$180,614	N/A	\$0
		\$1,422,429	\$1,422,429	N/A	\$0
		\$561,164	\$561,164	N/A	\$0
25220		\$477,267	\$477,267	N/A	\$0
35320		<i>\$76,070</i> \$76,578	\$152,648 \$152,648	<i>N/A</i> N/A	<i>\$0</i> \$0
		ψ, 0,3, 0	7102,040	.,,,,	
WIOA NAVIGATOR		\$46,133	\$423,814	N/A	\$0
		\$377,681	\$423,814	N/A	\$0
STRRC0001146801		\$6,125	\$47,392,270	RESEARCH AND DEVELOPMENT	\$1,146,369,265

Federal Awarding Agency/Program Title	Federal CFDA Number	Additional Award Identification (Optional)	Name of Funder Pass-Through Entity
, Jan 171 - 181 - 111		, , ,	MIDDLE GEORGIA CONSORTIUM,
WIOA DISLOCATED WORKER FORMULA GRANTS	17.278		INC. MIDDLE GEORGIA CONSORTIUM,
WIOA DISLOCATED WORKER FORMULA GRANTS	17.278		INC. NORTHEAST GEORGIA REGIONAL
WIOA DISLOCATED WORKER FORMULA GRANTS	17.278		COMMISSION
WIOA DISLOCATED WORKER FORMULA GRANTS	17.278		RIVER VALLEY REGIONAL COMMISSION
WIOA DISLOCATED WORKER FORMULA GRANTS	17.278		SOUTHERN GEORGIA REGIONAL COMMISSION
WIOA DISLOCATED WORKER FORMULA GRANTS	17.278		SOUTHERN GEORGIA REGIONAL COMMISSION
			WEST CENTRAL GEORGIA WORKFORCE DEVELOPMENT
WIOA DISLOCATED WORKER FORMULA GRANTS	17.278		CORPORATION
WIOA DISLOCATED WORKER FORMULA GRANTS	17.278		
WIOA DISLOCATED WORKER NATIONAL RESERVE DEMONSTRATION GRANTS	17.280		
OCCUPATIONAL SAFETY AND HEALTH SUSAN HARWOOD TRAINING	17 500		
GRANTS OCCUPATIONAL SAFETY AND HEALTH SUSAN HARWOOD TRAINING	17.502		
GRANTS	17.502		
CONSULTATION AGREEMENTS	17.504		
MINE HEALTH AND SAFETY GRANTS	17.600		
JOBS FOR VETERANS STATE GRANTS	17.801		
TOTAL DEPARTMENT OF LABOR			
DEPARTMENT OF STATE			
ACADEMIC EXCHANGE PROGRAMS - UNDERGRADUATE PROGRAMS	19.009		IREX
ACADEMIC EXCHANGE PROGRAMS - UNDERGRADUATE PROGRAMS	19.009		IREX
			KENNESAW STATE UNIVERSITY RESEARCH AND SERVICE
ACADEMIC EXCHANGE PROGRAMS - UNDERGRADUATE PROGRAMS	19.009		FOUNDATION
ACADEMIC EXCHANGE PROGRAMS - UNDERGRADUATE PROGRAMS	19.009		WORLD LEARNING, INC.
ACADEMIC EXCHANGE PROGRAMS - UNDERGRADUATE PROGRAMS	19.009		WORLD LEARNING, INC.
ENVIRONMENTAL AND SCIENTIFIC PARTNERSHIPS AND PROGRAMS	19.017		VENTUREWELL
INTERNATIONAL PROGRAMS TO COMBAT HUMAN TRAFFICKING	19.019		
GLOBAL THREAT REDUCTION	19.033		
PUBLIC DIPLOMACY PROGRAMS	19.040		
ACADEMIC EXCHANGE PROGRAMS - ENGLISH LANGUAGE PROGRAMS	19.421		FHI 360
ACADEMIC EXCHANGE PROGRAMS - ENGLISH LANGUAGE PROGRAMS	19.421		FHI 360
AEECA/ESF PD PROGRAMS	19.900		
EXPORT CONTROL AND RELATED BORDER SECURITY	19.901		
TOTAL DEPARTMENT OF STATE			
DEPARTMENT OF TRANSPORTATION			
AIRPORT IMPROVEMENT PROGRAM	20.106		THE NATIONAL INSTITUTE OF
AVIATION RESEARCH GRANTS	20.108		AEROSPACE
AVIATION RESEARCH GRANTS	20.108		UNIVERSITY OF FLORIDA
AVIATION RESEARCH GRANTS	20.108		
AIR TRANSPORTATION CENTERS OF EXCELLENCE	20.109		
On our our services	_0.103		

Indented and italicized award lines indicate pass-through funding.

Identifying Number Assigned By Funder Pass-Through Entity	Total Amount Provided to Sub-Recipients	Federal Expenditures	Federal Program Total	Cluster Name	Cluster Total
17-11-20-DW		\$507,572	\$47,392,270	WIOA CLUSTER	\$109,527,165
WIA2019		\$83,535	\$47,392,270	WIOA CLUSTER	\$109,527,165
3549D		\$133,388	\$47,392,270	WIOA CLUSTER	\$109,527,165
31-15-16-08-015		\$12,575	\$47,392,270	WIOA CLUSTER	\$109,527,165
19-06		\$31,335	\$47,392,270	WIOA CLUSTER	\$109,527,165
AA-32361-18-55-A-13 AND AA-33224-19-55-A-13 C		\$1,224	\$47,392,270	WIOA CLUSTER	\$109,527,165
581656795		\$272,455	\$47,392,270	WIOA CLUSTER	\$109,527,165
381030793	\$36,557,809	\$46,344,061	\$47,392,270	WIOA CLUSTER	\$109,527,165
		\$144,793	\$144,793	N/A	\$0
		\$182,583	\$288,829	N/A	\$0
		7102,303	7200,023	N/A	J.C
		\$106,246	\$288,829	RESEARCH AND DEVELOPMENT	\$1,146,369,265
		\$1,453,802	\$1,453,802	N/A	\$0
		\$184,220	\$184,220	N/A	\$0
		\$5,914,408	\$5,914,408	EMPLOYMENT SERVICE CLUSTER	\$19,245,890
	\$88,592,212	\$10,427,711,767			
198803		\$170,765	\$476,221	RESEARCH AND DEVELOPMENT	\$1,146,369,265
CON011488		\$140,010	\$476,221	RESEARCH AND DEVELOPMENT	\$1,146,369,265
S-ECAGD-15-CA-1074-001		\$140,435	\$476,221	RESEARCH AND DEVELOPMENT	\$1,146,369,265
CBSA18-UGA01		\$12,751	\$476,221	RESEARCH AND DEVELOPMENT	\$1,146,369,265
RWLIN0001130001		\$12,260	\$476,221	RESEARCH AND DEVELOPMENT	\$1,146,369,265
23961	\$14,584	\$18,974	\$18,974	RESEARCH AND DEVELOPMENT	\$1,146,369,265
	\$158,920	\$750,430	\$750,430	RESEARCH AND DEVELOPMENT	\$1,146,369,265
		\$80,765	\$80,765	RESEARCH AND DEVELOPMENT	\$1,146,369,265
		\$38,787	\$38,787	RESEARCH AND DEVELOPMENT	\$1,146,369,265
CON011276		\$28,253	\$73,631	N/A	\$0
CON013088		\$45,378	\$73,631	N/A	\$0
		\$32,520	\$32,520	RESEARCH AND DEVELOPMENT	\$1,146,369,265
		-\$1,241	-\$1,241	RESEARCH AND DEVELOPMENT	\$1,146,369,265
	\$173,504	\$1,470,087			
	\$31,722,276	\$32,379,999	\$32,379,999	N/A	\$0
V46 0222 0772		4=0.400	4004 400	DECEARCH AND DELETION OF THE	¢4 440 000 0==
X16-8329-GTRC		\$78,183 \$77,276	\$361,138	RESEARCH AND DEVELOPMENT	\$1,146,369,265
UFDSP00011673-PROJ. D		<i>\$77,376</i> \$205,579	\$361,138 \$361,138	RESEARCH AND DEVELOPMENT RESEARCH AND DEVELOPMENT	<i>\$1,146,369,265</i> \$1,146,369,265
	\$23,811	\$2,071,714	\$2,071,714	RESEARCH AND DEVELOPMENT	\$1,146,369,265

	Federal CFDA	Additional Award Identification	Name of Funder Pass-Through
Federal Awarding Agency/Program Title	Number	(Optional)	Entity
3 3 7		(spins)	THE NATIONAL ACADEMIES OF
			SCIENCES, ENGINEERING, AND
HIGHWAY RESEARCH AND DEVELOPMENT PROGRAM	20.200		MEDICINE
			KENNESAW STATE UNIVERSITY RESEARCH AND SERVICE
HIGHWAY RESEARCH AND DEVELOPMENT PROGRAM	20.200		FOUNDATION
			KENNESAW STATE UNIVERSITY
			RESEARCH AND SERVICE
HIGHWAY RESEARCH AND DEVELOPMENT PROGRAM	20.200		FOUNDATION
			KENNESAW STATE UNIVERSITY
HIGHWAY RESEARCH AND DEVELOPMENT PROGRAM	20.200		RESEARCH AND SERVICE FOUNDATION
HIGHWAY RESEARCH AND DEVELOPMENT PROGRAM	20.200		OKLAHOMA STATE UNIVERSITY
THE THE THE SET THE SE	20,200		THE NATIONAL ACADEMIES OF
			SCIENCES, ENGINEERING, AND
HIGHWAY RESEARCH AND DEVELOPMENT PROGRAM	20.200		MEDICINE
			THE NATIONAL ACADEMIES OF
LUCULANA DECEARCIA AND DEVELOPMENT DROCDAM	20.200		SCIENCES, ENGINEERING, AND
HIGHWAY RESEARCH AND DEVELOPMENT PROGRAM	20.200		MEDICINE THE NATIONAL ACADEMIES OF
			SCIENCES, ENGINEERING, AND
HIGHWAY RESEARCH AND DEVELOPMENT PROGRAM	20.200		MEDICINE
HIGHWAY PLANNING AND CONSTRUCTION	20.205		
HIGHWAY PLANNING AND CONSTRUCTION	20.205		ICF INTERNATIONAL, INC.
HIGHWAY PLANNING AND CONSTRUCTION	20.205		UNIVERSITY OF NEVADA
HIGHWAY PLANNING AND CONSTRUCTION	20.205		
HIGHWAY TRAINING AND EDUCATION	20.215		
HIGHWAY TRAINING AND EDUCATION	20.215		
MOTOR CARRIER SAFETY ASSISTANCE	20.218		
RECREATIONAL TRAILS PROGRAM	20.219		
TRANSPORTATION INFRASTRUCTURE FINANCE AND INNOVATION ACT			
(TIFIA) PROGRAM	20.223		
COMMERCIAL DRIVER'S LICENSE PROGRAM IMPLEMENTATION GRANT	20.232		
COMMERCIAL MOTOR VEHICLE OPERATOR SAFETY TRAINING GRANTS MOTOR CARRIER SAFETY ASSISTANCE HIGH PRIORITY ACTIVITIES GRANTS	20.235		
AND COOPERATIVE AGREEMENTS	20.237		
RAILROAD RESEARCH AND DEVELOPMENT	20.313		
HIGH-SPEED RAIL CORRIDORS AND INTERCITY PASSENGER RAIL SERVICE	20.010		
CAPITAL ASSISTANCE GRANTS	20.319		
FEDERAL TRANSIT CAPITAL INVESTMENT GRANTS	20.500		
METROPOLITAN TRANSPORTATION PLANNING AND STATE AND NON-			
METROPOLITAN PLANNING AND RESEARCH	20.505		
FEDERAL TRANSIT FORMULA GRANTS	20.507		
COVID-19-FEDERAL TRANSIT FORMULA GRANTS	20.507	COVID-19	
FORMULA GRANTS FOR RURAL AREAS AND TRIBAL TRANSIT PROGRAM	20.509		
ENHANCED MODILITY OF CENTODS AND INDIVIDUALS WITH DISABILITIES	20 512		
ENHANCED MOBILITY OF SENIORS AND INDIVIDUALS WITH DISABILITIES	20.513		
JOB ACCESS AND REVERSE COMMUTE PROGRAM	20.516		
305710023071113 112721102 00111111072 1 110 011111111	20.510		
NEW FREEDOM PROGRAM	20.521		
STATE OF GOOD REPAIR GRANTS PROGRAM	20.525		
BUSES AND BUS FACILITIES FORMULA, COMPETITIVE, AND LOW OR NO			
EMISSIONS PROGRAMS	20.526		
RAIL FIXED GUIDEWAY PUBLIC TRANSPORTATION SYSTEM STATE SAFETY	20.520		
OVERSIGHT FORMULA GRANT PROGRAM	20.528		CEORCIA COUTUERA LIANVERCITY
			GEORGIA SOUTHERN UNIVERSITY
STATE AND COMMUNITY HIGHWAY SAFETY	20.600		RESEARCH AND SERVICE FOUNDATION, INC.
STATE AND COMMUNITY HIGHWAY SAFETY	20.600		TOUNDATION, INC.
STATE AND COMMONITY MICHWAY SALEM	20.000		

Indented and italicized award lines indicate pass-through funding.

Identifying Number Assigned By Funder Pass-Through Entity	Total Amount Provided to Sub-Recipients	Federal Expenditures	Federal Program Total	Cluster Name	Cluster Total
FELLOWSHIP FOR MOSES IKE-					
SEP 2		\$24,000	\$243,631	N/A	\$0
					·
					,
RP 18-22/I.O. 2015-03		\$8,413	\$243,631	RESEARCH AND DEVELOPMENT	\$1,146,369,265
RP 18-28		\$28,098	\$243,631	RESEARCH AND DEVELOPMENT	\$1,146,369,265
22.42.07		44.04	40.40.504		44 446 060 065
RP 19-07		\$11,814	\$243,631	RESEARCH AND DEVELOPMENT	\$1,146,369,265
1-578560-GTRC		\$11,433	\$243,631	RESEARCH AND DEVELOPMENT	\$1,146,369,265
182618L		\$23,185	\$243,631	RESEARCH AND DEVELOPMENT	\$1,146,369,265
200244054		440.050	40.40.504		44 446 060 065
200011051		\$40,256	\$243,631	RESEARCH AND DEVELOPMENT	\$1,146,369,265
HR2044015		\$96,432	\$243,631	RESEARCH AND DEVELOPMENT	\$1,146,369,265
				HIGHWAY PLANNING AND	
	\$99,515,103	\$1,464,567,161	\$1,464,618,641	CONSTRUCTION CLUSTER	\$1,466,095,743
17ANSK0018	\$38,871	\$41,646	\$1,464,618,641	RESEARCH AND DEVELOPMENT	\$1,146,369,265
GR10321		\$10,231	\$1,464,618,641	RESEARCH AND DEVELOPMENT	\$1,146,369,265
		-\$397 \$29,146	\$1,464,618,641 \$45,359	RESEARCH AND DEVELOPMENT N/A	\$1,146,369,265 \$0
		\$16,213	\$45,359	RESEARCH AND DEVELOPMENT	\$1,146,369,265
		, , ,	, ,,,,,,	FEDERAL MOTOR CARRIER SAFETY	, , ,,,,,,,,,,,,,,,,,,,,,,,,,,,,,,,,,,,
		\$8,822,417	\$8,822,417	ASSISTANCE (FMCSA)	\$9,813,900
				HIGHWAY PLANNING AND	
	\$1,421,491	\$1,528,582	\$1,528,582	CONSTRUCTION CLUSTER	\$1,466,095,743
		\$1,541,428	\$1,541,428	N/A	\$0
		\$539,317	\$539,317	N/A	\$0
		\$94,945	\$94,945	N/A	\$0
				FEDERAL MOTOR CARRIER SAFETY	
		\$991,483	\$991,483	ASSISTANCE (FMCSA)	\$9,813,900
		-\$7	-\$7	RESEARCH AND DEVELOPMENT	\$1,146,369,265
		\$154,625	\$154,625	N/A	\$0
		\$2,734,204	\$2,734,204	FEDERAL TRANSIT CLUSTER	\$37,889,970
		, , ,	, , ,		. , ,
	\$2,792,101	\$3,636,812	\$3,636,812	RESEARCH AND DEVELOPMENT	\$1,146,369,265
	\$839,276	\$18,320,635	\$28,347,841	FEDERAL TRANSIT CLUSTER	\$37,889,970
	\$10,027,206	\$10,027,206	\$28,347,841	FEDERAL TRANSIT CLUSTER	\$37,889,970
	\$17,157,166	\$21,999,968	\$21,999,968	N/A TRANSIT SERVICES PROGRAMS	\$0
		\$5,802,615	\$5,802,615	CLUSTER	\$6,177,570
				TRANSIT SERVICES PROGRAMS	
	\$114,229	\$120,045	\$120,045	CLUSTER	\$6,177,570
		- ـ ـ ـ ـ ـ ـ ـ ـ ـ ـ ـ ـ ـ ـ ـ ـ ـ ـ ـ	4	TRANSIT SERVICES PROGRAMS	A
		\$254,910	\$254,910 \$815,442	CLUSTER FEDERAL TRANSIT CLUSTER	\$6,177,570 \$37,889,970
		\$815,442	Ş013, <del>4</del> 42	LEDENAL INANSII CEUSTEN	0/ ۱۶٫۳ د د
	\$5,992,483	\$5,992,483	\$5,992,483	FEDERAL TRANSIT CLUSTER	\$37,889,970
	\$1,304	\$873,184	\$873,184	N/A	\$0
63828383-14		\$2,696	\$9,110,100	HIGHWAY SAFETY CLUSTER	\$16,404,077
03020303-14	\$3,644,503	\$9,107,404	\$9,110,100	HIGHWAY SAFETY CLUSTER	\$16,404,077
	<del>93,044,303</del>	γ <i>3</i> ,±07, <del>τ04</del>	ψ <i>3</i> ,110,100	GITWITT SILETT GEOSTER	910,707,077

	Federal CFDA	Additional Award Identification	Name of Funder Pass-Through
Federal Awarding Agency/Program Title	Number	(Optional)	Entity
NATIONAL HIGHWAY TRAFFIC SAFETY ADMINISTRATION (NHTSA)	20.614		
DISCRETIONARY SAFETY GRANTS AND COOPERATIVE AGREEMENTS E-911 GRANT PROGRAM	20.614 20.615		
L-911 GRANT FROGRAM	20.013		GEORGIA SOUTHERN UNIVERSITY
			RESEARCH AND SERVICE
NATIONAL PRIORITY SAFETY PROGRAMS	20.616		FOUNDATION, INC.
			KENNESAW STATE UNIVERSITY RESEARCH AND SERVICE
NATIONAL PRIORITY SAFETY PROGRAMS	20.616		FOUNDATION
NATIONAL PRIORITY SAFETY PROGRAMS	20.616		
PIPELINE SAFETY PROGRAM STATE BASE GRANT	20.700		
			MISSOURI UNIVERSITY OF SCIENCE
UNIVERSITY TRANSPORTATION CENTERS PROGRAM	20.701		AND TECHNOLOGY
			MISSOURI UNIVERSITY OF SCIENCE
UNIVERSITY TRANSPORTATION CENTERS PROGRAM	20.701		AND TECHNOLOGY
			MISSOURI UNIVERSITY OF SCIENCE
UNIVERSITY TRANSPORTATION CENTERS PROGRAM	20.701		AND TECHNOLOGY
UNIVERSITY TRANSPORTATION CENTERS PROGRAM	20.701		PURDUE UNIVERSITY
UNIVERSITY TRANSPORTATION CENTERS PROGRAM	20.701		TEXAS A&M UNIVERSITY
UNIVERSITY TRANSPORTATION CENTERS PROGRAM	20.701		UNIVERSITY OF FLORIDA UNIVERSITY OF TEXAS AT
UNIVERSITY TRANSPORTATION CENTERS PROGRAM	20.701		ARLINGTON
UNIVERSITY TRANSPORTATION CENTERS PROGRAM	20.701		UNIVERSITY OF TEXAS AT
UNIVERSITY TRANSPORTATION CENTERS PROGRAM	20.701		ARLINGTON
UNIVERSITY TRANSPORTATION CENTERS PROGRAM	20.701		UNIVERSITY OF TEXAS AT
UNIVERSITY TRANSPORTATION CENTERS PROGRAM	20.701		ARLINGTON
INTERAGENCY HAZARDOUS MATERIALS PUBLIC SECTOR TRAINING AND	20.701		AREINGTON
PLANNING GRANTS	20.703		
BIOBASED TRANSPORTATION RESEARCH	20.761		
RESEARCH GRANTS	20.762		AMERICAN PLANNING ASSOCIATION
RESEARCH GRANTS	20.762		ARIZONA STATE UNIVERSITY
RESEARCH GRANTS	20.762		ATMOSPHERIC TECHNOLOGY  SERVICES COMPANY
RESEARCH GRANTS	20.762		CREARE, LLC
RESEARCH GRANTS	20.762		OLD DOMINION UNIVERSITY RESEARCH FOUNDATION
RESEARCH GRAINTS	20.702		THE NATIONAL ACADEMIES OF
			SCIENCES, ENGINEERING, AND
RESEARCH GRANTS	20.762		MEDICINE
NESE/MON GIV WYTS	20.702		WEDICHTE
RESEARCH GRANTS	20.762		TRANSPORTATION RESEARCH BOARD
RESEARCH GRANTS	20.762		TRANSPORTATION RESEARCH BOARD
RESEARCH GRANTS	20.762		TRANSPORTATION RESEARCH BOARD
RESEARCH GRANTS	20.762		TRANSPORTATION RESEARCH BOARD
RESEARCH GRANTS	20.762		TRANSPORTATION RESEARCH BOARD
RESEARCH GRANTS	20.762		UNIVERSITY OF CALIFORNIA, DAVIS
DESEADOH CRANTS	20.762		LINIIVERSITY OF FLORIDA
RESEARCH GRANTS	20.762		UNIVERSITY OF FLORIDA
RESEARCH GRANTS	20.762		UNIVERSITY OF FLORIDA
RESEARCH GRANTS	20.762		UNIVERSITY OF FLORIDA
RESEARCH GRANTS	20.762		UNIVERSITY OF FLORIDA
RESEARCH GRANTS	20.762		UNIVERSITY OF FLORIDA
RESEARCH GRANTS	20.762		UNIVERSITY OF FLORIDA
			UNIVERSITY OF TEXAS AT
RESEARCH GRANTS	20.762		ARLINGTON
25051201102115	00		UNIVERSITY OF TEXAS AT
RESEARCH GRANTS	20.762		ARLINGTON

Indented and italicized award lines indicate pass-through funding.

Identifying Number Assigned By Funder Pass-Through Entity	Total Amount Provided to Sub-Recipients	Federal Expenditures	Federal Program Total	Cluster Name	Cluster Total
		4400.000	4400 000	21/2	40
		\$120,322	\$120,322	N/A	\$0 \$0
		\$93,143	\$93,143	N/A	\$0
63828383-15		\$1,662	\$7,293,977	HIGHWAY SAFETY CLUSTER	\$16,404,077
		7-7	7:,,-		¥25,15 ,,511
YA-2018402TSP-010		\$19,135	\$7,293,977	HIGHWAY SAFETY CLUSTER	\$16,404,077
	\$1,159,393	\$7,273,180	\$7,293,977	HIGHWAY SAFETY CLUSTER	\$16,404,077
		\$1,162,909	\$1,162,909	N/A	\$0
00055082-02A		\$42	\$583,166	RESEARCH AND DEVELOPMENT	\$1,146,369,265
00055082-02B		\$129,309	\$583,166	RESEARCH AND DEVELOPMENT	\$1,146,369,265
00055003 036		ć7C 007	Ć502.466	DECEMBELL AND DELVELOPMENT	Ć4 44C 2CO 2CE
00055082-02C		<i>\$76,897</i>	\$583,166	RESEARCH AND DEVELOPMENT	\$1,146,369,265
16100096-024 12-S171237		\$104,473	\$583,166	RESEARCH AND DEVELOPMENT	\$1,146,369,265
UFDSP00011673		\$160,721 \$0	\$583,166 \$583,166	RESEARCH AND DEVELOPMENT RESEARCH AND DEVELOPMENT	\$1,146,369,265 \$1,146,369,265
UFDSP00011673		\$0	\$583,100	RESEARCH AND DEVELOPMENT	\$1,146,369,265
019-09		\$40,298	\$583,166	RESEARCH AND DEVELOPMENT	\$1,146,369,265
CTEDD 018-02		\$33,341	\$583,166	RESEARCH AND DEVELOPMENT	\$1,146,369,265
CTEDD 019-21		\$38,085	\$583,166	RESEARCH AND DEVELOPMENT	\$1,146,369,265
		4075 000	4075 000		40
		\$375,908	\$375,908	N/A	\$0
ACMT DTD 7/24/19		\$61,013 <i>\$13,283</i>	\$61,013	RESEARCH AND DEVELOPMENT RESEARCH AND DEVELOPMENT	\$1,146,369,265
AGMT DTD 7/24/18 17-166		\$13,283 \$521,313	\$2,433,552 \$2,433,552	RESEARCH AND DEVELOPMENT	\$1,146,369,265 \$1,146,369,265
TACK ORDER 0004 (ROA 053		Ć7F	Ć2 422 FF2	DECEARCH AND DEVELOPMENT	¢1 14C 2C0 2CE
TASK ORDER 0001/BOA 953 6913G618C100008		\$75 \$71,747	\$2,433,552	RESEARCH AND DEVELOPMENT RESEARCH AND DEVELOPMENT	\$1,146,369,265
6913G618C100008		\$/1,/4/	\$2,433,552	RESEARCH AND DEVELOPMENT	\$1,146,369,265
AWARD EXECUTED 9/10/19		\$9,000	\$2,433,552	RESEARCH AND DEVELOPMENT	\$1,146,369,265
HR-01-60		\$207,433	\$2,433,552	RESEARCH AND DEVELOPMENT	\$1,146,369,265
139903		\$38,336	\$2,433,552	RESEARCH AND DEVELOPMENT	\$1,146,369,265
HR 08-102 ITEM 12		\$46,877	\$2,433,552	RESEARCH AND DEVELOPMENT	\$1,146,369,265
NCURD 214		¢27 702	¢2.422.552	DESCRAPCILIAND DEVELOPMENT	¢1 146 260 265
NCHRP-214		\$37,792	\$2,433,552	RESEARCH AND DEVELOPMENT	\$1,146,369,265
TCRP A-43		\$190,778	\$2,433,552	RESEARCH AND DEVELOPMENT	\$1,146,369,265
TCRP J-11(028)		\$0	\$2,433,552	RESEARCH AND DEVELOPMENT	\$1,146,369,265
A17-0183-S002		\$621,764	\$2,433,552	RESEARCH AND DEVELOPMENT	\$1,146,369,265
AMEND #6 (UFDSP00011673		\$1,746	\$2,433,552	RESEARCH AND DEVELOPMENT	\$1,146,369,265
AMEND #7		71,740	72,733,332		Q1,170,303,203
(UFDSP00011673)		\$36,602	\$2,433,552	RESEARCH AND DEVELOPMENT	\$1,146,369,265
UFDSP00011673 - PROJECT		4	4	050540044	44
Q2		\$29,238	\$2,433,552	RESEARCH AND DEVELOPMENT	\$1,146,369,265
UFDSP00011673 (AMEND 4) UFDSP00011673 AMEND 18		\$12,998	\$2,433,552	RESEARCH AND DEVELOPMENT	\$1,146,369,265
PROJ H3		\$6,832	\$2,433,552	RESEARCH AND DEVELOPMENT	\$1,146,369,265
UFDSP00011673 AMEND. 5		\$40,452	\$2,433,552	RESEARCH AND DEVELOPMENT	\$1,146,369,265
CTEDD 018-07		\$25,651	\$2,433,552	RESEARCH AND DEVELOPMENT	\$1,146,369,265
CTEDD 2020		\$13,569	\$2,433,552	RESEARCH AND DEVELOPMENT	\$1,146,369,265

Federal Awarding Agency/Program Title	Federal CFDA Number	Additional Award Identification (Optional)	Name of Funder Pass-Through Entity
3 3 7, 3		` ' '	UNIVERSITY OF TEXAS AT
RESEARCH GRANTS	20.762		ARLINGTON
RESEARCH GRANTS	20.762		
NATIONALLY SIGNIFICANT FREIGHT AND HIGHWAY PROJECTS	20.934		
COVID-19-PPE <sup>1</sup>	20.U15	COVID-19 FACE COVERINGS	
TOTAL DEPARTMENT OF TRANSPORTATION			
DEPARTMENT OF TREASURY			
VOLUNTEER INCOME TAX ASSISTANCE (VITA) MATCHING GRANT			
PROGRAM	21.009		BRENAU UNIVERSITY
EQUITABLE SHARING	21.016		
COVID-19-CORONAVIRUS RELIEF FUND	21.019	COVID-19	
TOTAL DEPARTMENT OF TREASURY			
APPALACHIAN REGIONAL COMMISSION			
APPALACHIAN AREA DEVELOPMENT	23.002		
APPALACHIAN RESEARCH, TECHNICAL ASSISTANCE, AND			
DEMONSTRATION PROJECTS APPALACHIAN RESEARCH, TECHNICAL ASSISTANCE, AND DEMONSTRATION	23.011		EAST TENNESSEE STATE UNIVERSITY
PROJECTS	23.011		
TOTAL APPALACHIAN REGIONAL COMMISSION	25.011		
EQUAL EMPLOYMENT OPPORTUNITY COMMISSION  EMPLOYMENT DISCRIMINATION TITLE VII OF THE CIVIL RIGHTS ACT OF			
1964	30.001		
TOTAL EQUAL EMPLOYMENT OPPORTUNITY COMMISSION			
GENERAL SERVICES ADMINISTRATION			
DONATION OF FEDERAL SURPLUS PERSONAL PROPERTY	39.003		
TOTAL GENERAL SERVICES ADMINISTRATION			
NATIONAL AERONAUTICS & SPACE ADMINISTRATION			
			BAY AREA ENVIRONMENTAL
SCIENCE	43.001		RESEARCH INSTITUTE
SCIENCE	43.001		CLEMSON UNIVERSITY
SCIENCE	43.001		DARTMOUTH COLLEGE
SCIENCE	43.001		FLORIDA INTERNATIONAL UNIVERSITY
			GEORGIA SOUTHERN UNIVERSITY RESEARCH AND SERVICE
SCIENCE	43.001		FOUNDATION, INC.
SCIENCE	43.001		JET PROPULSION LABORATORY
SCIENCE	43.001		JET PROPULSION LABORATORY
SCIENCE	43.001		JET PROPULSION LABORATORY
SCIENCE	43.001		JET PROPULSION LABORATORY
SCIENCE	43.001		JET PROPULSION LABORATORY
SCIENCE	43.001		JET PROPULSION LABORATORY
SCIENCE	43.001		JET PROPULSION LABORATORY
SCIENCE	43.001		JET PROPULSION LABORATORY
SCIENCE	43.001		JET PROPULSION LABORATORY
SCIENCE	43.001		JET PROPULSION LABORATORY
SCIENCE	43.001		JET PROPULSION LABORATORY
SCIENCE	43.001		JET PROPULSION LABORATORY
SCIENCE	43.001		JET PROPULSION LABORATORY

Indented and italicized award lines indicate pass-through funding.

<sup>1 -</sup> COVID-19 non-monetary amounts are unaudited.

Identifying Number Assigned By Funder Pass-Through Entity	Total Amount Provided to Sub-Recipients	Federal Expenditures	Federal Program Total	Cluster Name	Cluster Total
CTEDD 2020-02		\$19,871	\$2,433,552	RESEARCH AND DEVELOPMENT	\$1,146,369,265
C1LDD 2020 02	\$40,227	\$488,195	\$2,433,552	RESEARCH AND DEVELOPMENT	\$1,146,369,265
	, ·-,	\$14,522,022	\$14,522,022	N/A	\$0
		\$6,250	\$6,250	N/A	\$0
	\$174,489,440	\$1,619,733,138			
RBUXX0000970801		\$3,666	\$3,666	RESEARCH AND DEVELOPMENT	\$1,146,369,265
		\$199,159	\$199,159	N/A	\$0
		\$315,079,890	\$315,079,890	N/A	\$0
	_	\$315,282,715			
	\$3,564,833	\$3,617,909	\$3,617,909	N/A	\$0
19-297-1-52.1		\$4,500	\$349,981	N/A	\$0
		\$345,481	\$349,981	N/A	\$0
	\$3,564,833	\$3,967,890			
		\$26,198	\$26,198	N/A	\$0
	_	\$26,198			
		\$3,062,658	\$3,062,658	N/A	\$0
	_	\$3,062,658			
RBAER0000937701		¢11 601	\$11 00 <i>4 6</i> 05	RESEARCH AND DEVELOPMENT	\$1 1/6 260 265
RCLEM0001059301		\$14,684 \$24,161	\$11,094,695 \$11,094,695	RESEARCH AND DEVELOPMENT	\$1,146,369,265 \$1,146,369,265
R1017		\$19,279	\$11,094,695	RESEARCH AND DEVELOPMENT	\$1,146,369,265
800007887-01UG		\$97,890	\$11,094,695	RESEARCH AND DEVELOPMENT	\$1,146,369,265
62020202 46		¢24.004	Ć44 004 C05	DESEADOU AND DEVELOPMENT	Ć4 44C 2CO 2CE
63828383-16 1570950		\$24,084 \$22,962	\$11,094,695 \$11,094,695	RESEARCH AND DEVELOPMENT RESEARCH AND DEVELOPMENT	\$1,146,369,265 \$1,146,369,265
1611139		\$22,962 \$62,438	\$11,094,695	RESEARCH AND DEVELOPMENT	\$1,146,369,265
1614716		\$10,000	\$11,094,695	RESEARCH AND DEVELOPMENT	\$1,146,369,265
1614730		\$7,053	\$11,094,695	RESEARCH AND DEVELOPMENT	\$1,146,369,265
1614809		\$7,382	\$11,094,695	RESEARCH AND DEVELOPMENT	\$1,146,369,265
1616612		-\$5,305	\$11,094,695	RESEARCH AND DEVELOPMENT	\$1,146,369,265
1619992		\$13,666	\$11,094,695	RESEARCH AND DEVELOPMENT	\$1,146,369,265
1626782		\$17,705	\$11,094,695	RESEARCH AND DEVELOPMENT	\$1,146,369,265
1627438		\$60,354	\$11,094,695	RESEARCH AND DEVELOPMENT	\$1,146,369,265
1627988		\$7,804	\$11,094,695	RESEARCH AND DEVELOPMENT	\$1,146,369,265
1631930		\$164,026	\$11,094,695	RESEARCH AND DEVELOPMENT	\$1,146,369,265
1639444 1639653		\$111,318 \$33,475	\$11,094,695 \$11,094,695	RESEARCH AND DEVELOPMENT RESEARCH AND DEVELOPMENT	\$1,146,369,265 \$1,146,369,265
1033033		733,473	711,034,033	NESEATION AND DEVELOPMENT	71,170,303,203

	Federal CFDA	Additional Award Identification	Name of Funder Pass-Through
Federal Awarding Agency/Program Title	Number	(Optional)	Entity
SCIENCE	43.001	(-)	JET PROPULSION LABORATORY
SCIENCE	43.001		JET PROPULSION LABORATORY
SCIENCE	43.001		JET PROPULSION LABORATORY
SCIENCE	43.001		JET PROPULSION LABORATORY
SCIENCE	43.001		JET PROPULSION LABORATORY
SCIENCE	43.001		
SCIENCE	43.001		MASSACHUSETTS INSTITUTE OF TECHNOLOGY
SCIENCE	43.001		NORTH CAROLINA STATE UNIVERSIT
SCIENCE	43.001		NORTH CAROLINA STATE UNIVERSIT
SCIENCE	43.001		NORTHERN ARIZONA UNIVERSITY
SCIENCE	43.001		PENNSYLVANIA STATE UNIVERSITY
SCIENCE	43.001		PREDICTIVE SCIENCE, INC.
SCIENCE	43.001		SOUTHWEST RESEARCH INSTITUTE
56/2/102	101001		SPACE TELESCOPE SCIENCE
SCIENCE	43.001		INSTITUTE
SCIENCE	43.001		
SCIENCE	43.001		SPACE TELESCOPE SCIENCE INSTITUTE
			THE NATIONAL INSTITUTE OF
SCIENCE	43.001		AEROSPACE
			THE NATIONAL INSTITUTE OF
SCIENCE	43.001		AEROSPACE
			THE NATIONAL INSTITUTE OF
SCIENCE	43.001		AEROSPACE
SCIENCE	43.001		THE UNIVERSITY OF ALABAMA IN HUNTSVILLE
			TROUT UNLIMITED - NATIONAL
SCIENCE	43.001		OFFICE
SCIENCE	43.001		UNIVERSITY OF CALIFORNIA, LOS ANGELES
			UNIVERSITY OF CALIFORNIA,
SCIENCE	43.001		RIVERSIDE
SCIENCE	43.001		UNIVERSITY OF CALIFORNIA, SANTA BARBARA
30,2,102	757002		VIRGINIA POLYTECHNIC INSTITUTE
SCIENCE	43.001		AND STATE UNIVERSITY
SCIENCE	43.001		YALE UNIVERSITY
CIENCE	43.001		
ERONAUTICS	43.002		
			ANALYTICAL SERVICES & MATERIALS
AERONAUTICS	43.002		INC.
AFRONAUTICS	42.002		DOOT ALLEN HANNETON INC
AERONAUTICS	43.002		BOOZ ALLEN HAMILTON, INC.
AERONAUTICS	43.002		BOOZ ALLEN HAMILTON, INC.
AERONAUTICS	43.002		CROWN CONSULTING, INC.
AERONAUTICS	43.002		DNC PARKS & RESORTS AT KSC, INC
			GLOBAL TECHNOLOGY CONNECTION
AERONAUTICS	43.002		INC.
AERONAUTICS	43.002		HS ADVANCED CONCEPTS
AERONAUTICS	43.002		IRVINE SENSORS CORPORATION
AERONAUTICS	43.002		IRVINE SENSORS CORPORATION
AERONAUTICS	43.002		JACOBS TECHNOLOGY, INC.
AERONAUTICS	43.002		JACOBS TECHNOLOGY, INC.
AERONAUTICS  AERONAUTICS	43.002		JACOBS TECHNOLOGY, INC.  JACOBS TECHNOLOGY, INC.
AFRONAUTICS	43.002		JACOBS TECHNOLOGY, INC.
AERONAUTICS	43.002		JET PROPULSION LABORATORY
AERONAUTICS	43.002		MAGNOLIA OPTICAL TECHNOLOGIE. INC.
			MILLENNIUM ENGINEERING AND
AERONAUTICS	43.002		INTEGRATION COMPANY
AERONAUTICS	43.002		NATIONAL AEROSPACE SOLUTIONS
			NAVMAR APPLIED SCIENCES
AERONAUTICS	43.002		CORPORATION

Indented and italicized award lines indicate pass-through funding.

Identifying Number Assigned By Funder	Total Amount	Federal	Federal	Cluster	Charten
Pass-Through	Provided to		Program		Cluster
Entity	Sub-Recipients	Expenditures	Total	Name	Total
1639764		\$10,990	\$11,094,695	RESEARCH AND DEVELOPMENT	\$1,146,369,265
1640630		\$21,855	\$11,094,695	RESEARCH AND DEVELOPMENT	\$1,146,369,265
1641334		\$36,290	\$11,094,695	RESEARCH AND DEVELOPMENT	\$1,146,369,265
1642652		\$27,322	\$11,094,695	RESEARCH AND DEVELOPMENT	\$1,146,369,265
1650969		\$4,358	\$11,094,695	RESEARCH AND DEVELOPMENT	\$1,146,369,265
5710004050		\$187,695	\$11,094,695	RESEARCH AND DEVELOPMENT	\$1,146,369,265
2016264601		\$1,139	\$11,094,695	RESEARCH AND DEVELOPMENT	\$1,146,369,265
25,400		\$24,046	\$11,094,695	DESCRIPCII AND DEVELORMENT	\$1,146,369,265
25488 1003545				RESEARCH AND DEVELOPMENT	
		\$25,191	\$11,094,695	RESEARCH AND DEVELOPMENT	\$1,146,369,265
5953-GTRC-NASA-B50G		\$1,863	\$11,094,695	RESEARCH AND DEVELOPMENT	\$1,146,369,265
CON005498		\$134,216	\$11,094,695	RESEARCH AND DEVELOPMENT	\$1,146,369,265
699054X/15.12029		\$168,991	\$11,094,695	RESEARCH AND DEVELOPMENT	\$1,146,369,265
CON005818		\$6,812	\$11,094,695	RESEARCH AND DEVELOPMENT	\$1,146,369,265
CON011669		\$90,415	\$11,094,695	RESEARCH AND DEVELOPMENT	\$1,146,369,265
601050		\$258,945	\$11,094,695	RESEARCH AND DEVELOPMENT	\$1,146,369,265
601063		\$87,670	\$11,094,695	RESEARCH AND DEVELOPMENT	\$1,146,369,265
601065		Ć110 C10	¢11 004 C05	DECEARCH AND DEVELOPMENT	¢1 14C 2CO 2CE
		\$119,618	\$11,094,695	RESEARCH AND DEVELOPMENT	\$1,146,369,265
2019-043		\$54,616	\$11,094,695	RESEARCH AND DEVELOPMENT	\$1,146,369,265
NASAGA2		-\$1,340	\$11,094,695	RESEARCH AND DEVELOPMENT	\$1,146,369,265
2090-S-RB151		\$14,966	\$11,094,695	RESEARCH AND DEVELOPMENT	\$1,146,369,265
S-000728		\$311,833	\$11,094,695	RESEARCH AND DEVELOPMENT	\$1,146,369,265
KK1832		\$65,882	\$11,094,695	RESEARCH AND DEVELOPMENT	\$1,146,369,265
426689-19105		\$44,425	\$11,094,695	RESEARCH AND DEVELOPMENT	\$1,146,369,265
C16N12519 (CON80001051)		\$21,626	\$11,094,695	RESEARCH AND DEVELOPMENT	\$1,146,369,265
,	\$2,270,769	\$8,682,295	\$11,094,695	RESEARCH AND DEVELOPMENT	\$1,146,369,265
	<i>\$2,270,703</i>	\$21,552	\$5,307,787	N/A	\$0
BAART 2019-001		\$66,294	\$5,307,787	RESEARCH AND DEVELOPMENT	\$1,146,369,265
AWARD_CONTRACT_LINE-3-					
20750		\$83,694	\$5,307,787	RESEARCH AND DEVELOPMENT	\$1,146,369,265
S900016BAH		\$552,483	\$5,307,787	RESEARCH AND DEVELOPMENT	\$1,146,369,265
TASK ORDER 023		\$178,167	\$5,307,787	RESEARCH AND DEVELOPMENT	\$1,146,369,265
TO 1 DTD 11/18/15		\$44,611	\$5,307,787	RESEARCH AND DEVELOPMENT	\$1,146,369,265
SIGNED 30 AUG 2019		\$23,000	\$5,307,787	RESEARCH AND DEVELOPMENT	\$1,146,369,265
HSAC-001-CON-ASDL		\$3,538	\$5,307,787	RESEARCH AND DEVELOPMENT	\$1,146,369,265
80NSSC18C0087		\$66,995		RESEARCH AND DEVELOPMENT	
			\$5,307,787		\$1,146,369,265
AGT DTD OCT 5, 2017		\$1	\$5,307,787	RESEARCH AND DEVELOPMENT	\$1,146,369,265
19N0544		\$78,216	\$5,307,787	RESEARCH AND DEVELOPMENT	\$1,146,369,265
19N0850		\$20,752	\$5,307,787	RESEARCH AND DEVELOPMENT	\$1,146,369,265
80MSFC18C0011		\$28,335	\$5,307,787	RESEARCH AND DEVELOPMENT	\$1,146,369,265
PO #18N0758 1648767		\$84,569 \$18,837	\$5,307,787 \$5,307,787	RESEARCH AND DEVELOPMENT RESEARCH AND DEVELOPMENT	\$1,146,369,265 \$1,146,369,265
80NSSC18C0093		\$46,883	\$5,307,787	RESEARCH AND DEVELOPMENT	\$1,146,369,265
2046		4	4=		4
2019-0123		\$771,265	\$5,307,787	RESEARCH AND DEVELOPMENT	\$1,146,369,265
408427		\$62,398	\$5,307,787	RESEARCH AND DEVELOPMENT	\$1,146,369,265
WM007916		\$12,918	\$5,307,787	RESEARCH AND DEVELOPMENT	\$1,146,369,265

	Federal CFDA	Additional Award Identification	Name of Funder Pass-Through
Federal Awarding Agency/Program Title AERONAUTICS	Number 43.002	(Optional)	Entity  NORTHERN ARIZONA UNIVERSITY
AERONAUTICS AERONAUTICS	43.002		OHIO STATE UNIVERSITY
AERONAUTICS	43.002		PHYSICAL SCIENCES. INC.
AERONAUTICS	43.002		SANDIA NATIONAL LABORATORIE
AERONAUTICS	43.002		SETI INSTITUTE
AERONAUTICS	43.002		SPACE DYNAMICS LABORATORY THE CENTER FOR THE
	42.000		ADVANCEMENT OF SCIENCE IN
AERONAUTICS	43.002		SPACE, INC.
AERONAUTICS	43.002		THE JOHNS HOPKINS UNIVERSIT APPLIED PHYSICS LABORATORY, L
			THE NATIONAL INSTITUTE OF
AERONAUTICS	43.002		AEROSPACE
AERONAUTICS	43.002		THE NATIONAL INSTITUTE OF AEROSPACE
			THE NATIONAL INSTITUTE OF
AERONAUTICS	43.002		AEROSPACE
AERONAUTICS	43.002		TRACLABS, INC.
AERONAUTICS	43.002		UNIVERSITY OF MINNESOTA
AERONAUTICS	43.002		UNIVERSITY OF TEXAS AT AUSTII
AERONAUTICS	43.002		UNIVERSITY OF VIRGINIA
AERONAUTICS	43.002		XAVIER UNIVERSITY OF LOUISIAN
RONAUTICS	43.002		
PLORATION	43.003		
OFFICE OF STEM ENGAGEMENT (OSTEM) FICE OF STEM ENGAGEMENT (OSTEM)	<i>43.008</i> 43.008		KENNESAW STATE UNIVERSITY RESEARCH AND SERVICE FOUNDATION
			GEORGIA SOUTHERN UNIVERSIT RESEARCH AND SERVICE
OFFICE OF STEM ENGAGEMENT (OSTEM)	43.008		FOUNDATION, INC.
OFFICE OF STEM ENGAGEMENT (OSTEM)	43.008		PRAIRIE VIEW A&M UNIVERSITY
			THE NATIONAL INSTITUTE OF
OFFICE OF STEM ENGAGEMENT (OSTEM)	43.008		AEROSPACE
OFFICE OF STEM ENGAGEMENT (OSTEM)	43.008		THE NATIONAL INSTITUTE OF AEROSPACE
			THE NATIONAL INSTITUTE OF
OFFICE OF STEM ENGAGEMENT (OSTEM)	43.008		AEROSPACE
OFFICE OF STEM ENGAGEMENT (OSTEM)	43.008		THE NATIONAL INSTITUTE OF AEROSPACE
OFFICE OF STEM ENGAGEMENT (OSTEM)	43.008		THE NATIONAL INSTITUTE OF AEROSPACE
FICE OF STEM ENGAGEMENT (OSTEM)	43.008		
DSS AGENCY SUPPORT	43.009		
ACE TECHNOLOGY	43.012		
SPACE TECHNOLOGY	43.012		MICHIGAN TECHNOLOGICAL UNIVERSITY
SPACE TECHNOLOGY	43.012		UNIVERSITY OF CALIFORNIA, DAV
ACE TECHNOLOGY	43.012		
			KENNESAW STATE UNIVERSITY RESEARCH AND SERVICE
APERIODIC LATTICE DESIGN	43.RD	80NSSC20C0021	FOUNDATION
TAL NATIONAL AERONAUTICS & SPACE ADMINISTRATION			

**HUMANITIES** 

PROMOTION OF THE ARTS GRANTS TO ORGANIZATION	NS AND	
INDIVIDUALS	45.024	ARTS MIDWEST
PROMOTION OF THE ARTS GRANTS TO ORGANIZATION	NS AND	
INDIVIDUALS	45.024	SOUTH ARTS, INC.

Indented and italicized award lines indicate pass-through funding.

Assigned By Funder Pass-Through	Total Amount Provided to	Federal	Federal Program	Cluster	Cluster
Entity	Sub-Recipients	Expenditures	Total	Name	Total
1003967-01		\$9,820	\$5,307,787	RESEARCH AND DEVELOPMENT	\$1,146,369,26
60061601		\$287,593	\$5,307,787	RESEARCH AND DEVELOPMENT	\$1,146,369,26
10-02490-1943		\$12,187	\$5,307,787	RESEARCH AND DEVELOPMENT	\$1,146,369,26
2005349		\$36,104	\$5,307,787	RESEARCH AND DEVELOPMENT	\$1,146,369,26
SC3131		\$31,320	\$5,307,787	RESEARCH AND DEVELOPMENT	\$1,146,369,26
CP0055174		\$145,902	\$5,307,787	RESEARCH AND DEVELOPMENT	\$1,146,369,26
GA-2019-001		\$20,693	\$5,307,787	RESEARCH AND DEVELOPMENT	\$1,146,369,26
MSA # 115841		\$50,619	\$5,307,787	RESEARCH AND DEVELOPMENT	\$1,146,369,26
601036		\$410,358	\$5,307,787	RESEARCH AND DEVELOPMENT	\$1,146,369,26
601047		\$52,015	\$5,307,787	RESEARCH AND DEVELOPMENT	\$1,146,369,26
			,		
601052		\$225,334	\$5,307,787	RESEARCH AND DEVELOPMENT	\$1,146,369,26
AGT DTD AUG 25, 2017		\$64,235	\$5,307,787	RESEARCH AND DEVELOPMENT	\$1,146,369,26
H006201401		\$10,773	\$5,307,787	RESEARCH AND DEVELOPMENT	\$1,146,369,26
#133480		\$45,273	\$5,307,787	RESEARCH AND DEVELOPMENT	\$1,146,369,26
GD10052 152367		\$89,518	\$5,307,787	RESEARCH AND DEVELOPMENT	\$1,146,369,26
OSP-15-216811-02A		\$138,671	\$5,307,787	RESEARCH AND DEVELOPMENT	\$1,146,369,20
	\$185,019	\$1,512,864	\$5,307,787	RESEARCH AND DEVELOPMENT	\$1,146,369,2
	\$296,942	\$828,407	\$828,407	RESEARCH AND DEVELOPMENT	\$1,146,369,2
NNX15AP85H		\$18,125	\$1,353,055	N/A	9
		\$90,211	\$1,353,055	N/A	:
63828383-17		\$17,035	\$1,353,055	RESEARCH AND DEVELOPMENT	\$1,146,369,20
M2000595/S200508		\$35,384	\$1,353,055	RESEARCH AND DEVELOPMENT	\$1,146,369,20
201078-GTRC		\$128,507	\$1,353,055	RESEARCH AND DEVELOPMENT	\$1,146,369,20
201093-GTRC		\$39,081	\$1,353,055	RESEARCH AND DEVELOPMENT	\$1,146,369,20
201155-GTRC		\$13,799	\$1,353,055	RESEARCH AND DEVELOPMENT	\$1,146,369,20
301001-GTRC		\$286,619	\$1,353,055	RESEARCH AND DEVELOPMENT	\$1,146,369,20
		\$15,250	\$1,353,055	RESEARCH AND DEVELOPMENT	\$1,146,369,2
T13-6500-GT		\$13,230	, ,,		
T13-6500-GT	\$227,269	\$709,044	\$1,353,055	RESEARCH AND DEVELOPMENT	\$1,146,369,2
T13-6500-GT	\$227,269			RESEARCH AND DEVELOPMENT RESEARCH AND DEVELOPMENT	
T13-6500-GT	\$227,269	\$709,044	\$1,353,055		\$1,146,369,2
1607060Z4	\$227,269	\$709,044 \$53,488 \$163,660 \$252,868	\$1,353,055 \$53,488 \$2,185,025 \$2,185,025	RESEARCH AND DEVELOPMENT N/A RESEARCH AND DEVELOPMENT	\$1,146,369,2 \$1,146,369,2
		\$709,044 \$53,488 \$163,660	\$1,353,055 \$53,488 \$2,185,025 \$2,185,025 \$2,185,025	RESEARCH AND DEVELOPMENT N/A  RESEARCH AND DEVELOPMENT RESEARCH AND DEVELOPMENT	\$1,146,369,2 \$1,146,369,20
1607060Z4	\$227,269 \$35,371	\$709,044 \$53,488 \$163,660 \$252,868	\$1,353,055 \$53,488 \$2,185,025 \$2,185,025	RESEARCH AND DEVELOPMENT N/A RESEARCH AND DEVELOPMENT	\$1,146,369,2 \$1,146,369,2 \$1,146,369,2 \$1,146,369,2 \$1,146,369,2
1607060Z4		\$709,044 \$53,488 \$163,660 \$252,868 \$288,084	\$1,353,055 \$53,488 \$2,185,025 \$2,185,025 \$2,185,025	RESEARCH AND DEVELOPMENT N/A  RESEARCH AND DEVELOPMENT RESEARCH AND DEVELOPMENT	\$1,146,369,2 \$1,146,369,2 \$1,146,369,2

DCA 2017-17	\$676	\$5,673	N/A	\$0
LITERARY ARTS TOURING				
GRANT	\$1,997	\$5,673	N/A	\$0

Federal Awarding Agency/Program Title	Federal CFDA Number	Additional Award Identification (Optional)	Name of Funder Pass-Through Entity
PROMOTION OF THE ARTS GRANTS TO ORGANIZATIONS AND INDIVIDUALS	45.024		
PROMOTION OF THE ARTS PARTNERSHIP AGREEMENTS	45.025		SOUTH ARTS, INC.
PROMOTION OF THE ARTS PARTNERSHIP AGREEMENTS	45.025		
			UNIVERSITY OF NORTH GEORGIA
PROMOTION OF THE HUMANITIES FEDERAL/STATE PARTNERSHIP	45.129		RESEARCH FOUNDATION
PROMOTION OF THE HUMANITIES CHALLENGE GRANTS	45.130		
PROMOTION OF THE HUMANITIES CHALLENGE GRANTS PROMOTION OF THE HUMANITIES DIVISION OF PRESERVATION AND	45.130		
ACCESS	45.149		
PROMOTION OF THE HUMANITIES DIVISION OF PRESERVATION AND			
ACCESS	45.149		
PROMOTION OF THE HUMANITIES FELLOWSHIPS AND STIPENDS	45.160		
PROMOTION OF THE HUMANITIES RESEARCH	45.161		
PROMOTION OF THE HUMANITIES RESEARCH	45.161		
PROMOTION OF THE HUMANITIES TEACHING AND LEARNING RESOURCES			
AND CURRICULUM DEVELOPMENT	45.162		
PROMOTION OF THE HUMANITIES PROFESSIONAL DEVELOPMENT	45.163		
PROMOTION OF THE HUMANITIES PROFESSIONAL DEVELOPMENT	45.163		
PROMOTION OF THE HUMANITIES OFFICE OF DIGITAL HUMANITIES	45.169		
PROMOTION OF THE HUMANITIES OFFICE OF DIGITAL HUMANITIES	45.169		LOUISIANA STATE UNIVERSITY
PROMOTION OF THE HUMANITIES OFFICE OF DIGITAL HUMANITIES	45.169		EGOISIANA STATE GIVIVERSITT
FROMOTION OF THE HOMANTIES OF THE OF BIGHTAE HOMANTIES	43.109		GEORGIA SOUTHERN UNIVERSITY RESEARCH AND SERVICE
MUSEUMS FOR AMERICA	45.301		FOUNDATION, INC.
MUSEUMS FOR AMERICA	45.301		
GRANTS TO STATES	45.310		
LAURA BUSH 21ST CENTURY LIBRARIAN PROGRAM	45.313		
HUMANITIES  NATIONAL SCIENCE FOUNDATION			
ENGINEERING	47.041		
ENGINEERING ENGINEERING	47.041		ARIZONA STATE UNIVERSITY
ENGINEERING ENGINEERING	47.041 47.041		ARIZONA STATE UNIVERSITY
ENGINEERING ENGINEERING ENGINEERING	47.041 47.041 47.041		ARIZONA STATE UNIVERSITY BOSTON COLLEGE
ENGINEERING ENGINEERING ENGINEERING ENGINEERING	47.041 47.041 47.041 47.041		ARIZONA STATE UNIVERSITY BOSTON COLLEGE COLORADO STATE UNIVERSITY
ENGINEERING ENGINEERING ENGINEERING ENGINEERING ENGINEERING	47.041 47.041 47.041 47.041 47.041		ARIZONA STATE UNIVERSITY BOSTON COLLEGE COLORADO STATE UNIVERSITY COLUMBIA UNIVERSITY
ENGINEERING ENGINEERING ENGINEERING ENGINEERING	47.041 47.041 47.041 47.041		ARIZONA STATE UNIVERSITY BOSTON COLLEGE COLORADO STATE UNIVERSITY COLUMBIA UNIVERSITY GEORGE WASHINGTON UNIVERSITY
ENGINEERING ENGINEERING ENGINEERING ENGINEERING ENGINEERING	47.041 47.041 47.041 47.041 47.041		ARIZONA STATE UNIVERSITY BOSTON COLLEGE COLORADO STATE UNIVERSITY COLUMBIA UNIVERSITY GEORGE WASHINGTON UNIVERSITY GEORGIA SOUTHERN UNIVERSITY
ENGINEERING ENGINEERING ENGINEERING ENGINEERING ENGINEERING ENGINEERING ENGINEERING	47.041 47.041 47.041 47.041 47.041 47.041		ARIZONA STATE UNIVERSITY BOSTON COLLEGE COLORADO STATE UNIVERSITY COLUMBIA UNIVERSITY GEORGE WASHINGTON UNIVERSITY GEORGIA SOUTHERN UNIVERSITY RESEARCH AND SERVICE
ENGINEERING ENGINEERING ENGINEERING ENGINEERING ENGINEERING ENGINEERING ENGINEERING	47.041 47.041 47.041 47.041 47.041 47.041		ARIZONA STATE UNIVERSITY BOSTON COLLEGE COLORADO STATE UNIVERSITY COLUMBIA UNIVERSITY GEORGE WASHINGTON UNIVERSITY GEORGIA SOUTHERN UNIVERSITY RESEARCH AND SERVICE FOUNDATION, INC.
ENGINEERING ENGINEERING ENGINEERING ENGINEERING ENGINEERING ENGINEERING ENGINEERING	47.041 47.041 47.041 47.041 47.041 47.041		ARIZONA STATE UNIVERSITY BOSTON COLLEGE COLORADO STATE UNIVERSITY COLUMBIA UNIVERSITY GEORGE WASHINGTON UNIVERSITY GEORGIA SOUTHERN UNIVERSITY RESEARCH AND SERVICE FOUNDATION, INC. HARVARD UNIVERSITY
ENGINEERING ENGINEERING ENGINEERING ENGINEERING ENGINEERING ENGINEERING ENGINEERING ENGINEERING	47.041 47.041 47.041 47.041 47.041 47.041 47.041 47.041		ARIZONA STATE UNIVERSITY BOSTON COLLEGE COLORADO STATE UNIVERSITY COLUMBIA UNIVERSITY GEORGE WASHINGTON UNIVERSITY GEORGIA SOUTHERN UNIVERSITY RESEARCH AND SERVICE FOUNDATION, INC. HARVARD UNIVERSITY KENNESAW STATE UNIVERSITY RESEARCH AND SERVICE
ENGINEERING ENGINEERING ENGINEERING ENGINEERING ENGINEERING ENGINEERING ENGINEERING	47.041 47.041 47.041 47.041 47.041 47.041		ARIZONA STATE UNIVERSITY BOSTON COLLEGE COLORADO STATE UNIVERSITY COLUMBIA UNIVERSITY GEORGE WASHINGTON UNIVERSITY GEORGIA SOUTHERN UNIVERSITY RESEARCH AND SERVICE FOUNDATION, INC. HARVARD UNIVERSITY KENNESAW STATE UNIVERSITY
ENGINEERING ENGINEERING ENGINEERING ENGINEERING ENGINEERING ENGINEERING ENGINEERING ENGINEERING	47.041 47.041 47.041 47.041 47.041 47.041 47.041 47.041		ARIZONA STATE UNIVERSITY BOSTON COLLEGE COLORADO STATE UNIVERSITY COLUMBIA UNIVERSITY GEORGE WASHINGTON UNIVERSITY GEORGIA SOUTHERN UNIVERSITY RESEARCH AND SERVICE FOUNDATION, INC. HARVARD UNIVERSITY KENNESAW STATE UNIVERSITY RESEARCH AND SERVICE FOUNDATION KENNESAW STATE UNIVERSITY
ENGINEERING	47.041 47.041 47.041 47.041 47.041 47.041 47.041 47.041		ARIZONA STATE UNIVERSITY BOSTON COLLEGE COLORADO STATE UNIVERSITY COLUMBIA UNIVERSITY GEORGE WASHINGTON UNIVERSITY GEORGIA SOUTHERN UNIVERSITY RESEARCH AND SERVICE FOUNDATION, INC. HARVARD UNIVERSITY KENNESAW STATE UNIVERSITY RESEARCH AND SERVICE FOUNDATION KENNESAW STATE UNIVERSITY RESEARCH AND SERVICE FOUNDATION KENNESAW STATE UNIVERSITY RESEARCH AND SERVICE FOUNDATION
ENGINEERING	47.041 47.041 47.041 47.041 47.041 47.041 47.041 47.041		ARIZONA STATE UNIVERSITY BOSTON COLLEGE COLORADO STATE UNIVERSITY COLUMBIA UNIVERSITY GEORGE WASHINGTON UNIVERSITY GEORGIA SOUTHERN UNIVERSITY RESEARCH AND SERVICE FOUNDATION, INC. HARVARD UNIVERSITY KENNESAW STATE UNIVERSITY RESEARCH AND SERVICE FOUNDATION
ENGINEERING	47.041 47.041 47.041 47.041 47.041 47.041 47.041 47.041 47.041		ARIZONA STATE UNIVERSITY BOSTON COLLEGE COLORADO STATE UNIVERSITY COLUMBIA UNIVERSITY GEORGE WASHINGTON UNIVERSITY GEORGIA SOUTHERN UNIVERSITY RESEARCH AND SERVICE FOUNDATION, INC. HARVARD UNIVERSITY KENNESAW STATE UNIVERSITY RESEARCH AND SERVICE FOUNDATION KENNESAW STATE UNIVERSITY RESEARCH AND SERVICE FOUNDATION KENNESAW STATE UNIVERSITY RESEARCH AND SERVICE FOUNDATION KENNESAW STATE UNIVERSITY RESEARCH AND SERVICE
ENGINEERING	47.041 47.041 47.041 47.041 47.041 47.041 47.041 47.041 47.041		ARIZONA STATE UNIVERSITY BOSTON COLLEGE COLORADO STATE UNIVERSITY COLUMBIA UNIVERSITY GEORGE WASHINGTON UNIVERSITY GEORGIA SOUTHERN UNIVERSITY RESEARCH AND SERVICE FOUNDATION, INC. HARVARD UNIVERSITY KENNESAW STATE UNIVERSITY RESEARCH AND SERVICE FOUNDATION
ENGINEERING	47.041 47.041 47.041 47.041 47.041 47.041 47.041 47.041 47.041 47.041		ARIZONA STATE UNIVERSITY BOSTON COLLEGE COLORADO STATE UNIVERSITY COLUMBIA UNIVERSITY GEORGE WASHINGTON UNIVERSITY RESEARCH AND SERVICE FOUNDATION, INC. HARVARD UNIVERSITY KENNESAW STATE UNIVERSITY RESEARCH AND SERVICE FOUNDATION KEPLEY BIOSYSTEMS, INC. LEHIGH UNIVERSITY MASSACHUSETTS INSTITUTE OF TECHNOLOGY
ENGINEERING	47.041 47.041 47.041 47.041 47.041 47.041 47.041 47.041 47.041 47.041 47.041 47.041 47.041		ARIZONA STATE UNIVERSITY BOSTON COLLEGE COLORADO STATE UNIVERSITY COLUMBIA UNIVERSITY GEORGE WASHINGTON UNIVERSITY RESEARCH AND SERVICE FOUNDATION, INC. HARVARD UNIVERSITY KENNESAW STATE UNIVERSITY RESEARCH AND SERVICE FOUNDATION KENESAW STATE UNIVERSITY RESEARCH AND SERVICE FOUNDATION KEPLEY BIOSYSTEMS, INC. LEHIGH UNIVERSITY MASSACHUSETTS INSTITUTE OF TECHNOLOGY MASSACHUSETTS INSTITUTE OF
ENGINEERING	47.041 47.041 47.041 47.041 47.041 47.041 47.041 47.041 47.041 47.041 47.041 47.041		ARIZONA STATE UNIVERSITY BOSTON COLLEGE COLORADO STATE UNIVERSITY COLUMBIA UNIVERSITY GEORGE WASHINGTON UNIVERSITY RESEARCH AND SERVICE FOUNDATION, INC. HARVARD UNIVERSITY KENNESAW STATE UNIVERSITY RESEARCH AND SERVICE FOUNDATION KEPLEY BIOSYSTEMS, INC. LEHIGH UNIVERSITY MASSACHUSETTS INSTITUTE OF TECHNOLOGY

Indented and italicized award lines indicate pass-through funding.

Identifying Number Assigned By Funder Pass-Through Entity	Total Amount Provided to Sub-Recipients	Federal Expenditures	Federal Program Total	Cluster Name	Cluster Total
		\$3,000	\$5,673	RESEARCH AND DEVELOPMENT	\$1,146,369,265
5672		\$2,960	\$676,016	N/A	\$1,140,303,203
30.2	\$664,056	\$673,056	\$676,016	N/A	\$0
75121RF		\$2,000	\$2,000	N/A	\$0
		\$27,137	\$73,773	N/A	\$0
	\$12,000	\$46,636	\$73,773	RESEARCH AND DEVELOPMENT	\$1,146,369,265
		\$5,785	\$74,573	N/A	\$0
		\$68,788	\$74,573	RESEARCH AND DEVELOPMENT	\$1,146,369,265
		\$25,536	\$25,536	RESEARCH AND DEVELOPMENT	\$1,146,369,265
		\$8,792	\$10,371	N/A	\$0
		\$1,579	\$10,371	RESEARCH AND DEVELOPMENT	\$1,146,369,265
		\$8,473	\$8,473	N/A	\$0
		\$118,570	\$119,825	N/A	\$0
		\$1,255	\$119,825	RESEARCH AND DEVELOPMENT	\$1,146,369,265
	\$12,703	\$18,232	\$102,379	N/A	\$0
PO0000043115		\$8,684	\$102,379	RESEARCH AND DEVELOPMENT	\$1,146,369,265
F00000043113		\$75,463	\$102,379	RESEARCH AND DEVELOPMENT	\$1,146,369,265
		<i>\$73,</i> 403	Ų102,373	NESE/MONT/MO DEVELOT MENT	<b>\$1,140,303,203</b>
63828383-18		\$7,309	\$10,054	N/A	\$0
00020000 10		\$2,745	\$10,054	RESEARCH AND DEVELOPMENT	\$1,146,369,265
		\$4,545,776	\$4,545,776	N/A	\$0
	\$84,565	\$167,959	\$167,959	N/A	\$0
	\$773,324	\$5,822,408			
		\$115,596	\$31,737,447	N/A	\$0
15-741		\$569,007	\$31,737,447	RESEARCH AND DEVELOPMENT	\$1,146,369,265
17-098		\$126,370	\$31,737,447	RESEARCH AND DEVELOPMENT	\$1,146,369,265
CON010790		\$27,113	\$31,737,447	RESEARCH AND DEVELOPMENT	\$1,146,369,265
G0097314 1(GG13910)		\$19,417 \$256,682	\$31,737,447 \$31,737,447	RESEARCH AND DEVELOPMENT RESEARCH AND DEVELOPMENT	\$1,146,369,265 \$1,146,369,265
1(GG13310) 18-S10		\$71,452	\$31,737,447	RESEARCH AND DEVELOPMENT	\$1,146,369,265
10 310		<i>\$11,<del>432</del></i>	<i>431,131,<del>141</del></i>	RESEARCH AND DEVELOT MENT	¥1,140,30 <i>3</i> ,203
63828383-19		\$271,933	\$31,737,447	RESEARCH AND DEVELOPMENT	\$1,146,369,265
124050-5104116		\$79,557	\$31,737,447	RESEARCH AND DEVELOPMENT	\$1,146,369,265
1705924		\$43,858	\$31,737,447	RESEARCH AND DEVELOPMENT	\$1,146,369,265
1741693		\$44,362	\$31,737,447	RESEARCH AND DEVELOPMENT	\$1,146,369,265
SUB00001797		\$22,142	\$31,737,447	RESEARCH AND DEVELOPMENT	\$1,146,369,265
1		\$61,123	\$31,737,447	RESEARCH AND DEVELOPMENT	\$1,146,369,265
CON007045		\$24,016	\$31,737,447	RESEARCH AND DEVELOPMENT	\$1,146,369,265
5710003968		\$1,078,421	\$31,737,447	RESEARCH AND DEVELOPMENT	\$1,146,369,265
5710003973		\$118,692	\$31,737,447	RESEARCH AND DEVELOPMENT	\$1,146,369,265
PO# P0044575		\$1,701	\$31,737,447	RESEARCH AND DEVELOPMENT	\$1,146,369,265
					, ,

Federal Awarding Agency/Program Title	Federal CFDA Number	Additional Award Identification (Optional)	Name of Funder Pass-Through Entity
reaeral Awaraing Agency/Program Title	Number	(Орионаі)	Entity
ENGINEERING	47.041		NORTH CAROLINA STATE UNIVERSITY
ENGINEERING	47.041		PHI OPTICS, INC.
ENGINEERING	47.041		PRINCETON UNIVERSITY
			TEACHERS COLLEGE, COLUMBIA
ENGINEERING	47.041		UNIVERSITY
ENGINEERING	47.041		TEXAS A&M UNIVERSITY
			THE JOHNS HOPKINS UNIVERSITY
ENGINEERING	47.041		APPLIED PHYSICS LABORATORY, LLC
ENGINEERING	47.041		UNIVERSITY OF CALIFORNIA
ENGINEERING	47.041		UNIVERSITY OF CALIFORNIA
			UNIVERSITY OF CALIFORNIA,
ENGINEERING	47.041		RIVERSIDE
ENGINEERING	47.041		UNIVERSITY OF CENTRAL FLORIDA
			UNIVERSITY OF ILLINOIS AT URBANA-
ENGINEERING	47.041		CHAMPAIGN
			UNIVERSITY OF ILLINOIS AT URBANA-
ENGINEERING	47.041		CHAMPAIGN
			UNIVERSITY OF ILLINOIS AT URBANA-
ENGINEERING	47.041		CHAMPAIGN
ENGINEERING	47.041		UNIVERSITY OF MASSACHUSETTS
ENGINEERING	47.041		UNIVERSITY OF MASSACHUSETTS
ENGINEERING	47.041		UNIVERSITY OF MASSACHUSETTS
ENGINEERING	47.041		UNIVERSITY OF MASSACHUSETTS
ENGINEERING	47.041		UNIVERSITY OF MASSACHUSETTS
ENGINEERING	47.041		UNIVERSITY OF MASSACHUSETTS
ENGINEERING	47.041		UNIVERSITY OF MINNESOTA
ENGINEERING	47.041		UNIVERSITY OF NEBRASKA-LINCOLN
ENGINEERING	47.041		UNIVERSITY OF NEBRASKA-LINCOLN
ENGINEERING	47.041		UNIVERSITY OF TEXAS AT AUSTIN
ENGINEERING	47.041		UNIVERSITY OF WASHINGTON
NGINEERING	47.041	COVID 10	
OVID-19-ENGINEERING	47.041	COVID-19	VENINES AND STATE LINUVED SITV
			KENNESAW STATE UNIVERSITY RESEARCH AND SERVICE
MATHEMATICAL AND PHYSICAL SCIENCES	47.049		FOUNDATION
IVIA I NEIVIA I ICAL AIND PHYSICAL SCIENCES	47.049		KENNESAW STATE UNIVERSITY
			RESEARCH AND SERVICE
MATHEMATICAL AND PHYSICAL SCIENCES	47.049		FOUNDATION
IVIATHEIVIATICAL AIND PHYSICAL SCIENCES	47.043		KENNESAW STATE UNIVERSITY
			RESEARCH AND SERVICE
MATHEMATICAL AND PHYSICAL SCIENCES	47.049		FOUNDATION
WATTEWATICAL AND THISICAL SCIENCES	47.045		KENNESAW STATE UNIVERSITY
			RESEARCH AND SERVICE
MATHEMATICAL AND PHYSICAL SCIENCES	47.049		FOUNDATION
WIATTEWIATICAL AND THISICAL SCIENCES	47.045		KENNESAW STATE UNIVERSITY
			RESEARCH AND SERVICE
MATHEMATICAL AND PHYSICAL SCIENCES	47.049		FOUNDATION
WWW.THEWWITE.	47.045		ASSOCIATION OF UNIVERSITY
MATHEMATICAL AND PHYSICAL SCIENCES	47.049		CENTERS ON DISABILITIES
MATHEMATICAL AND PHYSICAL SCIENCES	47.049		EMORY UNIVERSITY
WWW.THEWW.THEME THIS IS TO SCIENCES	47.045		GEORGIA SOUTHERN UNIVERSITY
			RESEARCH AND SERVICE
MATHEMATICAL AND PHYSICAL SCIENCES	47.049		FOUNDATION. INC.
,,,,,,,,,,,,,,,,,,,,,,,,,,,,,,,,,,,,,,	171013		KENNESAW STATE UNIVERSITY
			RESEARCH AND SERVICE
MATHEMATICAL AND PHYSICAL SCIENCES	47.049		FOUNDATION
			KENNESAW STATE UNIVERSITY
			RESEARCH AND SERVICE
			NESEANCH AND SERVICE
MATHEMATICAL AND PHYSICAL SCIENCES	47.049		
MATHEMATICAL AND PHYSICAL SCIENCES	47.049		FOUNDATION  KENNESAW STATE UNIVERSITY
MATHEMATICAL AND PHYSICAL SCIENCES	47.049		FOUNDATION

Indented and italicized award lines indicate pass-through funding.

Identifying Number Assigned By Funder Pass-Through Entity	Total Amount Provided to Sub-Recipients	Federal Expenditures	Federal Program Total	Cluster Name	Cluster Total
2017-2662-01		\$66.614	\$31,737,447	RESEARCH AND DEVELOPMENT	\$1,146,369,265
RPHOIRC287427CV		\$0	\$31,737,447	RESEARCH AND DEVELOPMENT	\$1,146,369,265
SUB0000385		\$274,994	\$31,737,447	RESEARCH AND DEVELOPMENT	\$1,146,369,265
513147		\$31,960	\$31,737,447	RESEARCH AND DEVELOPMENT	\$1,146,369,265
M1900051		\$1,981	\$31,737,447	RESEARCH AND DEVELOPMENT	\$1,146,369,265
2004147329		\$10,202	\$31,737,447	RESEARCH AND DEVELOPMENT	\$1,146,369,265
9367		\$17,121	\$31,737,447	RESEARCH AND DEVELOPMENT	\$1,146,369,265
CON012695		\$14,540	\$31,737,447	RESEARCH AND DEVELOPMENT	\$1,146,369,265
		4	44		4
S000677		-\$1,300	\$31,737,447	RESEARCH AND DEVELOPMENT	\$1,146,369,265
16406249-02		\$53,367	\$31,737,447	RESEARCH AND DEVELOPMENT	\$1,146,369,265
#083276-16801		\$71,529	\$31,737,447	RESEARCH AND DEVELOPMENT	\$1,146,369,265
#083276-16803		\$26,754	\$31,737,447	RESEARCH AND DEVELOPMENT	\$1,146,369,265
083276-16293/GRANT CODE					
AC291		\$637	\$31,737,447	RESEARCH AND DEVELOPMENT	\$1,146,369,265
S58000041772GT1		\$26,467	\$31,737,447	RESEARCH AND DEVELOPMENT	\$1,146,369,265
S58000041772GT2		\$68,439	\$31,737,447	RESEARCH AND DEVELOPMENT	\$1,146,369,265
S58000041772GT3		\$29,728	\$31,737,447	RESEARCH AND DEVELOPMENT	\$1,146,369,265
S58000041772GT4		\$11,274	\$31,737,447	RESEARCH AND DEVELOPMENT	\$1,146,369,265
S58000041772GT5		\$3,227	\$31,737,447	RESEARCH AND DEVELOPMENT	\$1,146,369,265
S58000041772GT6		\$8,268	\$31,737,447	RESEARCH AND DEVELOPMENT	\$1,146,369,265
A005261901		\$53,530	\$31,737,447	RESEARCH AND DEVELOPMENT	\$1,146,369,265
25-0521-0210-003		\$119,193	\$31,737,447	RESEARCH AND DEVELOPMENT	\$1,146,369,265
25-6221-0388-002		\$8,209	\$31,737,447	RESEARCH AND DEVELOPMENT	\$1,146,369,265
UTA15-001072		\$64,032	\$31,737,447	RESEARCH AND DEVELOPMENT	\$1,146,369,265
UWSC10741 BPO NO. 34658	4	\$131,735	\$31,737,447	RESEARCH AND DEVELOPMENT	\$1,146,369,265
	\$4,595,373	\$27,668,281	\$31,737,447	RESEARCH AND DEVELOPMENT	\$1,146,369,265
		\$45,223	\$31,737,447	RESEARCH AND DEVELOPMENT	\$1,146,369,265
1560329		\$32,615	\$18,911,933	N/A	\$0
1800332		\$52,055	\$18,911,933	N/A	\$0
		4	4		4-
1806519		\$31,647	\$18,911,933	N/A	\$0
1820795		\$37,492	\$18,911,933	N/A	\$0
2020.00		701,102	<del>+//</del>	.4	,
1820818		\$34,652	\$18,911,933	N/A	\$0
CON011895		\$7,899	\$18,911,933	RESEARCH AND DEVELOPMENT	\$1,146,369,265
A213115		\$310,400	\$18,911,933	RESEARCH AND DEVELOPMENT	\$1,146,369,265
		, , , , ,	, ,, ,, ,, ,, ,, ,, ,, ,, ,, ,, ,, ,, ,		, , , ,,,,,,,,,,,,,,,,,,,,,,,,,,,,,,,,,
63828383-20		\$156,280	\$18,911,933	RESEARCH AND DEVELOPMENT	\$1,146,369,265
1464281		\$18,041	\$18,911,933	RESEARCH AND DEVELOPMENT	\$1,146,369,265
1519606		\$0	\$18,911,933	RESEARCH AND DEVELOPMENT	\$1,146,369,265
1709263		\$69,861	\$18,911,933	RESEARCH AND DEVELOPMENT	\$1,146,369,265

	Federal CFDA	Additional Award Identification	Name of Funder Pass-Through
Federal Awarding Agency/Program Title	Number	(Optional)	Entity KENNESAW STATE UNIVERSITY
			RESEARCH AND SERVICE
MATHEMATICAL AND PHYSICAL SCIENCES	47.049		FOUNDATION
			KENNESAW STATE UNIVERSITY
			RESEARCH AND SERVICE
MATHEMATICAL AND PHYSICAL SCIENCES	47.049		FOUNDATION
			KENNESAW STATE UNIVERSITY
AAATUENAATICAL AND DUNGICAL COENICEC	47.040		RESEARCH AND SERVICE
MATHEMATICAL AND PHYSICAL SCIENCES	47.049		FOUNDATION KENNESAW STATE UNIVERSITY
			RESEARCH AND SERVICE
MATHEMATICAL AND PHYSICAL SCIENCES	47.049		FOUNDATION
	7710 13		NATIONAL COMMISSION ON
			TEACHING & AMERICAS FUTURE
MATHEMATICAL AND PHYSICAL SCIENCES	47.049		(NCTAF)
MATHEMATICAL AND PHYSICAL SCIENCES	47.049		SMITHSONIAN INSTITUTION
			UNIVERSITY OF WISCONSIN -
MATHEMATICAL AND PHYSICAL SCIENCES	47.049		MADISON
			UNIVERSITY OF WISCONSIN -
MATHEMATICAL AND PHYSICAL SCIENCES	47.049		MADISON
MATHEMATICAL AND PHYSICAL SCIENCES	47.049		DICELOW LABORATORY FOR OCEAN
GEOSCIENCES	47.050		BIGELOW LABORATORY FOR OCEAN SCIENCES
GEOSCIENCES	47.050		COLUMBIA UNIVERSITY
GEOSCIENCES	47.050		DUKE UNIVERSITY
GEOSCIENCES	47.050		DUKE UNIVERSITY
GEOSCIENCES	47.050		FLORIDA INSTITUTE OF TECHNOLOGY
GEOSCIENCES	47.050		FLORIDA STATE UNIVERSITY
			GEORGIA SOUTHERN UNIVERSITY
0.50001511050	47.050		RESEARCH AND SERVICE
GEOSCIENCES	47.050		FOUNDATION, INC.
GEOSCIENCES	47.050		NEW YORK UNIVERSITY UNIVERSITY OF CALIFORNIA, SAN
GEOSCIENCES	47.050		DIEGO
GEOSCIENCES	47.050		UNIVERSITY OF CENTRAL FLORIDA
GEOSCIENCES	47.050		UNIVERSITY OF NEW HAMPSHIRE
GEOSCIENCES	47.050		UNIVERSITY OF NEW HAMPSHIRE
			UNIVERSITY OF NORTH CAROLINA
GEOSCIENCES	47.050		WILMINGTON
			UNIVERSITY OF SOUTHERN
GEOSCIENCES	47.050		CALIFORNIA
CEOCCIENCEC	47.050		UNIVERSITY OF WISCONSIN -
GEOSCIENCES	47.050		MADISON
GEOSCIENCES  COMPUTER AND INFORMATION SCIENCE AND ENGINEERING	47.050 47.070		2M RESEARCH SERVICES, LLC
CONFORM AND INFORMATION SCIENCE AND ENGINEERING	47.070		ATMOSPHERIC TECHNOLOGY
COMPUTER AND INFORMATION SCIENCE AND ENGINEERING	47.070		SERVICES COMPANY
COMPUTER AND INFORMATION SCIENCE AND ENGINEERING	47.070		BARNARD COLLEGE
			COMPUTING RESEARCH
COMPUTER AND INFORMATION SCIENCE AND ENGINEERING	47.070		ASSOCIATION
COMPUTER AND INFORMATION SCIENCE AND ENGINEERING	47.070		CORNELL UNIVERSITY
COMPUTER AND INFORMATION SCIENCE AND ENGINEERING	47.070		EMORY UNIVERSITY
			FLORIDA INTERNATIONAL
COMPUTER AND INFORMATION SCIENCE AND ENGINEERING	47.070		UNIVERSITY
COMPLITED AND INCOMMATION COURTS	47.070		FLORIDA INTERNATIONAL
COMPUTER AND INFORMATION SCIENCE AND ENGINEERING	47.070		UNIVERSITY  VENNESAW STATE UNIVERSITY
			KENNESAW STATE UNIVERSITY
COMPUTER AND INFORMATION SCIENCE AND ENGINEERING	47.070		RESEARCH AND SERVICE FOUNDATION
COMIN OTEN AND IN OMNIATION SCIENCE AND ENGINEERING	47.070		KENNESAW STATE UNIVERSITY
			RESEARCH AND SERVICE
COMPUTER AND INFORMATION SCIENCE AND ENGINEERING	47.070		FOUNDATION

Indented and italicized award lines indicate pass-through funding.

The accompanying notes are an integral part of this schedule.

Identifying Number Assigned By Funder Pass-Through Entity	Total Amount Provided to Sub-Recipients	Federal Expenditures	Federal Program Total	Cluster Name	Cluster Total
1830489		\$4,112	\$18,911,933	RESEARCH AND DEVELOPMENT	\$1,146,369,2
1903462		\$16,718	\$18,911,933	RESEARCH AND DEVELOPMENT	\$1,146,369,2
CHE-1855583		\$28,715	\$18,911,933	RESEARCH AND DEVELOPMENT	\$1,146,369,2
CHE 1033303		<i>720,713</i>	ψ10,511,555	NESEMICITAINS DEVELOT MENT	71,140,303,
00172.02		Ć5C 004	Ć10 011 022	DECEARCIL AND DEVELOPMENT	¢1 14C 2C0
RG173-G3		\$56,084	\$18,911,933	RESEARCH AND DEVELOPMENT	\$1,146,369,
CON012161		\$26,594	\$18,911,933	RESEARCH AND DEVELOPMENT	\$1,146,369,
SV9-89019		\$23,917	\$18,911,933	RESEARCH AND DEVELOPMENT	\$1,146,369,
293		\$112,193	\$18,911,933	RESEARCH AND DEVELOPMENT	\$1,146,369,
632K273		\$52,024	\$18,911,933	RESEARCH AND DEVELOPMENT	\$1,146,369,
D32N2/3	\$1.485.859	\$17,840,634	\$18,911,933	RESEARCH AND DEVELOPMENT	\$1,146,369
	. , ,	. , ,	, , ,		. , , ,
BLOS 19-004		\$25,278	\$7,006,151	RESEARCH AND DEVELOPMENT	\$1,146,369,
101(GG009393) #14-NSF-1074		\$23,154 \$120,450	\$7,006,151 \$7,006,151	RESEARCH AND DEVELOPMENT RESEARCH AND DEVELOPMENT	\$1,146,369, \$1,146,369,
14NSF1076		\$129,518	\$7,006,151	RESEARCH AND DEVELOPMENT	\$1,146,369,
204004		ć42.C22	Ć7 00C 454	DECEARCH AND DELICIONATAIT	¢4.446.260
201984 R02162		\$13,633 \$54,698	\$7,006,151 \$7,006,151	RESEARCH AND DEVELOPMENT RESEARCH AND DEVELOPMENT	\$1,146,369, \$1,146,369,
		7-1,	7.7000,000		7-/- 10/000/
63828383-21		\$19,870	\$7,006,151	RESEARCH AND DEVELOPMENT	\$1,146,369,
F0691-01		\$75,564	\$7,006,151	RESEARCH AND DEVELOPMENT	\$1,146,369,
7 0031 01		<i>\( \psi \)</i>	<i>ψ1)</i> 000)131	NESS MONTHUS DEVELOTIMENT	φ <u>1</u> ) <u>1</u> (0)303)
83829300		\$30,692	\$7,006,151	RESEARCH AND DEVELOPMENT	\$1,146,369,
CON007253		\$533	\$7,006,151	RESEARCH AND DEVELOPMENT	\$1,146,369,
#14-059 14062		\$30,360 \$7,848	\$7,006,151 \$7,006,151	RESEARCH AND DEVELOPMENT RESEARCH AND DEVELOPMENT	\$1,146,369, \$1,146,369,
14002		\$7,646	\$7,000,131	RESEARCH AIND DEVELOPMENT	\$1,140,309,
5779101806		\$12,303	\$7,006,151	RESEARCH AND DEVELOPMENT	\$1,146,369,
91270817		\$0	\$7,006,151	RESEARCH AND DEVELOPMENT	\$1,146,369,
91270017		<b>J</b> 0	\$7,000,131	RESEARCH AND DEVELOPMENT	71,140,303,
186		\$49,160	\$7,006,151	RESEARCH AND DEVELOPMENT	\$1,146,369,
	\$479,284	\$6,413,090	\$7,006,151	RESEARCH AND DEVELOPMENT	\$1,146,369
2017-NSF-10020		\$15,735	\$24,620,456	RESEARCH AND DEVELOPMENT	\$1,146,369,
238-01		\$143,986	\$24,620,456	RESEARCH AND DEVELOPMENT	\$1,146,369,
GT-1828168		\$129,523	\$24,620,456	RESEARCH AND DEVELOPMENT	\$1,146,369,
CCC-GT-07012016		-\$35,296	\$24,620,456	RESEARCH AND DEVELOPMENT	\$1,146,369,
72954-10595		\$50,534	\$24,620,456	RESEARCH AND DEVELOPMENT	\$1,146,369,
T674956		\$14,060	\$24,620,456	RESEARCH AND DEVELOPMENT	\$1,146,369,
800004907-02		¢100 E21	\$24,620,456	RESEARCH AND DEVELOPMENT	¢1 1 <i>16</i> 260
000004307-02		\$108,531	<i>\$24,020,450</i>	NESEANCH AIND DEVELOPIVIENT	\$1,146,369,
CON007801		\$23,665	\$24,620,456	RESEARCH AND DEVELOPMENT	\$1,146,369,
1718377		\$61,782	\$24,620,456	RESEARCH AND DEVELOPMENT	\$1,146,369,
UC 10E0420		¢20.70F	¢24 620 450	DESEABLE AND DEVELOPMENT	¢1 146 200
IIS-1850438		\$39,785	\$24,620,456	RESEARCH AND DEVELOPMENT	\$1,146,369,

	Federal	Additional Award	Name of Funder	
Federal Awarding Agency/Program Title	CFDA Number	Identification (Optional)	Pass-Through Entity	
reactur Awarding Agency/Program Title	Number	(Optional)	MASSACHUSETTS INSTITUTE OF	
COMPUTER AND INFORMATION SCIENCE AND ENGINEERING	47.070		TECHNOLOGY	
COMPUTER AND INFORMATION SCIENCE AND ENGINEERING	47.070		OHIO STATE UNIVERSITY	
			REGENTS OF THE UNIVERSITY OF	
COMPUTER AND INFORMATION SCIENCE AND ENGINEERING	47.070		CALIFORNIA	
COMPUTER AND INFORMATION SCIENCE AND ENGINEERING	47.070		ROANE STATE COMMUNITY COLLEGE	
COMPUTER AND INFORMATION SCIENCE AND ENGINEERING	47.070		THE CONCORD CONSORTIUM	
COMPUTER AND INFORMATION SCIENCE AND ENGINEERING	47.070		UNIVERSITY OF ALABAMA	
COMPUTER AND INFORMATION SCIENCE AND ENGINEERING	47.070		UNIVERSITY OF ARIZONA	
COMPUTER AND INFORMATION SCIENCE AND ENGINEERING	47.070		UNIVERSITY OF CALIFORNIA	
COMPUTER AND INFORMATION SCIENCE AND ENGINEERING	47.070		UNIVERSITY OF CALIFORNIA, DAVIS	
COMPUTER AND INFORMATION SCIENCE AND ENGINEERING	47.070		UNIVERSITY OF CONNECTICUT	
			UNIVERSITY OF ILLINOIS AT URBANA-	
COMPUTER AND INFORMATION SCIENCE AND ENGINEERING	47.070		CHAMPAIGN	
			UNIVERSITY OF ILLINOIS AT URBANA-	
COMPUTER AND INFORMATION SCIENCE AND ENGINEERING	47.070		CHAMPAIGN	
			UNIVERSITY OF ILLINOIS AT URBANA-	
COMPUTER AND INFORMATION SCIENCE AND ENGINEERING	47.070		CHAMPAIGN	
COMPUTED AND INFORMATION COLEMOS AND ENCINEEDING	47.070		UNIVERSITY OF ILLINOIS AT URBANA-	
COMPUTER AND INFORMATION SCIENCE AND ENGINEERING	47.070		CHAMPAIGN	
COMPUTED AND INFORMATION COLEMOS AND ENCINEEDING	47.070		UNIVERSITY OF ILLINOIS AT URBANA-	
COMPUTER AND INFORMATION SCIENCE AND ENGINEERING	47.070		CHAMPAIGN	
COMPUTER AND INFORMATION SCIENCE AND ENGINEERING	47.070		UNIVERSITY OF MICHIGAN	
COMPUTER AND INFORMATION SCIENCE AND ENGINEERING	47.070		UNIVERSITY OF MINNESOTA	
COMPUTER AND INFORMATION SCIENCE AND ENGINEERING	47.070		UNIVERSITY OF NORTH CAROLINA	
COMPUTER AND INFORMATION SCIENCE AND ENGINEERING	47.070		UNIVERSITY OF NOTRE DAME	
COMPUTER AND INFORMATION SCIENCE AND ENGINEERING	47.070		UNIVERSITY OF PENNSYLVANIA	
COMPUTER AND INFORMATION SCIENCE AND ENGINEERING	47.070		UNIVERSITY OF TEXAS AT AUSTIN	
COMPUTER AND INFORMATION SCIENCE AND ENGINEERING	47.070		UNIVERSITY OF WASHINGTON	
COMMUTER AND INFORMATION COFFICE AND ENGINEERING	47.070		UNIVERSITY OF WISCONSIN-	
COMPUTER AND INFORMATION SCIENCE AND ENGINEERING	47.070		MILWAUKEE	
COMPUTER AND INFORMATION SCIENCE AND ENGINEERING	47.070		VANDERBILT UNIVERSITY	
COMMUTER AND INFORMATION COFFICE AND ENGINEERING	47.070		VIRGINIA POLYTECHNIC INSTITUTE	
COMPUTER AND INFORMATION SCIENCE AND ENGINEERING	47.070		AND STATE UNIVERSITY	
COMPUTER AND INFORMATION SCIENCE AND ENGINEERING	47.070		WI-SENSE, LLC	
COMPUTER AND INFORMATION SCIENCE AND ENGINEERING	47.070		VENINECALA CTATE LINUVEDCITY	
			KENNESAW STATE UNIVERSITY RESEARCH AND SERVICE	
BIOLOGICAL CCIENCEC	47.074			
BIOLOGICAL SCIENCES BIOLOGICAL SCIENCES	47.074 47.074		FOUNDATION ARIZONA STATE UNIVERSITY	
BIOLOGICAL SCIENCES	47.074		CARY INSTITUTE OF ECOSYSTEM	
BIOLOGICAL SCIENCES	47.074		STUDIES	
BIOLOGICAL SCIENCES	47.074		STODIES	
BIOLOGICAL SCIENCES	47.074		CHAPMAN UNIVERSITY	
BIOLOGICAL SCILINCLS	47.074		CHAPINAN ONIVERSITI	
BIOLOGICAL SCIENCES	47.074		COLD SPRING HARBOR LABORATORY	
BIOLOGICAL SCIENCES	47.074		COLORADO STATE UNIVERSITY	
BIOLOGICAL SCIENCES  BIOLOGICAL SCIENCES	47.074		CORNELL UNIVERSITY	
BIOLOGICAL SCIENCES  BIOLOGICAL SCIENCES	47.074		DUKE UNIVERSITY	
BIOLOGICAL SCIENCES  BIOLOGICAL SCIENCES	47.074		EMORY UNIVERSITY	
BIOLOGICAL SCIENCES  BIOLOGICAL SCIENCES	47.074		GEORGE WASHINGTON UNIVERSITY	
BIOLOGICAL SCIENCES			GEORGE WASHINGTON UNIVERSITY  RESEARCH AND SERVICE	
BIOLOGICAL SCIENCES	47.074		FOUNDATION, INC. KENNESAW STATE UNIVERSITY	
			RESEARCH AND SERVICE	
BIOLOGICAL SCIENCES	47.074		FOUNDATION	
BIOLOGICAL SCIENCES	47.074		PENNSYLVANIA STATE UNIVERSITY	
BIOLOGICAL SCIENCES	47.074		PRINCETON UNIVERSITY	
BIOLOGICAL SCIENCES	47.074		UNIVERSITY OF ARIZONA	
BIOLOGICAL SCIENCES	47.074		UNIVERSITY OF ARKANSAS	
BIOLOGICAL SCIENCES  BIOLOGICAL SCIENCES	47.074		UNIVERSITY OF CALIFORNIA, DAVIS	
BIOLOGICAL SCIENCES	47.074		UNIVERSITY OF CONNECTICUT	
			C Si Commedicati	

Indented and italicized award lines indicate pass-through funding.

Identifying Number Assigned By Funder Pass-Through Entity	Total Amount Provided to Sub-Recipients	Federal Expenditures	Federal Program Total	Cluster Name	Cluster Total
Entity	Sub-Recipients	Experiarca	Total	rume	Total
5710004130		\$26,874	\$24,620,456	RESEARCH AND DEVELOPMENT	\$1.146.369.265
SUBAWARD 60076057		\$27,331	\$24,620,456	RESEARCH AND DEVELOPMENT	\$1,146,369,265
		, ,	, , , , , , , , ,		, , -,,
KK1715		\$27,758	\$24,620,456	RESEARCH AND DEVELOPMENT	\$1,146,369,265
143837		\$26,088	\$24,620,456	RESEARCH AND DEVELOPMENT	\$1,146,369,265
318.19.01		\$18,695	\$24,620,456	RESEARCH AND DEVELOPMENT	\$1,146,369,265
A19-0027-S001		\$18,0 <del>9</del> 3 \$44,829	\$24,620,456	RESEARCH AND DEVELOPMENT	\$1,146,369,265
3034120		\$28,987	\$24,620,456	RESEARCH AND DEVELOPMENT	\$1,146,369,265
KK1926		\$102,812	\$24,620,456	RESEARCH AND DEVELOPMENT	\$1,146,369,265
A18-0727-S001		\$12,600	\$24,620,456	RESEARCH AND DEVELOPMENT	\$1,146,369,265
177479			\$24,620,456	RESEARCH AND DEVELOPMENT	
177479		\$116,521	\$24,020,430	RESEARCH AND DEVELOPMENT	\$1,146,369,265
# 083276-17230		\$65,707	\$24,620,456	RESEARCH AND DEVELOPMENT	\$1,146,369,265
#083276-17228		\$90,509	\$24,620,456	RESEARCH AND DEVELOPMENT	\$1,146,369,265
#083276-17340		\$64,547	\$24,620,456	RESEARCH AND DEVELOPMENT	\$1,146,369,265
075958-16451		\$5.407	\$24,620,456	RESEARCH AND DEVELOPMENT	\$1,146,369,265
073330 10431		<i>\$3,407</i>	724,020,430	RESEARCH AND DEVELOTIVENT	71,140,303,203
083842-16099		\$274,463	\$24,620,456	RESEARCH AND DEVELOPMENT	\$1,146,369,265
SUBK00009143		\$85,553	\$24,620,456	RESEARCH AND DEVELOPMENT	\$1,146,369,265
A0051247012		\$1,140	\$24,620,456	RESEARCH AND DEVELOPMENT	\$1,146,369,265
5115818		\$29,658	\$24,620,456	RESEARCH AND DEVELOPMENT	\$1,146,369,265
202917GT		\$208,809	\$24,620,456	RESEARCH AND DEVELOPMENT	\$1,146,369,265
CON007710		\$32,394	\$24,620,456	RESEARCH AND DEVELOPMENT	\$1,146,369,265
UTA17-001353		\$16,047	\$24,620,456	RESEARCH AND DEVELOPMENT	\$1,146,369,265
UWSC9939		\$123,653	\$24,620,456	RESEARCH AND DEVELOPMENT	\$1,146,369,265
183405342/144AAC6327		\$71,607	\$24,620,456	RESEARCH AND DEVELOPMENT	\$1,146,369,265
UNIV61111		\$24,208	\$24,620,456	RESEARCH AND DEVELOPMENT	\$1,146,369,265
480073-19034		\$64,654	\$24,620,456	RESEARCH AND DEVELOPMENT	\$1,146,369,265
140559		\$14,418	\$24,620,456	RESEARCH AND DEVELOPMENT	\$1,146,369,265
	\$306,694	\$22,462,882	\$24,620,456	RESEARCH AND DEVELOPMENT	\$1,146,369,265
180046		\$11,127	\$17,015,642	N/A	\$0
CON010575		\$13,033	\$17,015,642	RESEARCH AND DEVELOPMENT	\$1,146,369,265
CON010373		713,033	Q17,013,042	NESD INCTITIVE DEVELOT MENT	<i>γ1,140,303,203</i>
3354200201912		\$97,397	\$17,015,642	RESEARCH AND DEVELOPMENT	\$1,146,369,265
SPEC SERV AGMT DTD 25-					
NOV-2019		\$11,000	\$17,015,642	RESEARCH AND DEVELOPMENT	\$1,146,369,265
52580115 PO920		\$125,679	\$17,015,642	RESEARCH AND DEVELOPMENT	\$1,146,369,265
G906402		-\$7,163	\$17,015,642	RESEARCH AND DEVELOPMENT	\$1,146,369,265
T.O. 1		\$67,703	\$17,015,642	RESEARCH AND DEVELOPMENT	
333-2410		, ,		RESEARCH AND DEVELOPMENT	\$1,146,369,265
		\$59,542	\$17,015,642		\$1,146,369,265
T806105		\$40,740	\$17,015,642	RESEARCH AND DEVELOPMENT	\$1,146,369,265
18M84		\$29,717	\$17,015,642	RESEARCH AND DEVELOPMENT	\$1,146,369,265
63828383-22		\$117,319	\$17,015,642	RESEARCH AND DEVELOPMENT	\$1,146,369,265
1714778		\$53,129	\$17,015,642	RESEARCH AND DEVELOPMENT	\$1,146,369,265
4190UGNSF2742		\$1,202	\$17,015,642	RESEARCH AND DEVELOPMENT	\$1,146,369,265
SUB0000263		\$21,095	\$17,015,642	RESEARCH AND DEVELOPMENT	\$1,146,369,265
531847		\$27,482	\$17,015,642	RESEARCH AND DEVELOPMENT	\$1,146,369,265
UA2020114		\$5,946	\$17,015,642	RESEARCH AND DEVELOPMENT	\$1,146,369,265
A170032S001A01		\$24,859	\$17,015,642	RESEARCH AND DEVELOPMENT	\$1,146,369,265
09/01 UTA17-000642		\$128,426	\$17,015,642	RESEARCH AND DEVELOPMENT	\$1,146,369,265
,		, 120, .20	7 = 1,020,042		+ =,= .0,000,200

	Federal CFDA	Additional Award Identification	Name of Funder Pass-Through
Federal Awarding Agency/Program Title	Number	(Optional)	Entity
BIOLOGICAL SCIENCES	47.074	(срисны)	UNIVERSITY OF KENTUCKY
BIOLOGICAL SCIENCES	47.074		UNIVERSITY OF MINNESOTA
BIOLOGICAL SCIENCES	47.074		UNIVERSITY OF NORTH CAROLINA
			UNIVERSITY OF PUERTO RICO, RÍO
BIOLOGICAL SCIENCES	47.074		PIEDRAS
			UNIVERSITY OF PUERTO RICO, RÍO
BIOLOGICAL SCIENCES	47.074		PIEDRAS
BIOLOGICAL SCIENCES	47.074		UNIVERSITY OF TENNESSEE
BIOLOGICAL SCIENCES	47.074		UNIVERSITY OF WASHINGTON
BIOLOGICAL SCIENCES	47.074		
COVID-19-BIOLOGICAL SCIENCES	47.074	COVID-19	
SOCIAL, BEHAVIORAL, AND ECONOMIC SCIENCES	47.075		
SOCIAL, BEHAVIORAL, AND ECONOMIC SCIENCES	47.075		ARIZONA STATE UNIVERSITY
SOCIAL, BEHAVIORAL, AND ECONOMIC SCIENCES	47.075		DARTMOUTH COLLEGE
SOCIAL, BEHAVIORAL, AND ECONOMIC SCIENCES	47.075		EMORY UNIVERSITY
SOCIAL, BEHAVIORAL, AND ECONOMIC SCIENCES	47.075		EMORY UNIVERSITY
SOCIAL, BEHAVIORAL, AND ECONOMIC SCIENCES	47.075		FLORIDA ATLANTIC UNIVERSITY
SOCIAL, BEHAVIORAL, AND ECONOMIC SCIENCES	47.075		GEORGETOWN UNIVERSITY
			GEORGIA SOUTHERN UNIVERSITY
			RESEARCH AND SERVICE
SOCIAL, BEHAVIORAL, AND ECONOMIC SCIENCES	47.075		FOUNDATION, INC.
			KENNESAW STATE UNIVERSITY
			RESEARCH AND SERVICE
SOCIAL, BEHAVIORAL, AND ECONOMIC SCIENCES	47.075		FOUNDATION
			NEW JERSEY INSTITUTE OF
SOCIAL, BEHAVIORAL, AND ECONOMIC SCIENCES	47.075		TECHNOLOGY
SOCIAL, BEHAVIORAL, AND ECONOMIC SCIENCES	47.075		SEARCH TECHNOLOGIES
SOCIAL, BEHAVIORAL, AND ECONOMIC SCIENCES	47.075		THE CITY COLLEGE OF NEW YORK
			UNIVERSITY CORPORATION FOR
SOCIAL, BEHAVIORAL, AND ECONOMIC SCIENCES	47.075		ATMOSPHERIC RESEARCH
SOCIAL, BEHAVIORAL, AND ECONOMIC SCIENCES	47.075		UNIVERSITY OF CALIFORNIA
SOCIAL, BEHAVIORAL, AND ECONOMIC SCIENCES	47.075		UNIVERSITY OF CALIFORNIA, DAVIS
SOCIAL, BEHAVIORAL, AND ECONOMIC SCIENCES	47.075		UNIVERSITY OF MICHIGAN
SOCIAL, BEHAVIORAL, AND ECONOMIC SCIENCES	47.075		UNIVERSITY OF NORTH CAROLINA
SOCIAL, BEHAVIORAL, AND ECONOMIC SCIENCES	47.075		WAKE FOREST UNIVERSITY
SOCIAL, BEHAVIORAL, AND ECONOMIC SCIENCES	47.075		
COVID-19-SOCIAL, BEHAVIORAL, AND ECONOMIC SCIENCES	47.075	COVID-19	
EDUCATION AND HUMAN RESOURCES	47.076		CLARK ATLANTA UNIVERSITY
EDUCATION AND HUMAN RESOURCES	47.076		FLORIDA A&M UNIVERSITY
			KENNESAW STATE UNIVERSITY
			RESEARCH AND SERVICE
EDUCATION AND HUMAN RESOURCES	47.076		FOUNDATION
			KENNESAW STATE UNIVERSITY
			RESEARCH AND SERVICE
EDUCATION AND HUMAN RESOURCES	47.076		FOUNDATION
			KENNESAW STATE UNIVERSITY
			RESEARCH AND SERVICE
EDUCATION AND HUMAN RESOURCES	47.076		FOUNDATION
			KENNESAW STATE UNIVERSITY
			RESEARCH AND SERVICE
EDUCATION AND HUMAN RESOURCES	47.076		FOUNDATION
			KENNESAW STATE UNIVERSITY
			RESEARCH AND SERVICE
EDUCATION AND HUMAN RESOURCES	47.076		FOUNDATION
			KENNESAW STATE UNIVERSITY
			RESEARCH AND SERVICE
EDUCATION AND HUMAN RESOURCES	47.076		FOUNDATION
			KENNESAW STATE UNIVERSITY
			RESEARCH AND SERVICE
EDUCATION AND HUMAN RESOURCES	47.076		FOUNDATION
			KENNESAW STATE UNIVERSITY
			RESEARCH AND SERVICE
EDUCATION AND HUMAN RESOURCES	47.076		FOUNDATION

Indented and italicized award lines indicate pass-through funding.

Identifying Number Assigned By Funder Pass-Through	Total Amount	Fordover	Federal	Cluster	Cluster
•	Provided to	Federal	Program		Cluster
Entity	Sub-Recipients	Expenditures	Total	Name	Total
320000196219011		\$43,538	\$17,015,642	RESEARCH AND DEVELOPMENT	\$1,146,369,265
H006789902		\$40,552	\$17,015,642	RESEARCH AND DEVELOPMENT	\$1,146,369,265
510248		\$53,921	\$17,015,642	RESEARCH AND DEVELOPMENT	\$1,146,369,265
2016008		\$15,128	\$17,015,642	RESEARCH AND DEVELOPMENT	\$1,146,369,265
2019-002		\$35,862	\$17,015,642	RESEARCH AND DEVELOPMENT	\$1,146,369,265
A160172S004		\$13,021	\$17,015,642	RESEARCH AND DEVELOPMENT	\$1,146,369,265
11361		\$28,785	\$17,015,642	RESEARCH AND DEVELOPMENT	\$1,146,369,265
11301	\$3,101,125	\$15,915,908	\$17,015,642	RESEARCH AND DEVELOPMENT	\$1,146,369,265
	<b>\$3,101,123</b>	\$40,694	\$17,015,642	RESEARCH AND DEVELOPMENT	\$1,146,369,265
		\$16,251	\$2,614,146	N/A	\$0
CON010101		\$254,332	\$2,614,146	RESEARCH AND DEVELOPMENT	\$1,146,369,265
CON010101 CON012874					
		\$16,038	\$2,614,146	RESEARCH AND DEVELOPMENT	\$1,146,369,265
#A108033		\$34,687	\$2,614,146	RESEARCH AND DEVELOPMENT	\$1,146,369,265
T610300		\$65,810	\$2,614,146	RESEARCH AND DEVELOPMENT	\$1,146,369,265
CON013476		\$10,903	\$2,614,146	RESEARCH AND DEVELOPMENT	\$1,146,369,265
AWD7773294-GR305723		\$1,611	\$2,614,146	RESEARCH AND DEVELOPMENT	\$1,146,369,265
63828383-23		\$11,377	\$2,614,146	RESEARCH AND DEVELOPMENT	\$1,146,369,265
1853191		\$4,901	\$2,614,146	RESEARCH AND DEVELOPMENT	\$1,146,369,265
997121		\$5,963	\$2,614,146	RESEARCH AND DEVELOPMENT	\$1,146,369,265
STI-GTRC-18-1		\$54,806	\$2,614,146	RESEARCH AND DEVELOPMENT	\$1,146,369,265
CON007214		\$10,838	\$2,614,146	RESEARCH AND DEVELOPMENT	\$1,146,369,265
SUBAWD001498		\$14,809	\$2,614,146	RESEARCH AND DEVELOPMENT	\$1,146,369,265
0350GXA572		\$2,717	\$2,614,146	RESEARCH AND DEVELOPMENT	\$1,146,369,265
CON007633		\$168,945	\$2,614,146	RESEARCH AND DEVELOPMENT	\$1,146,369,265
SUBK00010837		\$39,606	\$2,614,146	RESEARCH AND DEVELOPMENT	\$1,146,369,265
2019005801UGA		\$6,727	\$2,614,146	RESEARCH AND DEVELOPMENT	\$1,146,369,265
17023		\$2,749	\$2,614,146	RESEARCH AND DEVELOPMENT	\$1,146,369,265
	\$291,219	\$1,821,813	\$2,614,146	RESEARCH AND DEVELOPMENT	\$1,146,369,265
		\$69,263	\$2,614,146	RESEARCH AND DEVELOPMENT	\$1,146,369,265
CON005018		\$12,124	\$21,477,317	N/A	\$0
C4438		\$11,100	\$21,477,317	N/A	\$0
1619689		\$173,550	\$21,477,317	N/A	\$0
1725940		<i>\$9,353</i>	\$21,477,317	N/A	\$0
180114		\$27,368	\$21,477,317	N/A	\$0
77903-119096-3		\$5,673	\$21,477,317	N/A	\$0
77503 115050 3		<i>\$3,073</i>	<i>\$21,477,517</i>	19/0	JU
A19-0417-S001		\$15,499	\$21,477,317	N/A	\$0
DGE-1438858		\$31,921	\$21,477,317	N/A	\$0
DUE-1259954		\$110,832	\$21,477,317	N/A	\$0
552 2255557		Ç110,002	<i>422,477,317</i>	7971	
DUE-1340019		\$81,217	\$21,477,317	N/A	\$0
_ 52 13 .5615		701,217	, 22) / ,521		70

	Federal CFDA	Additional Award Identification	Name of Funder Pass-Through
Federal Awarding Agency/Program Title	Number	(Optional)	Entity CTATE UNIVERSITY
			KENNESAW STATE UNIVERSITY RESEARCH AND SERVICE
EDUCATION AND HUMAN RESOURCES	47.076		FOUNDATION
			KENNESAW STATE UNIVERSITY
			RESEARCH AND SERVICE
EDUCATION AND HUMAN RESOURCES	47.076		FOUNDATION
JCATION AND HUMAN RESOURCES	47.076		AMERICAN CUENICAL SOCIETY
EDUCATION AND HUMAN RESOURCES	47.076		AMERICAN CHEMICAL SOCIETY  AMERICAN EDUCATIONAL RESEARCH
EDUCATION AND HUMAN RESOURCES	47.076		ASSOCIATION
EDUCATION AND HUMAN RESOURCES	47.076		ARIZONA STATE UNIVERSITY
EDUCATION AND HUMAN RESOURCES	47.076		CLARK ATLANTA UNIVERSITY
EDUCATION AND HUMAN RESOURCES	47.076		CLARK ATLANTA UNIVERSITY
EDUCATION AND HUMAN RESOURCES	47.076		CLARK ATLANTA UNIVERSITY
EDUCATION AND HUMAN RESOURCES	47.076		CLARK ATLANTA UNIVERSITY
EDUCATION AND HUMAN RESOURCES	47.076		CLARK ATLANTA UNIVERSITY
EDUCATION AND HUMAN RESOURCES	47.076		CLARKSON UNIVERSITY
EDUCATION AND HUMAN RESOURCES	47.076		FLORIDA STATE UNIVERSITY
			GEORGIA SOUTHERN UNIVERSITY RESEARCH AND SERVICE
EDUCATION AND HUMAN RESOURCES	47.076		FOUNDATION, INC.
EDUCATION AND HUMAN RESOURCES	47.076		INDIANA UNIVERSITY
EBOCK THOW THOM IN THE SOURCES	47.070		KENNESAW STATE UNIVERSITY
			RESEARCH AND SERVICE
EDUCATION AND HUMAN RESOURCES	47.076		FOUNDATION
			KENNESAW STATE UNIVERSITY
			RESEARCH AND SERVICE
EDUCATION AND HUMAN RESOURCES	47.076		FOUNDATION
			KENNESAW STATE UNIVERSITY
			RESEARCH AND SERVICE
EDUCATION AND HUMAN RESOURCES	47.076		FOUNDATION
			KENNESAW STATE UNIVERSITY
EDUCATION AND HUMAN RESOURCES	47.076		RESEARCH AND SERVICE FOUNDATION
EDUCATION AND HOWAN RESOURCES	47.070		KENNESAW STATE UNIVERSITY
			RESEARCH AND SERVICE
EDUCATION AND HUMAN RESOURCES	47.076		FOUNDATION
EDUCATION AND HUMAN RESOURCES	47.076		MICHIGAN STATE UNIVERSITY
EDUCATION AND HUMAN RESOURCES	47.076		NORTHWESTERN UNIVERSITY
EDUCATION AND HUMAN RESOURCES	47.076		NORTHWESTERN UNIVERSITY
EDUCATION AND HUMAN RESOURCES	47.076		SPELMAN COLLEGE
EDUCATION AND HUMAN RESOURCES	47.076		STATE OF MINNESOTA
EDUCATION AND HUMAN RESOURCES	47.076		TEMPLE UNIVERSITY
EDUCATION AND HUMAN RESOURCES	47.076		TUFTS UNIVERSITY
EDUCATION AND HUMAN RESOURCES	47.076		UNIVERSITY OF COLORADO
EDUCATION AND HUMAN RESOURCES EDUCATION AND HUMAN RESOURCES	47.076 47.076		UNIVERSITY OF COLORADO UNIVERSITY OF ILLINOIS
EDUCATION AND HUMAN RESOURCES	47.070		UNIVERSITY OF ILLINOIS  UNIVERSITY OF ILLINOIS AT URBANA-
EDUCATION AND HUMAN RESOURCES	47.076		CHAMPAIGN
EDUCATION AND HUMAN RESOURCES	47.076		UNIVERSITY OF MARYLAND
EDUCATION AND HUMAN RESOURCES	47.076		UNIVERSITY OF NEBRASKA
			UNIVERSITY OF SOUTHERN
EDUCATION AND HUMAN RESOURCES	47.076		CALIFORNIA
EDUCATION AND HUMAN RESOURCES	47.076		UNIVERSITY OF UTAH
EDUCATION AND HUMAN RESOURCES	47.076		WESTERN MICHIGAN UNIVERSITY
JCATION AND HUMAN RESOURCES	47.076		
VID-19-EDUCATION AND HUMAN RESOURCES	47.076	COVID-19	
LAR PROGRAMS	47.078		
FICE OF INTERNATIONAL SCIENCE AND ENGINEERING	47.079		ADIZONIA CTATE UNIVERCITY
INTEGRATIVE ACTIVITIES	47.083		ARIZONA STATE UNIVERSITY
	17 000		I INII\/EDCITV OE VENITI ICVV
INTEGRATIVE ACTIVITIES EGRATIVE ACTIVITIES	<i>47.083</i> 47.083		UNIVERSITY OF KENTUCKY

Indented and italicized award lines indicate pass-through funding.

Assigned By Funder Pass-Through Entity	Total Amount Provided to Sub-Recipients	Federal Expenditures	Federal Program Total	Cluster Name	Cluster Total
DUE-1340020		\$164,457	\$21,477,317	N/A	
DUE1660736		\$3,628	\$21,477,317	N/A	
ACMT DTD 5/20/10		\$522,724	\$21,477,317	N/A	¢1 146 360 1
AGMT DTD 5/28/19		\$84,030	\$21,477,317	RESEARCH AND DEVELOPMENT	\$1,146,369,2
RAERA0001122501		\$25,098	\$21,477,317	RESEARCH AND DEVELOPMENT	\$1,146,369,2
17-231		\$51,340	\$21,477,317	RESEARCH AND DEVELOPMENT	\$1,146,369,2
CON011978		\$8,823	\$21,477,317	RESEARCH AND DEVELOPMENT	\$1,146,369,2
HRD-135041 HRD-1826797		\$18,059 \$19,967	\$21,477,317 \$21,477,317	RESEARCH AND DEVELOPMENT RESEARCH AND DEVELOPMENT	\$1,146,369, \$1,146,369,
RSP-09-13-215045-008		\$12,781	\$21,477,317	RESEARCH AND DEVELOPMENT	\$1,146,369,
SP-2018-033-215051-008		\$27,888	\$21,477,317	RESEARCH AND DEVELOPMENT	\$1,146,369,
1001981		\$4,036	\$21,477,317	RESEARCH AND DEVELOPMENT	\$1,146,369,
CON009029		\$77,015	\$21,477,317	RESEARCH AND DEVELOPMENT	\$1,146,369,
63828383-24		\$515,962	\$21,477,317	RESEARCH AND DEVELOPMENT	\$1,146,369,
BL4842404UGA		\$80,504	\$21,477,317	RESEARCH AND DEVELOPMENT	\$1,146,369,
1503358		\$19	\$21,477,317	RESEARCH AND DEVELOPMENT	\$1,146,369,
1711425		\$25,986	\$21,477,317	RESEARCH AND DEVELOPMENT	\$1,146,369,
1723586		\$12,613	\$21,477,317	RESEARCH AND DEVELOPMENT	\$1,146,369,
DUE-1356615		\$82,950	\$21,477,317	RESEARCH AND DEVELOPMENT	\$1,146,369,
DUE-1930427		\$4,670	\$21,477,317	RESEARCH AND DEVELOPMENT	\$1,146,369,
RC103095UG		\$114,246	\$21,477,317	RESEARCH AND DEVELOPMENT	\$1,146,369,
RNWUX0000977001		\$26,678	\$21,477,317	RESEARCH AND DEVELOPMENT	\$1,146,369,
P0049508-PROJ0013883		\$1,420	\$21,477,317	RESEARCH AND DEVELOPMENT RESEARCH AND DEVELOPMENT	\$1,146,369,
CON011859 P0032617		\$99,998 \$23,963	\$21,477,317 \$21,477,317	RESEARCH AND DEVELOPMENT	\$1,146,369, \$1,146,369,
1721041		\$11,183	\$21,477,317	RESEARCH AND DEVELOPMENT	\$1,146,369
10221400001SF0001		\$9,569	\$21,477,317	RESEARCH AND DEVELOPMENT	\$1,146,369,
1554503		\$180,976	\$21,477,317	RESEARCH AND DEVELOPMENT	\$1,146,369,
1556410		\$35,025	\$21,477,317	RESEARCH AND DEVELOPMENT	\$1,146,369,
087787-16516		\$27,965	\$21,477,317	RESEARCH AND DEVELOPMENT	\$1,146,369,
097202-17661		\$5,353	\$21,477,317	RESEARCH AND DEVELOPMENT	\$1,146,369,
87946-Z3550203		\$23,856	\$21,477,317	RESEARCH AND DEVELOPMENT	\$1,146,369,
CON008822		\$25,820	\$21,477,317	RESEARCH AND DEVELOPMENT	\$1,146,369,
109196415		\$79,290	\$21,477,317	RESEARCH AND DEVELOPMENT	\$1,146,369,
109196415 10051874UG		\$79,290 \$38,512	\$21,477,317	RESEARCH AND DEVELOPMENT	\$1,146,369, \$1,146,369,
CON006494		\$32,835	\$21,477,317	RESEARCH AND DEVELOPMENT	\$1,146,369,
	\$908,095	\$18,424,697	\$21,477,317	RESEARCH AND DEVELOPMENT	\$1,146,369
		\$94,744	\$21,477,317	RESEARCH AND DEVELOPMENT	\$1,146,369
		\$13,462	\$13,462	RESEARCH AND DEVELOPMENT	\$1,146,369
CON012160		\$31,237	\$31,237	RESEARCH AND DEVELOPMENT	\$1,146,369
CON012160		\$10,657 \$20,486	\$744,306 \$744,306	RESEARCH AND DEVELOPMENT	\$1,146,369,
3200000271-16-075	\$218,349	<i>\$39,486</i> \$694,163	<i>\$744,306</i> \$744,306	RESEARCH AND DEVELOPMENT RESEARCH AND DEVELOPMENT	<i>\$1,146,369,</i> \$1,146,369
	7210,373	7057,105	γ, <del>ττ</del> ,300	SE,S, IITO DEVELOT IVILIAT	71,140,303

	Federal CFDA	Additional Award Identification	Name of Funder Pass-Through
Federal Awarding Agency/Program Title TOTAL NATIONAL SCIENCE FOUNDATION	Number	(Optional)	Entity
SMALL BUSINESS ADMINISTRATION			
INVALE BOSINESS ADMINISTRATION			
			GEORGIA SOUTHERN UNIVERSIT RESEARCH AND SERVICE
SMALL BUSINESS DEVELOPMENT CENTERS	59.037		FOUNDATION, INC.
SMALL BUSINESS DEVELOPMENT CENTERS	59.037		
SMALL BUSINESS DEVELOPMENT CENTERS	59.037		
COVID-19-SMALL BUSINESS DEVELOPMENT CENTERS	59.037	COVID-19	
VETERANS OUTREACH PROGRAM TOTAL SMALL BUSINESS ADMINISTRATION	59.044		
DEPARTMENT OF VETERANS AFFAIRS			
NUTTED AND STATE NUMBERS CADE	64.015		
VETERANS STATE NURSING HOME CARE	64.015 64.028		
POST-9/11 VETERANS EDUCATIONAL ASSISTANCE RESEARCH AND DEVELOPMENT	64.028 64.054		LIBERTY IT SOLUTIONS, LLC
RESEARCH AND DEVELOPMENT RESEARCH AND DEVELOPMENT	64.054		LIDER IT II SULUTIUNS, LLC
BURIAL EXPENSES ALLOWANCE FOR VETERANS	64.101		
POST-VIETNAM ERA VETERANS' EDUCATIONAL ASSISTANCE	64.101		
/ETERANS CEMETERY GRANTS PROGRAM	64.203		
VA IPA NARAYANAN CALDWELL	64.RD	SUSDV0001050501	
PA AGREEMENT - ATLANTA VA	64.RD	SUSDV0001030301	
RESEARCH CONTRACT FOR AU RESEARCH SUPPORT PERSONNEL	64.U16	PO 509-D87108	
RESEARCH CONTRACT FOR AU RESEARCH SUPPORT PERSONNEL	64.U17	PO 504-D97105	
		TASK ORDER #	
CONTRACTED RESEARCH SERVICES WITH AUGUSTA UNIVERSITY	64.U18	36C24E18R0126	
		TASK ORDER	
CONTRACTED RESEARCH SERVICES WITH AUGUSTA UNIVERSITY	64.U19	36C24E19N0119	
		TASK ORDER	
CONTRACTED RESEARCH SERVICES WITH AUGUSTA UNIVERSITY	64.U20	36C24E18N0028	
EMERGENCY DEPARTMENT PHYSICIAN SERVICES	64.U21	CONTRACT VA247-17-C-0132	
CORE LAB AND SERVICES CONTRACT	64.U22	CONTRACT 36C24E20N0025	
CORE LAB AND SERVICES CONTRACT	64.U23	CONTRACT 36C24E19D0005	
CORE LAB AND SERVICES CONTRACT	64.U24	CONTRACT 36C24E20N0026	
TOTAL DEPARTMENT OF VETERANS AFFAIRS			
ENVIRONMENTAL PROTECTION AGENCY			
STATE INDOOR RADON GRANTS	66.032		
SURVEYS, STUDIES, RESEARCH, INVESTIGATIONS, DEMONSTRATIONS, AND			
SPECIAL PURPOSE ACTIVITIES RELATING TO THE CLEAN AIR ACT	66.034		
NATIONAL CLEAN DIESEL EMISSIONS REDUCTION PROGRAM	66.039		
STATE CLEAN DIESEL GRANT PROGRAM	66.040		
MULTIPURPOSE GRANTS TO STATES AND TRIBES	66.204		
WATER POLLUTION CONTROL STATE, INTERSTATE, AND TRIBAL PROGRAM			
SUPPORT	66.419		
STATE UNDERGROUND WATER SOURCE PROTECTION	66.433		
WATER QUALITY MANAGEMENT PLANNING	66.454		
CAPITALIZATION GRANTS FOR CLEAN WATER STATE REVOLVING FUNDS	66.458		
NONPOINT SOURCE IMPLEMENTATION GRANTS	66.460		
NONPOINT SOURCE IMPLEMENTATION GRANTS  NONPOINT SOURCE IMPLEMENTATION GRANTS	66.460		CAMDEN COUNTY
			RIVER VALLEY REGIONAL
NONPOINT SOURCE IMPLEMENTATION GRANTS	66.460		COMMISSION
REGIONAL WETLAND PROGRAM DEVELOPMENT GRANTS	66.461		
REGIONAL WETLAND PROGRAM DEVELOPMENT GRANTS	66.461		
CAPITALIZATION GRANTS FOR DRINKING WATER STATE REVOLVING FUNDS	66.468		

 ${\it Indented \ and \ italicized \ award \ lines \ indicate \ pass-through \ funding.}$ 

Identifying Number Assigned By Funder Pass-Through Entity	Total Amount Provided to Sub-Recipients	Federal Expenditures	Federal Program Total	Cluster Name	Cluster Total
	\$11,385,998	\$124,253,095			
63828383-25		\$161,092	\$5,745,556	N/A	\$0
03020303-23		\$350,248	\$5,745,556	N/A	\$(
	\$40,499	\$3,955,123	\$5,745,556	RESEARCH AND DEVELOPMENT	\$1,146,369,26
	740,433	\$1,279,093	\$5,745,556	N/A	\$1,140,303,20
		\$334,899	\$334,899	N/A	\$1
		, ,	, ,	,	,
	\$40,499	\$6,080,455			
	\$14,056,948	\$22,199,733	\$22,199,733	N/A	\$1
	714,030,340	\$2,556,758	\$2,556,758	N/A	\$
17-GTRC-0001		\$21,605	\$154,762	RESEARCH AND DEVELOPMENT	\$1,146,369,265
		\$133,157	\$154,762	RESEARCH AND DEVELOPMENT	\$1,146,369,269
		\$327,896	\$327,896	N/A	\$(
		\$753,926	\$753,926	N/A	\$(
		\$928,691	\$928,691	N/A	\$(
		\$7,197	\$18,582	RESEARCH AND DEVELOPMENT	\$1,146,369,265
		\$11,385	\$18,582	RESEARCH AND DEVELOPMENT	\$1,146,369,265
		\$12,883	\$12,883	N/A	\$(
		\$8,987	\$8,987	N/A	\$(
		\$18,006	\$18,006	N/A	\$(
		\$810,995	\$810,995	N/A	\$0
		\$230,134	\$230,134	N/A	\$(
		\$2,290,432	\$2,290,432	N/A	\$0
		\$9,849	\$9,849	N/A	\$(
		\$74,515	\$74,515	N/A	\$0
		\$37,769	\$37,769	N/A	\$(
	\$14,056,948	\$30,433,918			
		\$157,581	\$157,581	RESEARCH AND DEVELOPMENT	\$1,146,369,26
		\$651,346	\$651,346	N/A	\$1
		\$949,723	\$949,723	N/A	\$1
		\$413,673	\$413,673	N/A	\$1
		\$7,535	\$7,535	RESEARCH AND DEVELOPMENT	\$1,146,369,26
		\$127,490	\$127,490	N/A	\$1
		\$126,819	\$126,819	N/A	\$(
		\$247,551	\$247,551	N/A	\$(
				CLEAN WATER STATE REVOLVING	
	\$26,865,000	\$26,865,000	\$26,865,000	FUND CLUSTER	\$26,865,000
	\$12,976	\$3,582,486	\$3,603,510	N/A	\$(
SCCAM0000935501	\$25	\$25	\$3,603,510	RESEARCH AND DEVELOPMENT	\$1,146,369,265
751-170056	\$20,999	\$20,999	\$3,603,510	RESEARCH AND DEVELOPMENT	\$1,146,369,265
		\$281,793	\$312,250	N/A	\$(
		\$30,457	\$312,250	RESEARCH AND DEVELOPMENT DRINKING WATER STATE	\$1,146,369,265
	\$24,275,762	\$25,313,002	\$25,313,002	REVOLVING FUND CLUSTER	\$25,313,002

Federal Awarding Agency/Program Title	Federal CFDA Number	Additional Award Identification (Optional)	Name of Funder Pass-Through Entity
BEACH MONITORING AND NOTIFICATION PROGRAM IMPLEMENTATION	IVUITIDEI	(Ориони)	Littly
GRANTS	66.472		
SCIENCE TO ACHIEVE RESULTS (STAR) RESEARCH PROGRAM	66.509		NORTHEASTERN UNIVERSITY
			STOCKHOLM ENVIRONMENT
SCIENCE TO ACHIEVE RESULTS (STAR) RESEARCH PROGRAM	66.509		INSTITUTE
SCIENCE TO ACHIEVE RESULTS (STAR) RESEARCH PROGRAM	66.509		
OFFICE OF RESEARCH AND DEVELOPMENT CONSOLIDATED			WATER ENVIRONMENT RESEARCH
RESEARCH/TRAINING/FELLOWSHIPS	66.511		FOUNDATION
SCIENCE TO ACHIEVE RESULTS (STAR) FELLOWSHIP PROGRAM	66.514		
P3 AWARD: NATIONAL STUDENT DESIGN COMPETITION FOR SUSTAINABILITY	66.516		KENNESAW STATE UNIVERSITY RESEARCH AND SERVICE FOUNDATION
			KENNESAW STATE UNIVERSITY
P3 AWARD: NATIONAL STUDENT DESIGN COMPETITION FOR			RESEARCH AND SERVICE
SUSTAINABILITY	66.516		FOUNDATION
PERFORMANCE PARTNERSHIP GRANTS	66.605		
ENVIRONMENTAL INFORMATION EXCHANGE NETWORK GRANT PROGRAM AND RELATED ASSISTANCE	66.608		
TOXIC SUBSTANCES COMPLIANCE MONITORING COOPERATIVE	00.000		
AGREEMENTS	66.701		
TSCA TITLE IV STATE LEAD GRANTS CERTIFICATION OF LEAD-BASED PAINT	00.702		
PROFESSIONALS	66.707		
POLLUTION PREVENTION GRANTS PROGRAM	66.708		
RESEARCH, DEVELOPMENT, MONITORING, PUBLIC EDUCATION,			
OUTREACH, TRAINING, DEMONSTRATIONS, AND STUDIES	66.716		EXTENSION
RESEARCH, DEVELOPMENT, MONITORING, PUBLIC EDUCATION,			
OUTREACH, TRAINING, DEMONSTRATIONS, AND STUDIES	66.716		EXTENSION
SUPERFUND STATE, POLITICAL SUBDIVISION, AND INDIAN TRIBE SITE-			
SPECIFIC COOPERATIVE AGREEMENTS	66.802		
UNDERGROUND STORAGE TANK (UST) PREVENTION, DETECTION, AND	CC 004		
COMPLIANCE PROGRAM LEAKING UNDERGROUND STORAGE TANK TRUST FUND CORRECTIVE	66.804		
ACTION PROGRAM	66.805		
SUPERFUND STATE AND INDIAN TRIBE CORE PROGRAM COOPERATIVE	00.003		
AGREEMENTS	66.809		
STATE AND TRIBAL RESPONSE PROGRAM GRANTS	66.817		
ENVIRONMENTAL EDUCATION GRANTS	66.951		
		SECTION 319(H) FEDERAL	
BIOTA IMPROVEMENT IN AN URBAN STREAM THROUGH AQUATIC		WATER POLLUTION	
HABITAT RESTORATION	66.RD	CONTROL ACT	CITY OF AUGUSTA
TOTAL ENVIRONMENTAL PROTECTION AGENCY			
NUCLEAR REGULATORY COMMISSION			
U.S. NUCLEAR REGULATORY COMMISSION MINORITY SERVING			
INSTITUTIONS PROGRAM (MSIP)	77.007		
U.S. NUCLEAR REGULATORY COMMISSION SCHOLARSHIP AND FELLOWSHIP			
PROGRAM	77.008		
U.S. NUCLEAR REGULATORY COMMISSION OFFICE OF RESEARCH	77.000		LINUVERCITY OF SUCCESS
FINANCIAL ASSISTANCE PROGRAM  TOTAL NUCLEAR REGULATORY COMMISSION	77.009		UNIVERSITY OF FLORIDA
TOTAL NOCLEAR REGULATORY CONTINUESSION			
DEPARTMENT OF ENERGY			
			SAVANNAH RIVER NUCLEAR
STATE ENERGY PROGRAM	81.041		SOLUTIONS, LLC
STATE ENERGY PROGRAM	81.041		
STATE ENERGY PROGRAM	81.041		
WEATHERIZATION ASSISTANCE FOR LOW-INCOME PERSONS OFFICE OF SCIENCE FINANCIAL ASSISTANCE PROGRAM	81.042 <i>81.049</i>		SANDIA NATIONAL LABORATORIES
STACE OF SCIENCE FINANCIAL ASSISTANCE FINOUNAIN	01.043		STADIA NATIONAL LABORATORIES
OFFICE OF SCIENCE FINANCIAL ASSISTANCE PROGRAM	81.049		SANDIA NATIONAL LABORATORIES

Indented and italicized award lines indicate pass-through funding.

Identifying Number Assigned By Funder Pass-Through Entity	Total Amount Provided to Sub-Recipients	Federal Expenditures	Federal Program Total	Cluster Name	Cluster Total
		\$209,429	\$209,429	N/A	\$0
50510978050		\$81,985	\$149,443	RESEARCH AND DEVELOPMENT	\$1,146,369,265
RSHEIRR272663CV	\$49,879	<i>\$487</i> \$66,971	<i>\$149,443</i> <i>\$149,443</i>	RESEARCH AND DEVELOPMENT RESEARCH AND DEVELOPMENT	<i>\$1,146,369,265</i> \$1,146,369,265
LCASW6SG16		<i>-\$127</i> \$3,027	<i>-\$127</i> \$3,027	RESEARCH AND DEVELOPMENT RESEARCH AND DEVELOPMENT	<i>\$1,146,369,265</i> \$1,146,369,265
83929001		\$3,934	\$10,551	N/A	\$0
83935301		<i>\$6,617</i> \$11,015,209	<i>\$10,551</i> \$11,015,209	<i>N/A</i> N/A	<i>\$0</i> \$0
		\$175,000	\$175,000	N/A	\$0
		\$134,141	\$134,141	N/A	\$0
		\$587,513 \$10,497	\$587,513 \$10,497	N/A RESEARCH AND DEVELOPMENT	\$0 \$1,146,369,265
SA-2019-43		\$18,709	\$37,632	RESEARCH AND DEVELOPMENT	\$1,146,369,265
SEXTF0001134401		\$18,923	\$37,632	RESEARCH AND DEVELOPMENT	\$1,146,369,265
		\$262,079	\$262,079	N/A	\$0
		\$886,867	\$886,867	N/A	\$0
		\$1,639,132	\$1,639,132	N/A	\$0
		\$83,108 \$684,844	\$83,108 \$684,844	N/A N/A	\$0 \$0
		\$38,670	\$38,670	N/A	\$0
SECTION 319(H) FEDERAL WATER POLLUTION CONTROL ACT		\$5,070	\$5,070	RESEARCH AND DEVELOPMENT	\$1,146,369,265
	\$51,224,641	\$74,707,565			
		\$42,486	\$42,486	N/A	\$0
		\$179,315	\$179,315	N/A	\$0
UFDSP00012059		\$59,109	\$59,109	RESEARCH AND DEVELOPMENT	\$1,146,369,265
	-	\$280,910			
260240191		\$31,881	\$1,156,791	N/A	\$0
	,	\$24,145	\$1,156,791	N/A	\$0
	\$663,537	\$1,100,765	\$1,156,791	RESEARCH AND DEVELOPMENT	\$1,146,369,265
1443860	\$2,623,749	\$3,177,988 <i>\$3,227</i>	\$3,177,988 <i>\$24,432,194</i>	N/A N/A	\$0 <i>\$0</i>
AWARD_CONTRACT_LINE-3-		73,221	727,732,13 <del>4</del>	19/1	70
34338		\$9,100	\$24,432,194	N/A	\$0

	Federal CFDA	Additional Award Identification	Name of Funder Pass-Through
Federal Awarding Agency/Program Title	Number	(Optional)	Entity
OFFICE OF SCIENCE FINANCIAL ASSISTANCE PROGRAM	81.049		SANDIA NATIONAL LABORATORIES
OFFICE OF SCIENCE FINANCIAL ASSISTANCE PROGRAM	81.049		
OFFICE OF SCIENCE FINANCIAL ASSISTANCE PROGRAM	81.049		AMERICAN INSTITUTE OF CHEMICA ENGINEERS (AICHE)
OFFICE OF SCIENCE FINANCIAL ASSISTANCE PROGRAM	81.049		AMTECH SYSTEMS, INC.
OFFICE OF SCIENCE FINANCIAL ASSISTANCE PROGRAM	81.049		ARGONNE NATIONAL LABORATOR
OFFICE OF SCIENCE FINANCIAL ASSISTANCE PROGRAM	81.049		ARGONNE NATIONAL LABORATOR
OFFICE OF SCIENCE FINANCIAL ASSISTANCE PROGRAM	81.049		ARGONNE NATIONAL LABORATOR
OFFICE OF SCIENCE FINANCIAL ASSISTANCE PROGRAM OFFICE OF SCIENCE FINANCIAL ASSISTANCE PROGRAM	81.049 81.049		ARGONNE NATIONAL LABORATOR
OFFICE OF SCIENCE FINANCIAL ASSISTANCE PROGRAM	61.049		AVAPCO, LLC BROOKHAVEN NATIONAL
OFFICE OF SCIENCE FINANCIAL ASSISTANCE PROGRAM	81.049		LABORATORY
OFFICE OF SCIENCE FINANCIAL ASSISTANCE PROGRAM	81.049		BROWN UNIVERSITY
OFFICE OF SCIENCE FINANCIAL ASSISTANCE PROGRAM	81.049		CALABAZAS CREEK RESEARCH, INC
OTTICE OF SCIENCE FINANCIAE ASSISTANCE FROGRAM	01.043		CALIFORNIA INSTITUTE OF
OFFICE OF SCIENCE FINANCIAL ASSISTANCE PROGRAM	81.049		TECHNOLOGY
OTTICE OF SCIENCE FINANCIAE ASSISTANCE FROGRAM	01.043		CALIFORNIA INSTITUTE OF
OFFICE OF SCIENCE FINANCIAL ASSISTANCE PROGRAM	81.049		TECHNOLOGY
OTTICE OF SCIENCE THAT WERE A SOUTH THE THOUGHT	01.045		CONSOLIDATED NUCLEAR SECURIT
OFFICE OF SCIENCE FINANCIAL ASSISTANCE PROGRAM	81.049		LLC
0.1162 0.7 00.2.162 1.10 1100.12 7.100.07 1.1162 1.116 0.10 1.11	02.0.0		CONSOLIDATED NUCLEAR SECURIT
OFFICE OF SCIENCE FINANCIAL ASSISTANCE PROGRAM	81.049		LLC
OFFICE OF SCIENCE FINANCIAL ASSISTANCE PROGRAM	81.049		CONTINUUM DYNAMICS, INC.
OFFICE OF SCIENCE FINANCIAL ASSISTANCE PROGRAM	81.049		CONTINUUM DYNAMICS, INC.
OFFICE OF SCIENCE FINANCIAL ASSISTANCE PROGRAM	81.049		DARTMOUTH COLLEGE
			FERMI RESEARCH ALLIANCE, LLC
OFFICE OF SCIENCE FINANCIAL ASSISTANCE PROGRAM	81.049		(FERMILAB)
OFFICE OF SCIENCE FINANCIAL ASSISTANCE PROGRAM	81.049		FLORIDA STATE UNIVERSITY
OFFICE OF SCIENCE FINANCIAL ASSISTANCE PROGRAM	81.049		FLUOR MARINE PROPULSION, LLC
			GEORGIA SOUTHERN UNIVERSITY
			RESEARCH AND SERVICE
OFFICE OF SCIENCE FINANCIAL ASSISTANCE PROGRAM	81.049		FOUNDATION, INC.
OFFICE OF SCIENCE FINANCIAL ASSISTANCE PROGRAM	81.049		HALLIBURTON
OFFICE OF SCIENCE FINANCIAL ASSISTANCE PROGRAM	81.049		HONEYWELL INTERNATIONAL, INC
OFFICE OF SCIENCE FINANCIAL ASSISTANCE PROGRAM	81.049		HONEYWELL INTERNATIONAL, INC
OFFICE OF SCIENCE FINANCIAL ASSISTANCE PROGRAM	81.049		HONEYWELL INTERNATIONAL, INC
OFFICE OF SCIENCE FINANCIAL ASSISTANCE PROGRAM	81.049		HONEYWELL INTERNATIONAL, INC
OFFICE OF SCIENCE FINANCIAL ASSISTANCE PROGRAM	81.049		HONEYWELL INTERNATIONAL, INC
OFFICE OF SCIENCE FINANCIAL ASSISTANCE PROGRAM	81.049		HONEYWELL INTERNATIONAL, INC
OFFICE OF SCIENCE FINANCIAL ASSISTANCE PROGRAM	81.049		HONEYWELL INTERNATIONAL, INC
OFFICE OF SCIENCE FINANCIAL ASSISTANCE PROGRAM	81.049		HONEYWELL INTERNATIONAL, INC
OFFICE OF SCIENCE FINANCIAL ASSISTANCE PROGRAM	81.049		HONEYWELL INTERNATIONAL, INC
OFFICE OF SCIENCE FINANCIAL ASSISTANCE PROGRAM	81.049		HONEYWELL INTERNATIONAL, INC
OFFICE OF SCIENCE FINANCIAL ASSISTANCE PROGRAM	81.049		HONEYWELL INTERNATIONAL, INC
OFFICE OF SCIENCE FINANCIAL ASSISTANCE PROGRAM	81.049		HONEYWELL INTERNATIONAL, INC
OFFICE OF SCIENCE FINANCIAL ASSISTANCE PROGRAM	81.049		IDAHO NATIONAL LABORATORY
OFFICE OF SCIENCE FINANCIAL ASSISTANCE PROGRAM	81.049		IDAHO NATIONAL LABORATORY
OFFICE OF SCIENCE FINANCIAL ASSISTANCE PROGRAM	81.049		IDAHO NATIONAL LABORATORY
OFFICE OF SCIENCE FINANCIAL ASSISTANCE PROGRAM	81.049		IDAHO NATIONAL LABORATORY
			KENNESAW STATE UNIVERSITY
OFFICE OF COIFNICE FINANCIAL ACCIONANCE CON CONT.	04.040		RESEARCH AND SERVICE
OFFICE OF SCIENCE FINANCIAL ASSISTANCE PROGRAM	81.049		FOUNDATION
OFFICE OF SCIENCE FINANCIAL ASSISTANCE PROGRAM	81.049		KRELL INSTITUTE
OFFICE OF SCIENCE FINANCIAL ASSISTANCE PROGRAM	81.049		KRELL INSTITUTE
OFFICE OF SCIENCE FINANCIAL ASSISTANCE PROGRAM	81.049		KRELL INSTITUTE
OFFICE OF SCIENCE FINANCIAL ASSISTANCE PROGRAM	81.049		KRELL INSTITUTE
OFFICE OF SCIENCE FINANCIAL ASSISTANCE PROGRAM	81.049		LAWRENCE BERKELEY NATIONAL LABORATORY
C C. O. SCIENCE FINANT CIAE ASSISTANCE FROM AN	01.045		LAWRENCE BERKELEY NATIONAL
OFFICE OF SCIENCE FINANCIAL ASSISTANCE PROGRAM	81.049		LABORATORY
S SE OF SCIENCE FIRMINGIAE ASSISTANCE FROGRAM	51.045		LAWRENCE BERKELEY NATIONAL
OFFICE OF SCIENCE FINANCIAL ASSISTANCE PROGRAM	81.049		LABORATORY
2	01.073		LIDON/ION/

Indented and italicized award lines indicate pass-through funding.

Identifying Number Assigned By Funder Pass-Through	Total Amount Provided to	Federal	Federal Program	Cluster	Cluster
Entity	Sub-Recipients	Expenditures	Total	Name	Total
SANDIA-02		<i>\$0</i> \$139,118	<i>\$24,432,194</i> \$24,432,194	<i>N/A</i> N/A	<i>\$0</i> \$0
2		\$134	\$24,432,194	RESEARCH AND DEVELOPMENT	\$1,146,369,265
AGREEMENT DATED MARCH					
1, 2019		\$119,253	\$24,432,194	RESEARCH AND DEVELOPMENT	\$1,146,369,265
0F-60145		\$9,474	\$24,432,194	RESEARCH AND DEVELOPMENT	\$1,146,369,265
8F-30135		\$206,363	\$24,432,194	RESEARCH AND DEVELOPMENT	\$1,146,369,265
9F-60044		\$101,005	\$24,432,194	RESEARCH AND DEVELOPMENT	\$1,146,369,265
AVTC12 1549-00-005		\$67,119	\$24,432,194	RESEARCH AND DEVELOPMENT	\$1,146,369,265
1549-00-005		\$1,790	\$24,432,194	RESEARCH AND DEVELOPMENT	\$1,146,369,265
343172		\$98,498	\$24,432,194	RESEARCH AND DEVELOPMENT	\$1,146,369,265
1289		\$52,852	\$24,432,194	RESEARCH AND DEVELOPMENT	\$1,146,369,265
67292		\$47,787	\$24,432,194	RESEARCH AND DEVELOPMENT	\$1,146,369,265
\$390607		\$130,618	\$24,432,194	RESEARCH AND DEVELOPMENT	\$1,146,369,265
S451338		\$38,609	\$24,432,194	RESEARCH AND DEVELOPMENT	\$1,146,369,265
4200452422		, ,			
4300158496		\$67,429	\$24,432,194	RESEARCH AND DEVELOPMENT	\$1,146,369,265
4300161789		\$27,126	\$24,432,194	RESEARCH AND DEVELOPMENT	\$1,146,369,265
PO 20-065		\$3,849	\$24,432,194	RESEARCH AND DEVELOPMENT	\$1,146,369,265
STTR: AGRMT DTD 01 APR					
2015		\$4,382	\$24,432,194	RESEARCH AND DEVELOPMENT	\$1,146,369,265
R1310		\$540	\$24,432,194	RESEARCH AND DEVELOPMENT	\$1,146,369,265
655410		\$104,439	\$24,432,194	RESEARCH AND DEVELOPMENT	\$1,146,369,265
R01436		\$118,212	\$24,432,194	RESEARCH AND DEVELOPMENT	\$1,146,369,265
131210		\$387,246	\$24,432,194	RESEARCH AND DEVELOPMENT	\$1,146,369,265
		4	44		4
63828383-26		\$10,073	\$24,432,194	RESEARCH AND DEVELOPMENT	\$1,146,369,265
DE-FG02-01ER54656		\$206,679	\$24,432,194	RESEARCH AND DEVELOPMENT	\$1,146,369,265
AGR DTD 08/07/18 N000250980		\$28,408 \$28,592	\$24,432,194 \$24,432,194	RESEARCH AND DEVELOPMENT RESEARCH AND DEVELOPMENT	\$1,146,369,265 \$1,146,369,265
N000230380 N000284887		\$11,933	\$24,432,194	RESEARCH AND DEVELOPMENT	\$1,146,369,265
N000293974		\$30,355	\$24,432,194	RESEARCH AND DEVELOPMENT	\$1,146,369,265
N000297946		\$28,181	\$24,432,194	RESEARCH AND DEVELOPMENT	\$1,146,369,265
N000300107		\$213,525	\$24,432,194	RESEARCH AND DEVELOPMENT	\$1,146,369,265
N000300454		\$20,924	\$24,432,194	RESEARCH AND DEVELOPMENT	\$1,146,369,265
N000314432		\$30,955	\$24,432,194	RESEARCH AND DEVELOPMENT	\$1,146,369,265
N000317552		\$376,663	\$24,432,194	RESEARCH AND DEVELOPMENT	\$1,146,369,265
N000338179		\$21,621	\$24,432,194	RESEARCH AND DEVELOPMENT	\$1,146,369,265
N000339711		\$93,472	\$24,432,194	RESEARCH AND DEVELOPMENT	\$1,146,369,265
N000346564		\$19,430	\$24,432,194	RESEARCH AND DEVELOPMENT	\$1,146,369,265
179569		\$12,127	\$24,432,194	RESEARCH AND DEVELOPMENT	\$1,146,369,265
190986		\$74,025	\$24,432,194	RESEARCH AND DEVELOPMENT	\$1,146,369,265
207604		\$107,726	\$24,432,194	RESEARCH AND DEVELOPMENT	\$1,146,369,265
226040		\$49,482	\$24,432,194	RESEARCH AND DEVELOPMENT	\$1,146,369,265
COOEC 2 4447040		630.040	624 422 401	DECEMBELL AND DEVELOPMENT	61 446 260 255
68856-2-1147910 GR10006105- KRELL		\$39,918	\$24,432,194	RESEARCH AND DEVELOPMENT RESEARCH AND DEVELOPMENT	\$1,146,369,265 \$1,146,369,265
KRELL-01		\$4,000 \$1,385	\$24,432,194 \$24,432,194	RESEARCH AND DEVELOPMENT	\$1,146,369,265
KRELL-02		\$1,383 \$1,113	\$24,432,194	RESEARCH AND DEVELOPMENT	\$1,146,369,265
RKIKTRR548047CV		\$39,170	\$24,432,194	RESEARCH AND DEVELOPMENT	\$1,146,369,265
7284683		\$1,285	\$24,432,194	RESEARCH AND DEVELOPMENT	\$1,146,369,265
7360408		\$381,644	\$24,432,194	RESEARCH AND DEVELOPMENT	\$1,146,369,265
7375547		\$12,845	\$24,432,194	RESEARCH AND DEVELOPMENT	\$1,146,369,265

Federal Awarding Agency/Program Title	Federal CFDA Number	Additional Award Identification (Optional)	Name of Funder Pass-Through Entity
			LAWRENCE LIVERMORE NATIONAL
OFFICE OF SCIENCE FINANCIAL ASSISTANCE PROGRAM	81.049		LABORATORY
OFFICE OF SCIENCE FINANCIAL ASSISTANCE PROGRAM	81.049		LAWRENCE LIVERMORE NATIONAL LABORATORY
OFFICE OF SCIENCE FINANCIAE ASSISTANCE FROODAW	81.049		LAWRENCE LIVERMORE NATIONAL
OFFICE OF SCIENCE FINANCIAL ASSISTANCE PROGRAM	81.049		LABORATORY
			LAWRENCE LIVERMORE NATIONAL
OFFICE OF SCIENCE FINANCIAL ASSISTANCE PROGRAM	81.049		LABORATORY
OFFICE OF SCIENCE FINANCIAL ASSISTANCE PROGRAM	81.049		LAWRENCE LIVERMORE NATIONAL LABORATORY
0.1102 0.100.2102 1.1111100.12.100.0111102.1100.011111	01.0.0		LAWRENCE LIVERMORE NATIONAL
OFFICE OF SCIENCE FINANCIAL ASSISTANCE PROGRAM	81.049		LABORATORY
055105 05 00151105 5111110111 10010511105 000111	0.4.0.4.0		LAWRENCE LIVERMORE NATIONAL
OFFICE OF SCIENCE FINANCIAL ASSISTANCE PROGRAM	81.049		LABORATORY LEADING EDGE CRYSTAL
OFFICE OF SCIENCE FINANCIAL ASSISTANCE PROGRAM	81.049		TECHNOLOGIES, INC.
			LOS ALAMOS NATIONAL
OFFICE OF SCIENCE FINANCIAL ASSISTANCE PROGRAM	81.049		LABORATORY
OFFICE OF COURNEY FINANCIAL ACCUSTANCE PROCESSA	04.040		LOS ALAMOS NATIONAL
OFFICE OF SCIENCE FINANCIAL ASSISTANCE PROGRAM	81.049		LABORATORY LOS ALAMOS NATIONAL
OFFICE OF SCIENCE FINANCIAL ASSISTANCE PROGRAM	81.049		LABORATORY
			LOS ALAMOS NATIONAL
OFFICE OF SCIENCE FINANCIAL ASSISTANCE PROGRAM	81.049		LABORATORY
055105 05 00151105 5111110111 10010511105 000111	0.4.0.4.0		LOS ALAMOS NATIONAL
OFFICE OF SCIENCE FINANCIAL ASSISTANCE PROGRAM	81.049		LABORATORY LOS ALAMOS NATIONAL
OFFICE OF SCIENCE FINANCIAL ASSISTANCE PROGRAM	81.049		LABORATORY
OFFICE OF SCIENCE FINANCIAL ASSISTANCE PROGRAM	81.049		MELE ASSOCIATES, INC.
			NATIONAL RENEWABLE ENERGY
OFFICE OF SCIENCE FINANCIAL ASSISTANCE PROGRAM	81.049		LABORATORY
OFFICE OF SCIENCE FINANCIAL ASSISTANCE PROGRAM	81.049		NATIONAL RENEWABLE ENERGY LABORATORY
OFFICE OF SCIENCE FINANCIAL ASSISTANCE FROGRAM	01.043		NATIONAL RENEWABLE ENERGY
OFFICE OF SCIENCE FINANCIAL ASSISTANCE PROGRAM	81.049		LABORATORY
			OAK RIDGE ASSOCIATED
OFFICE OF SCIENCE FINANCIAL ASSISTANCE PROGRAM	81.049		UNIVERSITIES
OFFICE OF SCIENCE FINANCIAL ASSISTANCE PROGRAM	81.049		OAK RIDGE ASSOCIATED  UNIVERSITIES
OFFICE OF SCIENCE FINANCIAE ASSISTANCE FROGRAM	01.043		ONIVERSITIES
OFFICE OF SCIENCE FINANCIAL ASSISTANCE PROGRAM	81.049		OSAZDA ENERGY, LLC
			PACIFIC NORTHWEST NATIONAL
OFFICE OF SCIENCE FINANCIAL ASSISTANCE PROGRAM	81.049		LABORATORY
OFFICE OF SCIENCE FINANCIAL ASSISTANCE PROGRAM	81.049		PACIFIC NORTHWEST NATIONAL LABORATORY
	01.0.15		PACIFIC NORTHWEST NATIONAL
OFFICE OF SCIENCE FINANCIAL ASSISTANCE PROGRAM	81.049		LABORATORY
			PACIFIC NORTHWEST NATIONAL
OFFICE OF SCIENCE FINANCIAL ASSISTANCE PROGRAM	81.049		LABORATORY
OFFICE OF SCIENCE FINANCIAL ASSISTANCE PROGRAM	81.049		PACIFIC NORTHWEST NATIONAL LABORATORY
OFFICE OF SCIENCE FINANCIAL ASSISTANCE FROGRAM	01.043		PACIFIC NORTHWEST NATIONAL
OFFICE OF SCIENCE FINANCIAL ASSISTANCE PROGRAM	81.049		LABORATORY
OFFICE OF SCIENCE FINANCIAL ASSISTANCE PROGRAM	81.049		PENNSYLVANIA STATE UNIVERSITY
OFFICE OF SCIENCE FINANCIAL ASSISTANCE PROGRAM	81.049		PHOSPHORTECH CORPORATION
OFFICE OF SCIENCE FINANCIAL ASSISTANCE PROGRAM	81.049		RESEARCH INTO ACTION, INC.
OFFICE OF SCIENCE FINANCIAL ASSISTANCE PROGRAM  OFFICE OF SCIENCE FINANCIAL ASSISTANCE PROGRAM	81.049		SANDIA NATIONAL LABORATORIES
OFFICE OF SCIENCE FINANCIAL ASSISTANCE PROGRAM	81.049		SANDIA NATIONAL LABORATORIES
OFFICE OF SCIENCE FINANCIAL ASSISTANCE PROGRAM	81.049		SANDIA NATIONAL LABORATORIES
OFFICE OF SCIENCE FINANCIAL ASSISTANCE PROCESAM	81.049		SANDIA NATIONAL LABORATORIES
OFFICE OF SCIENCE FINANCIAL ASSISTANCE PROGRAM			
OFFICE OF SCIENCE FINANCIAL ASSISTANCE PROGRAM  OFFICE OF SCIENCE FINANCIAL ASSISTANCE PROGRAM  OFFICE OF SCIENCE FINANCIAL ASSISTANCE PROGRAM	81.049 81.049		SANDIA NATIONAL LABORATORIES SANDIA NATIONAL LABORATORIES

Indented and italicized award lines indicate pass-through funding.

Identifying Number Assigned By Funder Pass-Through Entity	Total Amount Provided to Sub-Recipients	Federal Expenditures	Federal Program Total	Cluster Name	Cluster Total
B617458		\$386	\$24,432,194	RESEARCH AND DEVELOPMENT	\$1,146,369,265
B632619		\$56,224	\$24,432,194	RESEARCH AND DEVELOPMENT	\$1,146,369,265
B632975		\$17,396	\$24,432,194	RESEARCH AND DEVELOPMENT	\$1,146,369,265
B636911		\$108,320	\$24,432,194	RESEARCH AND DEVELOPMENT	\$1,146,369,265
B639903		\$15,728	\$24,432,194	RESEARCH AND DEVELOPMENT	\$1,146,369,265
B640369		\$68,589	\$24,432,194	RESEARCH AND DEVELOPMENT	\$1,146,369,265
B640461		\$1,202	\$24,432,194	RESEARCH AND DEVELOPMENT	\$1,146,369,265
AGREEMENT DATED JUNE 1 2018		\$52,180	\$24,432,194	RESEARCH AND DEVELOPMENT	\$1,146,369,265
389971		\$55,550	\$24,432,194	RESEARCH AND DEVELOPMENT	\$1,146,369,265
421807		\$63,207	\$24,432,194	RESEARCH AND DEVELOPMENT	\$1,146,369,265
515443		\$50,834	\$24,432,194	RESEARCH AND DEVELOPMENT	\$1,146,369,265
524823		\$76,943	\$24,432,194	RESEARCH AND DEVELOPMENT	\$1,146,369,265
545066		\$232,198	\$24,432,194	RESEARCH AND DEVELOPMENT	\$1,146,369,265
547813		\$1,291,525	\$24,432,194	RESEARCH AND DEVELOPMENT	\$1,146,369,265
MELE AGMT 21SEPT2018		\$2,063	\$24,432,194	RESEARCH AND DEVELOPMENT	\$1,146,369,265
XEJ-9-82336-01		\$8,642	\$24,432,194	RESEARCH AND DEVELOPMENT	\$1,146,369,265
XEJ-9-92261-01		\$29,998	\$24,432,194	RESEARCH AND DEVELOPMENT	\$1,146,369,265
XGX-9-92320-01		\$23,702	\$24,432,194	RESEARCH AND DEVELOPMENT	\$1,146,369,265
LTR DTD 5/21/18		\$0	\$24,432,194	RESEARCH AND DEVELOPMENT	\$1,146,369,265
LTR DTD 5/28/18 AWARD_CONTRACT_LINE-3-		-\$1,316	\$24,432,194	RESEARCH AND DEVELOPMENT	\$1,146,369,265
16067		\$99,647	\$24,432,194	RESEARCH AND DEVELOPMENT	\$1,146,369,265
322234		\$181,780	\$24,432,194	RESEARCH AND DEVELOPMENT	\$1,146,369,265
432002		\$45,783	\$24,432,194	RESEARCH AND DEVELOPMENT	\$1,146,369,265
439121		\$74,254	\$24,432,194	RESEARCH AND DEVELOPMENT	\$1,146,369,265
449705		\$131,332	\$24,432,194	RESEARCH AND DEVELOPMENT	\$1,146,369,265
462860		\$57,425	\$24,432,194	RESEARCH AND DEVELOPMENT	\$1,146,369,265
521481		\$27,652	\$24,432,194	RESEARCH AND DEVELOPMENT	\$1,146,369,265
S000014-EARPA 29461		\$120,128 \$324	\$24,432,194 \$24,432,194	RESEARCH AND DEVELOPMENT RESEARCH AND DEVELOPMENT	\$1,146,369,265 \$1,146,369,265
SUBCONTRACT, DATED 20					
DEC 2018		\$1,225	\$24,432,194	RESEARCH AND DEVELOPMENT	\$1,146,369,265
1441449		\$14,956 \$59,166	\$24,432,194	RESEARCH AND DEVELOPMENT	\$1,146,369,265
1695955 1744348		\$58,166 \$26,647	\$24,432,194 \$24,432,194	RESEARCH AND DEVELOPMENT RESEARCH AND DEVELOPMENT	\$1,146,369,265 \$1,146,369,265
1755523		\$32,314	\$24,432,194	RESEARCH AND DEVELOPMENT	\$1,146,369,265
1764531		\$25,000	\$24,432,194	RESEARCH AND DEVELOPMENT	\$1,146,369,265
1767660		-\$24	\$24,432,194	RESEARCH AND DEVELOPMENT	\$1,146,369,265
1836843		\$23,438	\$24,432,194	RESEARCH AND DEVELOPMENT	\$1,146,369,265

	Federal	Additional Award	Name of Funder
	CFDA	Identification	Pass-Through
Federal Awarding Agency/Program Title	Number	(Optional)	Entity
OFFICE OF SCIENCE FINANCIAL ASSISTANCE PROGRAM	81.049		SANDIA NATIONAL LABORATORIES
OFFICE OF SCIENCE FINANCIAL ASSISTANCE PROGRAM	81.049		SANDIA NATIONAL LABORATORIES SANDIA NATIONAL LABORATORIES
OFFICE OF SCIENCE FINANCIAL ASSISTANCE PROGRAM	81.049 81.049		
OFFICE OF SCIENCE FINANCIAL ASSISTANCE PROGRAM OFFICE OF SCIENCE FINANCIAL ASSISTANCE PROGRAM	81.049		SANDIA NATIONAL LABORATORIES SANDIA NATIONAL LABORATORIES
OFFICE OF SCIENCE FINANCIAL ASSISTANCE PROGRAM	81.049		SANDIA NATIONAL LABORATORIES
OFFICE OF SCIENCE FINANCIAL ASSISTANCE PROGRAM	81.049		SANDIA NATIONAL LABORATORIES
OFFICE OF SCIENCE FINANCIAL ASSISTANCE PROGRAM	81.049		SANDIA NATIONAL LABORATORIES
OFFICE OF SCIENCE FINANCIAL ASSISTANCE PROGRAM	81.049		SANDIA NATIONAL LABORATORIES
OFFICE OF SCIENCE FINANCIAL ASSISTANCE PROGRAM	81.049		SANDIA NATIONAL LABORATORIES
OFFICE OF SCIENCE FINANCIAL ASSISTANCE PROGRAM	81.049		SANDIA NATIONAL LABORATORIES
OFFICE OF SCIENCE FINANCIAL ASSISTANCE PROGRAM	81.049		SANDIA NATIONAL LABORATORIES
OFFICE OF SCIENCE FINANCIAL ASSISTANCE PROGRAM	81.049		SANDIA NATIONAL LABORATORIES
OFFICE OF SCIENCE FINANCIAL ASSISTANCE PROGRAM	81.049		SANDIA NATIONAL LABORATORIES
OFFICE OF SCIENCE FINANCIAL ASSISTANCE PROGRAM	81.049		SANDIA NATIONAL LABORATORIES
OFFICE OF SCIENCE FINANCIAL ASSISTANCE PROGRAM	81.049		SANDIA NATIONAL LABORATORIES
OFFICE OF SCIENCE FINANCIAL ASSISTANCE PROGRAM	81.049		SANDIA NATIONAL LABORATORIES
OFFICE OF SCIENCE FINANCIAL ASSISTANCE PROGRAM	81.049		SANDIA NATIONAL LABORATORIES
OFFICE OF SCIENCE FINANCIAL ASSISTANCE PROGRAM	81.049		SANDIA NATIONAL LABORATORIES
OFFICE OF SCIENCE FINANCIAL ASSISTANCE PROGRAM	81.049		SANDIA NATIONAL LABORATORIES
OFFICE OF SCIENCE FINANCIAL ASSISTANCE PROGRAM	81.049		SANDIA NATIONAL LABORATORIES
OFFICE OF SCIENCE FINANCIAL ASSISTANCE PROGRAM	81.049		SANDIA NATIONAL LABORATORIES
OFFICE OF SCIENCE FINANCIAL ASSISTANCE PROGRAM	81.049		SANDIA NATIONAL LABORATORIES
OFFICE OF SCIENCE FINANCIAL ASSISTANCE PROGRAM	81.049		SANDIA NATIONAL LABORATORIES
OFFICE OF SCIENCE FINANCIAL ASSISTANCE PROGRAM	81.049		SANDIA NATIONAL LABORATORIES
OFFICE OF SCIENCE FINANCIAL ASSISTANCE PROGRAM	81.049		SANDIA NATIONAL LABORATORIES
OFFICE OF SCIENCE FINANCIAL ASSISTANCE PROGRAM	81.049		SANDIA NATIONAL LABORATORIES
OFFICE OF SCIENCE FINANCIAL ASSISTANCE PROGRAM	81.049		SANDIA NATIONAL LABORATORIES
OFFICE OF SCIENCE FINANCIAL ASSISTANCE PROGRAM	81.049		SANDIA NATIONAL LABORATORIES
OFFICE OF SCIENCE FINANCIAL ASSISTANCE PROGRAM	81.049		SANDIA NATIONAL LABORATORIES
OFFICE OF SCIENCE FINANCIAL ASSISTANCE PROGRAM	81.049		SANDIA NATIONAL LABORATORIES
OFFICE OF SCIENCE FINANCIAL ASSISTANCE PROGRAM	81.049		SANDIA NATIONAL LABORATORIES
OFFICE OF SCIENCE FINANCIAL ASSISTANCE PROGRAM	81.049		SANDIA NATIONAL LABORATORIES
OFFICE OF SCIENCE FINANCIAL ASSISTANCE PROGRAM	81.049		SANDIA NATIONAL LABORATORIES
OFFICE OF SCIENCE FINANCIAL ASSISTANCE PROGRAM	81.049		SANDIA NATIONAL LABORATORIES
OFFICE OF SCIENCE FINANCIAL ASSISTANCE PROGRAM	81.049		SANDIA NATIONAL LABORATORIES
OFFICE OF SCIENCE FINANCIAL ASSISTANCE PROGRAM	81.049		SANDIA NATIONAL LABORATORIES
OFFICE OF SCIENCE FINANCIAL ASSISTANCE PROGRAM	81.049		SANDIA NATIONAL LABORATORIES
OFFICE OF SCIENCE FINANCIAL ASSISTANCE PROGRAM	81.049		SANDIA NATIONAL LABORATORIES
OFFICE OF SCIENCE FINANCIAL ASSISTANCE PROGRAM	81.049		SANDIA NATIONAL LABORATORIES
OFFICE OF SCIENCE FINANCIAL ASSISTANCE PROGRAM	81.049		SANDIA NATIONAL LABORATORIES
OFFICE OF SCIENCE FINANCIAL ASSISTANCE PROGRAM	81.049		SANDIA NATIONAL LABORATORIES
OFFICE OF SCIENCE FINANCIAL ASSISTANCE PROGRAM	81.049		SANDIA NATIONAL LABORATORIES
OFFICE OF SCIENCE FINANCIAL ASSISTANCE PROGRAM	81.049		SANDIA NATIONAL LABORATORIES
OFFICE OF SCIENCE FINANCIAL ASSISTANCE PROGRAM	81.049		SANDIA NATIONAL LABORATORIES
OFFICE OF SCIENCE FINANCIAL ASSISTANCE PROGRAM	81.049		SANDIA NATIONAL LABORATORIES
OFFICE OF SCIENCE FINANCIAL ASSISTANCE PROGRAM	81.049		SANDIA NATIONAL LABORATORIES
OFFICE OF SCIENCE FINANCIAL ASSISTANCE PROGRAM	81.049		SANDIA NATIONAL LABORATORIES
OFFICE OF SCIENCE FINANCIAL ASSISTANCE PROGRAM	81.049		SANDIA NATIONAL LABORATORIES
OFFICE OF SCIENCE FINANCIAL ASSISTANCE PROGRAM	81.049		SANDIA NATIONAL LABORATORIES
OFFICE OF SCIENCE FINANCIAL ASSISTANCE PROGRAM	81.049		SANDIA NATIONAL LABORATORIES
OFFICE OF SCIENCE FINANCIAL ASSISTANCE PROGRAM	81.049		SANDIA NATIONAL LABORATORIES
OFFICE OF SCIENCE FINANCIAL ASSISTANCE PROGRAM	81.049		SANDIA NATIONAL LABORATORIES
OFFICE OF SCIENCE FINANCIAL ASSISTANCE PROGRAM	81.049		SANDIA NATIONAL LABORATORIES
OFFICE OF SCIENCE FINANCIAL ASSISTANCE PROGRAM	81.049		SANDIA NATIONAL LABORATORIES
OFFICE OF SCIENCE FINANCIAL ASSISTANCE PROGRAM	81.049		SANDIA NATIONAL LABORATORIES
OFFICE OF SCIENCE FINANCIAL ASSISTANCE PROGRAM	81.049		SANDIA NATIONAL LABORATORIES
OFFICE OF SCIENCE FINANCIAL ASSISTANCE PROGRAM	81.049		SANDIA NATIONAL LABORATORIES
OFFICE OF SCIENCE FINANCIAL ASSISTANCE PROGRAM	81.049		SANDIA NATIONAL LABORATORIES
OFFICE OF SCIENCE FINANCIAL ASSISTANCE PROGRAM	81.049		SANDIA NATIONAL LABORATORIES
OFFICE OF SCIENCE FINANCIAL ASSISTANCE PROGRAM	81.049		SANDIA NATIONAL LABORATORIES
OFFICE OF SCIENCE FINANCIAL ASSISTANCE PROGRAM	81.049		SANDIA NATIONAL LABORATORIES
OFFICE OF SCIENCE FINANCIAL ASSISTANCE PROGRAM	81.049		SANDIA NATIONAL LABORATORIES
OFFICE OF SCIENCE FINANCIAL ASSISTANCE PROGRAM	81.049		SANDIA NATIONAL LABORATORIES

Indented and italicized award lines indicate pass-through funding.

Identifying Number Assigned By Funder Pass-Through	Total Amount Provided to	Federal	Federal Program	Cluster	Cluster
Entity	Sub-Recipients	Expenditures	Total	Name	Total
1838573	- Cus Heerpierits	\$33,746	\$24,432,194	RESEARCH AND DEVELOPMENT	\$1,146,369,265
1838714		\$6,686	\$24,432,194	RESEARCH AND DEVELOPMENT	\$1,146,369,265
1840059		\$20,053	\$24,432,194	RESEARCH AND DEVELOPMENT	\$1,146,369,265
1841736		\$33,349	\$24,432,194	RESEARCH AND DEVELOPMENT	\$1,146,369,265
1862981		\$221,236	\$24,432,194	RESEARCH AND DEVELOPMENT	\$1,146,369,265
1871005		\$46,203	\$24,432,194	RESEARCH AND DEVELOPMENT	\$1,146,369,265
1897564		\$61,937	\$24,432,194	RESEARCH AND DEVELOPMENT	\$1,146,369,265
1901033		\$109,626	\$24,432,194	RESEARCH AND DEVELOPMENT	\$1,146,369,265
1902837		\$63,789	\$24,432,194	RESEARCH AND DEVELOPMENT	\$1,146,369,265
1907283		\$74,328	\$24,432,194	RESEARCH AND DEVELOPMENT	\$1,146,369,265
1920585		\$40,805	\$24,432,194	RESEARCH AND DEVELOPMENT	\$1,146,369,265
1920644		\$16,133	\$24,432,194	RESEARCH AND DEVELOPMENT	\$1,146,369,265
1930550		\$20,524	\$24,432,194	RESEARCH AND DEVELOPMENT	\$1,146,369,265
1952411		\$258,318	\$24,432,194	RESEARCH AND DEVELOPMENT	\$1,146,369,265
1954355		-\$1,107	\$24,432,194	RESEARCH AND DEVELOPMENT	\$1,146,369,265
1955339		\$100,002	\$24,432,194	RESEARCH AND DEVELOPMENT	\$1,146,369,265
1959383		\$0	\$24,432,194	RESEARCH AND DEVELOPMENT	\$1,146,369,265
1960773		\$45,152	\$24,432,194	RESEARCH AND DEVELOPMENT	\$1,146,369,265
1971768		\$74,581	\$24,432,194	RESEARCH AND DEVELOPMENT	\$1,146,369,265
1973820		\$8,968	\$24,432,194	RESEARCH AND DEVELOPMENT	\$1,146,369,265
1974284		\$57,947	\$24,432,194	RESEARCH AND DEVELOPMENT	\$1,146,369,265
1975640		\$73,779	\$24,432,194	RESEARCH AND DEVELOPMENT	\$1,146,369,265
1978929		\$70,022	\$24,432,194	RESEARCH AND DEVELOPMENT	\$1,146,369,265
1980535		\$91,183	\$24,432,194	RESEARCH AND DEVELOPMENT	\$1,146,369,26
1984599		\$68,185	\$24,432,194	RESEARCH AND DEVELOPMENT	\$1,146,369,26
1991855		\$91,649	\$24,432,194	RESEARCH AND DEVELOPMENT	\$1,146,369,26
1995330		\$53,179	\$24,432,194	RESEARCH AND DEVELOPMENT	\$1,146,369,26
1995932		\$77,651	\$24,432,194	RESEARCH AND DEVELOPMENT	\$1,146,369,265
1997022		\$165,909	\$24,432,194	RESEARCH AND DEVELOPMENT	\$1,146,369,26
2001728		\$67,863	\$24,432,194	RESEARCH AND DEVELOPMENT	\$1,146,369,26
2006806		\$56,665	\$24,432,194	RESEARCH AND DEVELOPMENT	\$1,146,369,26
2013350		\$18,084	\$24,432,194	RESEARCH AND DEVELOPMENT	\$1,146,369,26
2015247		\$127,441	\$24,432,194	RESEARCH AND DEVELOPMENT	\$1,146,369,26
2032371		\$268,601	\$24,432,194	RESEARCH AND DEVELOPMENT	\$1,146,369,26
2041627		\$55,302	\$24,432,194	RESEARCH AND DEVELOPMENT	\$1,146,369,26
2044983		\$101,068	\$24,432,194	RESEARCH AND DEVELOPMENT	\$1,146,369,26
2050511		\$40,000	\$24,432,194	RESEARCH AND DEVELOPMENT	\$1,146,369,26
2051479		\$49,091	\$24,432,194	RESEARCH AND DEVELOPMENT	\$1,146,369,26
2075873		\$37,786	\$24,432,194	RESEARCH AND DEVELOPMENT	\$1,146,369,265
2078144		\$99,368	\$24,432,194	RESEARCH AND DEVELOPMENT	\$1,146,369,265
2079964		\$42,301	\$24,432,194	RESEARCH AND DEVELOPMENT	\$1,146,369,26
2080123		\$57,476	\$24,432,194	RESEARCH AND DEVELOPMENT	\$1,146,369,26
2085524		\$45,490	\$24,432,194	RESEARCH AND DEVELOPMENT	\$1,146,369,26
2085954		\$69,779	\$24,432,194	RESEARCH AND DEVELOPMENT	\$1,146,369,26
2086636		\$26,842	\$24,432,194	RESEARCH AND DEVELOPMENT	\$1,146,369,26
2088470		\$43,625	\$24,432,194	RESEARCH AND DEVELOPMENT	\$1,146,369,26
2088556		\$23,883	\$24,432,194	RESEARCH AND DEVELOPMENT	\$1,146,369,26
2094078		\$45,716	\$24,432,194	RESEARCH AND DEVELOPMENT	\$1,146,369,26
2099053		\$16,768	\$24,432,194	RESEARCH AND DEVELOPMENT	\$1,146,369,26
2099968		\$35,999	\$24,432,194	RESEARCH AND DEVELOPMENT	\$1,146,369,26
2103933		\$60,331	\$24,432,194	RESEARCH AND DEVELOPMENT	\$1,146,369,26
2104076		\$83,441	\$24,432,194	RESEARCH AND DEVELOPMENT	\$1,146,369,26
2105775		\$36,210	\$24,432,194	RESEARCH AND DEVELOPMENT	\$1,146,369,26
2110038		\$62,600	\$24,432,194	RESEARCH AND DEVELOPMENT	\$1,146,369,26
2115504		\$65,617	\$24,432,194	RESEARCH AND DEVELOPMENT	\$1,146,369,26
2118474		\$70,571	\$24,432,194	RESEARCH AND DEVELOPMENT	\$1,146,369,26
2119210		\$80,579	\$24,432,194	RESEARCH AND DEVELOPMENT	\$1,146,369,26
2120337		\$11,915	\$24,432,194	RESEARCH AND DEVELOPMENT	\$1,146,369,26
2128259		\$40,442	\$24,432,194	RESEARCH AND DEVELOPMENT	\$1,146,369,26
2132596		\$40,000	\$24,432,194	RESEARCH AND DEVELOPMENT	\$1,146,369,26
		\$50,437	\$24,432,194	RESEARCH AND DEVELOPMENT	\$1,146,369,26
2144114			4 -		4
2144114 2151489 2156722		\$26,148 \$15,090	\$24,432,194 \$24,432,194	RESEARCH AND DEVELOPMENT RESEARCH AND DEVELOPMENT	\$1,146,369,26 \$1,146,369,26

	Federal	Additional Award	Name of Funder
	CFDA	Identification	Pass-Through
Federal Awarding Agency/Program Title	Number	(Optional)	Entity
OFFICE OF SCIENCE FINANCIAL ASSISTANCE PROGRAM	81.049		SANDIA NATIONAL LABORATORIES
OFFICE OF SCIENCE FINANCIAL ASSISTANCE PROGRAM	81.049		SANDIA NATIONAL LABORATORIES
OFFICE OF SCIENCE FINANCIAL ASSISTANCE PROGRAM	81.049		SANDIA NATIONAL LABORATORIES
OFFICE OF SCIENCE FINANCIAL ASSISTANCE PROGRAM	81.049		SANDIA NATIONAL LABORATORIES
OFFICE OF CCIENCE FINANCIAL ACCICTANCE DROCDAM	01.040		SAVANNAH RIVER NATIONAL
OFFICE OF SCIENCE FINANCIAL ASSISTANCE PROGRAM	81.049		LABORATORY
OFFICE OF SCIENCE FINANCIAL ASSISTANCE PROGRAM	81.049		SAVANNAH RIVER NATIONAL LABORATORY
OFFICE OF SCIENCE FINANCIAL ASSISTANCE PROGRAM	81.049		SAVANNAH RIVER NATIONAL
OFFICE OF SCIENCE FINANCIAL ASSISTANCE PROGRAM	81.049		LABORATORY
OFFICE OF SCIENCE FINANCIAL ASSISTANCE PROGRAM	61.049		SAVANNAH RIVER NATIONAL
OFFICE OF SCIENCE FINANCIAL ASSISTANCE PROGRAM	81.049		LABORATORY
OFFICE OF SCIENCE FINANCIAL ASSISTANCE PROGRAM	81.049		SOUTHERN COMPANY
OFFICE OF SCIENCE FINANCIAL ASSISTANCE PROGRAM	61.049		STONY BROOK UNIVERSITY, STATE
OFFICE OF SCIENCE FINANCIAL ASSISTANCE PROGRAM	81.049		UNIVERSITY OF NEW YORK
OFFICE OF SCIENCE FINANCIAL ASSISTANCE PROGRAM	61.049		SUSTAINABLE MANUFACTURING
			INNOVATION ALLIANCE
OFFICE OF SCIENCE FINANCIAL ASSISTANCE PROGRAM	81.049		CORPORATION  CORPORATION
OFFICE OF SCIENCE FINANCIAL ASSISTANCE PROGRAM	81.049		UNIVERSITY OF ARIZONA
OFFICE OF SCIENCE FINANCIAL ASSISTANCE PROGRAM	81.049		UNIVERSITY OF CALIFORNIA, SAN
OFFICE OF SCIENCE FINANCIAL ASSISTANCE PROCRAM	91.040		DIEGO
OFFICE OF SCIENCE FINANCIAL ASSISTANCE PROGRAM OFFICE OF SCIENCE FINANCIAL ASSISTANCE PROGRAM	81.049 81.049		UNIVERSITY OF DELAWARE
OFFICE OF SCIENCE FINANCIAL ASSISTANCE PROGRAM	81.049		UNIVERSITY OF DELAWARE  UNIVERSITY OF MINNESOTA
OFFICE OF SCIENCE FINANCIAL ASSISTANCE PROGRAM	81.049		UNIVERSITY OF PITTSBURGH
OFFICE OF SCIENCE FINANCIAL ASSISTANCE PROGRAM	81.049		UNIVERSITY OF PITTSBURGH  UNIVERSITY OF WISCONSIN -
OFFICE OF SCIENCE FINANCIAL ASSISTANCE PROGRAM	81.049		MADISON
OFFICE OF SCIENCE FINANCIAL ASSISTANCE PROGRAM	61.049		UNIVERSITY OF WISCONSIN -
OFFICE OF SCIENCE FINANCIAL ASSISTANCE PROGRAM	81.049		MADISON
OFFICE OF SCIENCE FINANCIAL ASSISTANCE PROGRAM	81.049		UT-BATTELLE, LLC
OFFICE OF SCIENCE FINANCIAL ASSISTANCE PROGRAM	81.049		UT-BATTELLE, LLC
OFFICE OF SCIENCE FINANCIAL ASSISTANCE PROGRAM	81.049		UT-BATTELLE, LLC
OFFICE OF SCIENCE FINANCIAL ASSISTANCE PROGRAM	81.049		UT-BATTELLE, LLC
OFFICE OF SCIENCE FINANCIAL ASSISTANCE PROGRAM	81.049		UT-BATTELLE, LLC
OFFICE OF SCIENCE FINANCIAL ASSISTANCE PROGRAM	81.049		UT-BATTELLE, LLC
OFFICE OF SCIENCE FINANCIAL ASSISTANCE PROGRAM	81.049		UT-BATTELLE, LLC
OFFICE OF SCIENCE FINANCIAL ASSISTANCE PROGRAM	81.049		UT-BATTELLE, LLC
OFFICE OF SCIENCE FINANCIAL ASSISTANCE PROGRAM	81.049		UT-BATTELLE, LLC
OFFICE OF SCIENCE FINANCIAL ASSISTANCE PROGRAM	81.049		UT-BATTELLE, LLC
OFFICE OF SCIENCE FINANCIAL ASSISTANCE PROGRAM	81.049		UT-BATTELLE, LLC
OFFICE OF SCIENCE FINANCIAL ASSISTANCE PROGRAM	81.049		UT-BATTELLE, LLC
OFFICE OF SCIENCE FINANCIAL ASSISTANCE PROGRAM	81.049		UT-BATTELLE, LLC
OFFICE OF SCIENCE FINANCIAL ASSISTANCE PROGRAM	81.049		UT-BATTELLE, LLC
OFFICE OF SCIENCE FINANCIAL ASSISTANCE PROGRAM	81.049		UT-BATTELLE, LLC
OFFICE OF SCIENCE FINANCIAL ASSISTANCE PROGRAM	81.049		UT-BATTELLE, LLC
OFFICE OF SCIENCE FINANCIAL ASSISTANCE PROGRAM	81.049		UT-BATTELLE, LLC
OFFICE OF SCIENCE FINANCIAL ASSISTANCE PROGRAM	81.049		UT-BATTELLE, LLC
OFFICE OF SCIENCE FINANCIAL ASSISTANCE PROGRAM	81.049		UT-BATTELLE, LLC
OFFICE OF SCIENCE FINANCIAL ASSISTANCE PROGRAM	81.049		UT-BATTELLE, LLC
OFFICE OF SCIENCE FINANCIAL ASSISTANCE PROGRAM	81.049		UT-BATTELLE, LLC
OFFICE OF SCIENCE FINANCIAL ASSISTANCE PROGRAM	81.049		UT-BATTELLE, LLC
OFFICE OF SCIENCE FINANCIAL ASSISTANCE PROGRAM	81.049		UT-BATTELLE, LLC
OFFICE OF SCIENCE FINANCIAL ASSISTANCE PROGRAM	81.049		UT-BATTELLE, LLC
OFFICE OF SCIENCE FINANCIAL ASSISTANCE PROGRAM	81.049		UT-BATTELLE, LLC
OFFICE OF SCIENCE FINANCIAL ASSISTANCE PROGRAM	81.049		UT-BATTELLE, LLC
OFFICE OF SCIENCE FINANCIAL ASSISTANCE PROGRAM	81.049		UT-BATTELLE, LLC
OFFICE OF SCIENCE FINANCIAL ASSISTANCE PROGRAM	81.049		UT-BATTELLE, LLC
OFFICE OF SCIENCE FINANCIAL ASSISTANCE PROGRAM	81.049		VANDERBILT UNIVERSITY
OFFICE OF SCIENCE FINANCIAL ASSISTANCE PROGRAM	81.049		WASHINGTON STATE UNIVERSITY
OFFICE OF SCIENCE FINANCIAL ASSISTANCE PROGRAM	81.049		
			ELECTRIC POWER RESEARCH
CONSERVATION RESEARCH AND DEVELOPMENT	81.086		INSTITUTE
CONSERVATION RESEARCH AND DEVELOPMENT	81.086		SOUTHWEST RESEARCH INSTITUTE
CONSERVATION RESEARCH AND DEVELOPMENT	81.086		UNIVERSITY OF MICHIGAN

Indented and italicized award lines indicate pass-through funding.

Identifying Number Assigned By Funder	Total Amount		Federal		
Pass-Through	Provided to	Federal	Program	Cluster	Cluster
Entity	Sub-Recipients	Expenditures	Total	Name	Total
2167820		\$14,924	\$24,432,194	RESEARCH AND DEVELOPMENT	\$1,146,369,265
AGMT DTD 4/5/17		\$19,998	\$24,432,194	RESEARCH AND DEVELOPMENT	\$1,146,369,265
CHECK NO. 1452393		\$32,919	\$24,432,194	RESEARCH AND DEVELOPMENT	\$1,146,369,265
PO 2112650		\$74,024	\$24,432,194	RESEARCH AND DEVELOPMENT	\$1,146,369,265
. 6 111166		ψ,σ <u>2</u> .	φ2 1, 102,13 1	712027 11107 7 1110 22 7 22 07 7 7 12 17 7	ψ±/± /0/000/200
2018-000030		\$110,432	\$24,432,194	RESEARCH AND DEVELOPMENT	\$1,146,369,265
2010 000000		ψ110) 102	φ2 1) 102)23 1	112023 111077 1112 22 7 22 07 1112 117	<i>ψ</i> 2)2 10)003)200
265739		-\$122	\$24,432,194	RESEARCH AND DEVELOPMENT	\$1,146,369,265
203733		-2122	Ş24,432,134	RESEARCH AND DEVELOPMENT	\$1,140,303,203
342690		¢1C4.2C5	ć24 422 404	DECEARCH AND DEVELOPMENT	¢1 14C 2C0 2CE
342090		\$164,365	\$24,432,194	RESEARCH AND DEVELOPMENT	\$1,146,369,265
070005		400.004	40.4.400.404	25554261144122515146145115	44 446 060 065
GT00005		\$88,094	\$24,432,194	RESEARCH AND DEVELOPMENT	\$1,146,369,265
62668		\$1,104	\$24,432,194	RESEARCH AND DEVELOPMENT	\$1,146,369,265
68856-TASK 3, PROJ.					
1119493		\$99,130	\$24,432,194	RESEARCH AND DEVELOPMENT	\$1,146,369,265
1		\$25,767	\$24,432,194	RESEARCH AND DEVELOPMENT	\$1,146,369,265
PO# 109150		\$33,695	\$24,432,194	RESEARCH AND DEVELOPMENT	\$1,146,369,265
1916-1689		\$90,888	\$24,432,194	RESEARCH AND DEVELOPMENT	\$1,146,369,265
37792		-\$40	\$24,432,194	RESEARCH AND DEVELOPMENT	\$1,146,369,265
A003127003		\$98,047	\$24,432,194	RESEARCH AND DEVELOPMENT	\$1,146,369,265
AWD00001252 (415707-1)		\$25,799	\$24,432,194	RESEARCH AND DEVELOPMENT	\$1,146,369,265
AWD00001232 (413707-1)		\$25,799	\$24,432,194	RESEARCH AND DEVELOPMENT	\$1,140,309,203
5624204		644.047	624 422 404	DECEMBELL AND DELICIONATALE	¢4.446.260.265
562K284		\$44,047	\$24,432,194	RESEARCH AND DEVELOPMENT	\$1,146,369,265
		4	4		4
775K563		\$76,350	\$24,432,194	RESEARCH AND DEVELOPMENT	\$1,146,369,265
4000084578		\$11,110	\$24,432,194	RESEARCH AND DEVELOPMENT	\$1,146,369,265
4000100062		\$7,049	\$24,432,194	RESEARCH AND DEVELOPMENT	\$1,146,369,265
4000125663		\$39,817	\$24,432,194	RESEARCH AND DEVELOPMENT	\$1,146,369,265
4000136270		-\$1,006	\$24,432,194	RESEARCH AND DEVELOPMENT	\$1,146,369,265
4000145143		\$95,035	\$24,432,194	RESEARCH AND DEVELOPMENT	\$1,146,369,265
4000150871		\$4,716	\$24,432,194	RESEARCH AND DEVELOPMENT	\$1,146,369,265
4000152786		\$203,943	\$24,432,194	RESEARCH AND DEVELOPMENT	\$1,146,369,265
4000154975		\$10,615	\$24,432,194	RESEARCH AND DEVELOPMENT	\$1,146,369,265
4000156592		\$27,842	\$24,432,194	RESEARCH AND DEVELOPMENT	\$1,146,369,265
4000158523		\$59,185	\$24,432,194	RESEARCH AND DEVELOPMENT	\$1,146,369,265
4000160017		\$0	\$24,432,194	RESEARCH AND DEVELOPMENT	\$1,146,369,265
4000160033		\$2,107	\$24,432,194	RESEARCH AND DEVELOPMENT	\$1,146,369,265
4000160093		\$32,021	\$24,432,194	RESEARCH AND DEVELOPMENT	\$1,146,369,265
4000160364		\$20,601	\$24,432,194	RESEARCH AND DEVELOPMENT	\$1,146,369,265
4000161062		\$289,348	\$24,432,194	RESEARCH AND DEVELOPMENT	\$1,146,369,265
4000161873		\$65,532	\$24,432,194	RESEARCH AND DEVELOPMENT	\$1,146,369,265
4000164602		\$0	\$24,432,194	RESEARCH AND DEVELOPMENT	\$1,146,369,265
4000164801		\$5,969	\$24,432,194	RESEARCH AND DEVELOPMENT	\$1,146,369,265
4000167438		\$44,668	\$24,432,194	RESEARCH AND DEVELOPMENT	\$1,146,369,265
4000167866		\$109,455	\$24,432,194	RESEARCH AND DEVELOPMENT	\$1,146,369,265
4000170418		\$59,511	\$24,432,194	RESEARCH AND DEVELOPMENT	\$1,146,369,265
4000170517		\$90,541	\$24,432,194	RESEARCH AND DEVELOPMENT	\$1,146,369,265
4000171856		\$253,762	\$24,432,194	RESEARCH AND DEVELOPMENT	\$1,146,369,265
4000173591		\$34,217	\$24,432,194	RESEARCH AND DEVELOPMENT	\$1,146,369,265
4000174400		\$79,154	\$24,432,194	RESEARCH AND DEVELOPMENT	\$1,146,369,265
4000175377		\$71,785	\$24,432,194	RESEARCH AND DEVELOPMENT	\$1,146,369,265
4000176370		\$27,336	\$24,432,194	RESEARCH AND DEVELOPMENT	\$1,146,369,265
4000177997		\$55,736	\$24,432,194	RESEARCH AND DEVELOPMENT	\$1,146,369,265
#19067-S12				RESEARCH AND DEVELOPMENT	
		\$139,311	\$24,432,194		\$1,146,369,265
134124-G003969	64.350.454	\$125,209	\$24,432,194	RESEARCH AND DEVELOPMENT	\$1,146,369,265
	\$1,359,454	\$10,793,476	\$24,432,194	RESEARCH AND DEVELOPMENT	\$1,146,369,265
,		44.	4		
10010454		\$30,911	\$1,308,359	RESEARCH AND DEVELOPMENT	\$1,146,369,265
L99080MJM		\$13,333	\$1,308,359	RESEARCH AND DEVELOPMENT	\$1,146,369,265
SUBK00011715		\$18,048	\$1,308,359	RESEARCH AND DEVELOPMENT	\$1,146,369,265

	Federal CFDA	Additional Award Identification	Name of Funder Pass-Through
Federal Awarding Agency/Program Title	Number	(Optional)	Entity
CONCERNATION DECEMBENT AND DEVELOPMENT	04.000		VIRGINIA POLYTECHNIC INSTITUTE
CONSERVATION RESEARCH AND DEVELOPMENT	81.086		AND STATE UNIVERSITY
CONSERVATION RESEARCH AND DEVELOPMENT	81.086		ALCENOL BIOTECH
RENEWABLE ENERGY RESEARCH AND DEVELOPMENT	81.087		ALGENOL BIOTECH AMERICAN INSTITUTE OF CHEMICAL
RENEWABLE ENERGY RESEARCH AND DEVELOPMENT	81.087		ENGINEERS (AICHE)
NENEWABLE ENERGY RESEARCH AND DEVELOPMENT	81.087		AMERICAN INSTITUTE OF CHEMICAL
RENEWABLE ENERGY RESEARCH AND DEVELOPMENT	81.087		ENGINEERS (AICHE)
HENERAL ENGINEERS HIGH YING SEVERS MENT	021007		AMERICAN INSTITUTE OF CHEMICAL
RENEWABLE ENERGY RESEARCH AND DEVELOPMENT	81.087		ENGINEERS (AICHE)
RENEWABLE ENERGY RESEARCH AND DEVELOPMENT	81.087		NORTHWESTERN UNIVERSITY
RENEWABLE ENERGY RESEARCH AND DEVELOPMENT	81.087		TEXAS A&M UNIVERSITY
			TEXAS TECH UNIVERSITY HEALTH
RENEWABLE ENERGY RESEARCH AND DEVELOPMENT	81.087		SCIENCES CENTER
RENEWABLE ENERGY RESEARCH AND DEVELOPMENT	81.087		UNIVERSITY OF DELAWARE
RENEWABLE ENERGY RESEARCH AND DEVELOPMENT	81.087		UNIVERSITY OF WASHINGTON
RENEWABLE ENERGY RESEARCH AND DEVELOPMENT	81.087		VANDERBILT UNIVERSITY
RENEWABLE ENERGY RESEARCH AND DEVELOPMENT	81.087		
			CHILDREN'S HEALTHCARE OF
FOSSIL ENERGY RESEARCH AND DEVELOPMENT	81.089		ATLANTA, INC.
FOSSIL ENERGY RESEARCH AND DEVELOPMENT	81.089		RTI INTERNATIONAL
FOSSIL ENERGY RESEARCH AND DEVELOPMENT	81.089		SOUTHWEST RESEARCH INSTITUTE
FOSSIL ENERGY RESEARCH AND DEVELOPMENT	81.089		SOUTHWEST RESEARCH INSTITUTE
			TELEDYNE SCIENTIFIC AND IMAGING,
FOSSIL ENERGY RESEARCH AND DEVELOPMENT	81.089		LLC
FOSSIL ENERGY RESEARCH AND DEVELOPMENT	81.089		UNIVERSITY OF CENTRAL FLORIDA
FOSSIL ENERGY RESEARCH AND DEVELOPMENT  ENVIRONMENTAL REMEDIATION AND WASTE PROCESSING AND	81.089		SRS COMMUNITY REUSE
DISPOSAL	81.104		ORGANIZATION
ENVIRONMENTAL REMEDIATION AND WASTE PROCESSING AND DISPOSAL TRANSPORT OF TRANSURANIC WASTES TO THE WASTE ISOLATION PILOT PLANT: STATES AND TRIBAL CONCERNS, PROPOSED SOLUTIONS STEWARDSHIP SCIENCE GRANT PROGRAM	81.104 81.106 81.112		SRS COMMUNITY REUSE ORGANIZATION  SOUTHERN STATES ENERGY BOARD LAWRENCE BERKELEY NATIONAL LABORATORY
STEWARDSHIP SCIENCE GRANT PROGRAM	81.112		
DEFENSE NUCLEAR NONPROLIFERATION RESEARCH	81.113		NORTH CAROLINA STATE UNIVERSITY
DEFENSE NUCLEAR NONPROLIFERATION RESEARCH	81.113		UNIVERSITY OF MICHIGAN
DEFENSE NUCLEAR NONPROLIFERATION RESEARCH	81.113		
ENERGY EFFICIENCY AND RENEWABLE ENERGY INFORMATION DISSEMINATION, OUTREACH, TRAINING AND TECHNICAL ANALYSIS/ASSISTANCE	81.117		CLEAN ENERGY STATES ALLIANCE
ENERGY EFFICIENCY AND RENEWABLE ENERGY INFORMATION DISSEMINATION, OUTREACH, TRAINING AND TECHNICAL ANALYSIS (ASSISTANCE)	81.117		
ANALYSIS/ASSISTANCE	01.11/		KENNESAW STATE UNIVERSITY
NUCLEAR ENERGY RESEARCH, DEVELOPMENT AND DEMONSTRATION	81.121		RESEARCH AND SERVICE FOUNDATION
NUCLEAR ENERGY RESEARCH, DEVELOPMENT AND DEMONSTRATION	81.121		
NUCLEAR ENERGY RESEARCH, DEVELOPMENT AND DEMONSTRATION	81.121		PURDUE UNIVERSITY
NUCLEAR ENERGY RESEARCH, DEVELOPMENT AND	04.434		DI IODUE I IAIN (COCT)
DEMONSTRATION	81.121		PURDUE UNIVERSITY
NUCLEAR ENERGY RESEARCH, DEVELOPMENT AND	01 124		CVD A CLICE LIANUS EDCITIO
DEMONSTRATION	81.121		SYRACUSE UNIVERSITY
NUCLEAR ENERGY RESEARCH, DEVELOPMENT AND	01 121		CVDACUSE LINUVERSITY
DEMONSTRATION NUCLEAR ENERGY RESEARCH, DEVELOPMENT AND	81.121		SYRACUSE UNIVERSITY
DEMONSTRATION	81.121		UNIVERSITY OF NEBRASKA-LINCOLN
5201011V111011	01.121		SATURDATA OF MEDIASIA LINCOLN

Indented and italicized award lines indicate pass-through funding.

Identifying Number Assigned By Funder Pass-Through Entity	Total Amount Provided to Sub-Recipients	Federal Expenditures	Federal Program Total	Cluster Name	Cluster Total
""		460 700	44 000 050		44 446 060 065
#429399-19034	¢52,220	\$63,702	\$1,308,359	RESEARCH AND DEVELOPMENT	\$1,146,369,265
0/20/47 A CDA4T	\$52,329	\$1,182,365	\$1,308,359	RESEARCH AND DEVELOPMENT	\$1,146,369,265
8/29/17 AGRMT		\$65,176	\$4,318,510	RESEARCH AND DEVELOPMENT	\$1,146,369,265
4		\$116,678	\$4,318,510	RESEARCH AND DEVELOPMENT	\$1,146,369,265
DE-EE0007888-09-6		\$230,963	\$4,318,510	RESEARCH AND DEVELOPMENT	\$1,146,369,265
DE-EE0007888-10-5		\$526,389	\$4,318,510	RESEARCH AND DEVELOPMENT	\$1,146,369,265
SP0045962-PROJ0012882		\$74,877	\$4,318,510	RESEARCH AND DEVELOPMENT	\$1,146,369,265
M1900414		\$75,053	\$4,318,510	RESEARCH AND DEVELOPMENT	\$1,146,369,265
210345-01		\$70,271	\$4,318,510	RESEARCH AND DEVELOPMENT	\$1,146,369,265
#53038		\$91,516	\$4,318,510	RESEARCH AND DEVELOPMENT	\$1,146,369,265
UWSC11179		\$166,346	\$4,318,510	RESEARCH AND DEVELOPMENT	\$1,146,369,265
UNIV58977		\$39,161	\$4,318,510	RESEARCH AND DEVELOPMENT	\$1,146,369,265
	\$107,467	\$2,862,080	\$4,318,510	RESEARCH AND DEVELOPMENT	\$1,146,369,265
SSA FOR GRA SUPPORT- FUJIMOTO		\$23,727	\$1,700,343	RESEARCH AND DEVELOPMENT	\$1,146,369,265
AWARD_CONTRACT_LINE_1		4404.000	44 700 040		44 446 060 065
7362 L99007RI		\$104,069	\$1,700,343	RESEARCH AND DEVELOPMENT	\$1,146,369,265
		\$38,318	\$1,700,343	RESEARCH AND DEVELOPMENT	\$1,146,369,265
M99005RR		\$107,643	\$1,700,343	RESEARCH AND DEVELOPMENT	\$1,146,369,265
AGR DTD 3/25/2020		\$19.835	\$1,700,343	RESEARCH AND DEVELOPMENT	\$1,146,369,265
#16306016-01		\$65,296	\$1,700,343	RESEARCH AND DEVELOPMENT	\$1,146,369,265
	\$70,351	\$1,341,455	\$1,700,343	RESEARCH AND DEVELOPMENT	\$1,146,369,265
1998F0586		\$195,846	\$337,705	N/A	\$0
WORKFORCE OPPORTUNITIES IN					
REGIONAL CAREERS (WORC)		\$141,859	\$337,705	N/A	\$0
919		\$293,524	\$293,524	N/A	\$0
6964123		\$126,146	\$225,629	RESEARCH AND DEVELOPMENT	\$1,146,369,265
0304123		\$99,483	\$225,629	RESEARCH AND DEVELOPMENT	\$1,146,369,265
2014-0501-05		\$193,721	\$2,165,659	RESEARCH AND DEVELOPMENT	\$1,146,369,265
SUBK0009797	40.47.554	\$63,799	\$2,165,659	RESEARCH AND DEVELOPMENT	\$1,146,369,265
	\$847,551	\$1,908,139	\$2,165,659	RESEARCH AND DEVELOPMENT	\$1,146,369,265
SUBEE0007667		\$2,565	\$503,475	RESEARCH AND DEVELOPMENT	\$1,146,369,265
		, ,	, ,		, , , ,
	\$59,310	\$500,910	\$503,475	RESEARCH AND DEVELOPMENT	\$1,146,369,265
DE-NE0008474		\$15,000	\$1,497,451	N/A	\$0
		\$200,256	\$1,497,451	N/A	\$0
14000271-002		\$7,333	\$1,497,451	RESEARCH AND DEVELOPMENT	\$1,146,369,265
14000276-006.		\$69,960	\$1,497,451	RESEARCH AND DEVELOPMENT	\$1,146,369,265
#30308-05133-S01		\$60,648	\$1,497,451	RESEARCH AND DEVELOPMENT	\$1,146,369,265
28643-04465-S02		\$65,233	\$1,497,451	RESEARCH AND DEVELOPMENT	\$1,146,369,265
25-1120-0014-004		\$36,434	\$1,497,451	RESEARCH AND DEVELOPMENT	\$1,146,369,265

	F. d 1	Additional	Manager St.
	Federal CFDA	Award	Name of Funder
Federal Awarding Agency/Program Title	Number	Identification (Optional)	Pass-Through Entity
NUCLEAR ENERGY RESEARCH, DEVELOPMENT AND DEMONSTRATION	81.121	(Ориони)	Entity
ELECTRICITY RESEARCH, DEVELOPMENT AND ANALYSIS	81.122		
ADVANCED RESEARCH PROJECTS AGENCY - ENERGY	81.135		CARNEGIE MELLON UNIVERSITY
ADVANCED RESEARCH PROJECTS AGENCY - ENERGY	81.135		LEHIGH UNIVERSITY
ADVANCED RESEARCH PROJECTS AGENCT - ENERGY	01.133		MASSACHUSETTS INSTITUTE OF
ADVANCED RESEARCH PROJECTS AGENCY - ENERGY	81.135		TECHNOLOGY
ADVANCED RESEARCH PROJECTS AGENCY - ENERGY	81.135		OREGON STATE UNIVERSITY
ADVANCED RESEARCH PROJECTS AGENCY - ENERGY	81.135		PENNSYLVANIA STATE UNIVERSITY
ADVANCED RESEARCH PROSECTS AGENCY - ENERGY	01.133		RENSSELAER POLYTECHNIC
ADVANCED RESEARCH PROJECTS AGENCY - ENERGY	81.135		INSTITUTE
ADVANCED RESEARCH PROJECTS AGENCY - ENERGY	81.135		UNIVERSITY OF MICHIGAN
ADVANCED RESEARCH PROJECTS AGENCY - ENERGY	81.135		UNIVERSITY OF WIICHIGAN
MINORITY ECONOMIC IMPACT	81.137		
	01.137		
ENVIRONMENTAL MONITORING/CLEANUP, CULTURAL AND RESOURCE			
MGMT., EMERGENCY RESPONSE RESEARCH, OUTREACH, TECHNICAL	01 214		
ANALYSIS	81.214		VENNECALL CTATE LINUVED CITY
ENVIRONMENTAL MONITORING/CLEANUP, CULTURAL AND			KENNESAW STATE UNIVERSITY
RESOURCE MGMT., EMERGENCY RESPONSE RESEARCH, OUTREACH,			RESEARCH AND SERVICE
TECHNICAL ANALYSIS	81.214		FOUNDATION
ENVIRONMENTAL MONITORING/CLEANUP, CULTURAL AND RESOURCE			
MGMT., EMERGENCY RESPONSE RESEARCH, OUTREACH, TECHNICAL			
ANALYSIS	81.214		
			SAVANNAH RIVER NUCLEAR
SRNS TIMS BRANCH WETLAND SCIENTIFIC FOCUS AREA	81.RD	0000448600	SOLUTIONS, LLC
MODAL MODELING OF ACOUSTOELASTIC SYSTEMS	81.RD	2003656	SANDIA NATIONAL LABORATORIES
			SAVANNAH RIVER NUCLEAR
HYDROGEN PROCESS IMAGING USING MAGNETIC FIELDS	81.RD	2018-000008	SOLUTIONS, LLC
THE CENTER FOR BIOENERGY INNOVATION	81.RD	4000158359	UT-BATTELLE, LLC
ELUCIDATING THE ROLE OF RECEPTOR LIKE KINASES IN W	81.RD	4000167801	UT-BATTELLE, LLC
NUMERICAL METHODS FOR ADAPTIVE SPARSE GRID DISCRET	81.RD	4000172831	UT-BATTELLE, LLC
USDOE ASIAN FELLOWS PROGRAM	81.RD	400165132	UT-BATTELLE, LLC
			LAWRENCE BERKELEY NATIONAL
CHARACTERIZATION OF METAL-UTILIZATION AND METAL-RE	81.RD	7481316	LABORATORY
2017-18 SBC-CAT PERSONNEL ASSIGNMENT FOR GERD ROSE	81.RD	7F30217	UCHICAGO ARGONNE, LLC
COMPARATIVE ANALYSIS OF BIOCONVERSION AND/OR BIOPR	81.RD	C-5011	FLORIDA A&M UNIVERSITY
			KENNESAW STATE UNIVERSITY
			RESEARCH AND SERVICE
DOE-LBNL U OF CA	81.RD	DE-AC02-05CH11231	FOUNDATION
VERIFICATION AND VALIDATION PROBLEMS FOR ACOUSTIC	81.RD	PO#2152262	
SREL R&D OF CEMENTITIOUS-TYPE MATERIALS AND SOIL	81.RD	SRRA099188	SAVANNAH RIVER REMEDIATION, LLC
AQUEOUS AND SOLID PHASE CHARACTERIZATION OF POTENT	81.RD	SRRA151648	SAVANNAH RIVER REMEDIATION, LLC
			NATIONAL RENEWABLE ENERGY
EASYER: ACCELERATING A METHOD TO EVOLVE NEW ENZYME	81.RD	XCE99201301	LABORATORY
TOTAL DEPARTMENT OF ENERGY			
DEPARTMENT OF EDUCATION			
ADULT EDUCATION - BASIC GRANTS TO STATES	84.002		
FEDERAL SUPPLEMENTAL EDUCATIONAL OPPORTUNITY GRANTS	84.007		
TITLE I GRANTS TO LOCAL EDUCATIONAL AGENCIES	84.010		
TITLE I GRANTS TO LOCAL EDUCATIONAL AGENCIES	84.010		CLARKE COUNTY SCHOOL DISTRICT
MIGRANT EDUCATION STATE GRANT PROGRAM	84.011		
TITLE I STATE AGENCY PROGRAM FOR NEGLECTED AND DELINQUENT			
CHILDREN AND YOUTH	84.013		
NATIONAL RESOURCE CENTERS PROGRAM FOR FOREIGN LANGUAGE AND			
AREA STUDIES OR FOREIGN LANGUAGE AND INTERNATIONAL STUDIES			
PROGRAM AND FOREIGN LANGUAGE AND AREA STUDIES FELLOWSHIP			
PROGRAM	84.015		
UNDERGRADUATE INTERNATIONAL STUDIES AND FOREIGN LANGUAGE			
PROGRAMS	84.016		
INTERNATIONAL RESEARCH AND STUDIES	84.017		

Indented and italicized award lines indicate pass-through funding.

Identifying Number Assigned By Funder Pass-Through	Total Amount Provided to	Federal	Federal Program	Cluster	Cluster
Entity	Sub-Recipients	Expenditures	Total	Name	Total
	\$361,977	\$1,042,587	\$1,497,451	RESEARCH AND DEVELOPMENT	\$1,146,369,265
	\$89,752	\$434,332	\$434,332	RESEARCH AND DEVELOPMENT	\$1,146,369,265
1070254-427580		\$828	\$2,705,120	RESEARCH AND DEVELOPMENT	\$1,146,369,265
#543891-78003		\$25,861	\$2,705,120	RESEARCH AND DEVELOPMENT	\$1,146,369,265
#343031 70003		723,001	72,703,120	RESEARCH AND DEVELOT WENT	71,140,303,203
		450.005	40 705 400	DESCRIPTION AND DELVE OR ADMIT	44 446 060 065
S4872, PO#374367		\$68,096	\$2,705,120	RESEARCH AND DEVELOPMENT	\$1,146,369,265
#G0173A-A		\$64,796	\$2,705,120	RESEARCH AND DEVELOPMENT	\$1,146,369,265
5666UGRFEARPA0821		\$185,015	\$2,705,120	RESEARCH AND DEVELOPMENT	\$1,146,369,265
A12820		\$265,978	\$2,705,120	RESEARCH AND DEVELOPMENT	\$1,146,369,265
SUBK00010993		\$55,113	\$2,705,120	RESEARCH AND DEVELOPMENT	\$1,146,369,265
302,100020330	\$30,924	\$2,039,433	\$2,705,120	RESEARCH AND DEVELOPMENT	\$1,146,369,265
	730,924				
		\$103,344	\$103,344	N/A	\$0
		\$159,244	\$5,986,520	N/A	\$0
		. ,	, , ,	,	
4000155072		\$342	\$5.986.520	RESEARCH AND DEVELOPMENT	\$1.146.369.265
4000155072		\$342	\$5,986,520	RESEARCH AND DEVELOPMENT	\$1,146,369,265
	\$185,291	\$5,826,934	\$5,986,520	RESEARCH AND DEVELOPMENT	\$1,146,369,265
448600		\$1.315	\$3,796,855	RESEARCH AND DEVELOPMENT	\$1,146,369,265
2003656		\$36,828	\$3,796,855	RESEARCH AND DEVELOPMENT	\$1,146,369,265
2003030		230,020	\$3,730,633	RESEARCH AND DEVELOPIVIENT	\$1,140,303,203
2040 000000		6444 527	¢2.706.055	DECEA DOLLAND DELICIODA AGNIT	¢4 4 4 C 2 C 0 2 C F
2018-000008		\$111,527	\$3,796,855	RESEARCH AND DEVELOPMENT	\$1,146,369,265
4000158359		\$2,499,321	\$3,796,855	RESEARCH AND DEVELOPMENT	\$1,146,369,265
4000167801		<i>\$32,689</i>	\$3,796,855	RESEARCH AND DEVELOPMENT	\$1,146,369,265
4000172831		\$36,023	\$3,796,855	RESEARCH AND DEVELOPMENT	\$1,146,369,265
400165132		\$115,993	\$3,796,855	RESEARCH AND DEVELOPMENT	\$1,146,369,265
		, ,,,,,,,	, -,,		, , ,,,,,,,,,,,,,,,,,,,,,,,,,,,,,,,,,,,
7481316		\$104,382	\$3,796,855	RESEARCH AND DEVELOPMENT	\$1,146,369,265
7F30217		\$174,559	\$3,796,855	RESEARCH AND DEVELOPMENT	\$1,146,369,265
C-5011		\$32,897	\$3,796,855	RESEARCH AND DEVELOPMENT	\$1,146,369,265
DE-AC02-05CH11231		\$17,854	\$3,796,855	RESEARCH AND DEVELOPMENT	\$1,146,369,265
		\$37,762	\$3,796,855	RESEARCH AND DEVELOPMENT	\$1,146,369,265
SRRA099188		\$367,509	\$3,796,855	RESEARCH AND DEVELOPMENT	\$1,146,369,265
3///A033100		7307,303	73,730,033	RESEARCH AND DEVELOT WENT	Ş1,1 <del>4</del> 0,303,203
SRRA151648		\$149,287	\$3,796,855	RESEARCH AND DEVELOPMENT	\$1,146,369,265
XCE99201301		\$78,909	\$3,796,855	RESEARCH AND DEVELOPMENT	\$1,146,369,265
	\$6,451,692	\$54,143,799			
		\$19,604,304	\$19,604,304	N/A	\$0
		\$15,010,827	\$15,010,827	STUDENT FINANCIAL ASSISTANCE	\$2,208,447,042
	\$546,261,318	\$559,644,729	\$559,644,729	N/A	\$0
RCLCDRE216370CV	ψ5 (0)202)515	\$0	\$559,644,729	RESEARCH AND DEVELOPMENT	\$1,146,369,265
NCLCDNL210370CV	¢E 000 2E0	\$7,236,444		N/A	
	\$5,009,250	\$7,230,444	\$7,236,444	N/A	\$0
	\$890,294	\$1,603,667	\$1,603,667	N/A	\$0
	7050,234		- \$1,003,007		
		\$546,388	\$546,388	RESEARCH AND DEVELOPMENT	\$1,146,369,265
		\$65,351	\$65,351	N/A	\$0
		\$83,937	\$83,937	RESEARCH AND DEVELOPMENT	\$1,146,369,265
		,	,,		. , ,,

	Federal		Manage of Earth and a second an
	CFDA	Award Identification	Name of Funder Pass-Through
Federal Awarding Agency/Program Title	Number	(Optional)	Entity
OVERSEAS PROGRAMS - GROUP PROJECTS ABROAD	84.021		·
OVERSEAS PROGRAMS - DOCTORAL DISSERTATION RESEARCH ABROAD	84.022		
SPECIAL EDUCATION GRANTS TO STATES	84.027		CLARKE COUNTY SCHOOL DISTRICT
SPECIAL EDUCATION GRANTS TO STATES	84.027		
HIGHER EDUCATION INSTITUTIONAL AID	84.031		KENNESAW STATE UNIVERSITY RESEARCH AND SERVICE
HIGHER EDUCATION INSTITUTIONAL AID	84.031		FOUNDATION
HIGHER EDUCATION INSTITUTIONAL AID	84.031		AMERICAN NATIONAL RED CROSS
FEDERAL WORK-STUDY PROGRAM  FEDERAL WORK-STUDY PROGRAM	84.033 84.033		EAST ATLANTA KIDS CLUB
FEDERAL WORK-STUDY PROGRAM	84.033		ESSENTIAL2LIFE INC
FEDERAL WORK-STUDY PROGRAM	84.033		ESSENTIALZEITE INC
FEDERAL PERKINS LOAN (FPL)- FEDERAL CAPITAL CONTRIBUTIONS	84.038		
TRIO STUDENT SUPPORT SERVICES	84.042		
			GEORGIA SOUTHERN UNIVERSITY RESEARCH AND SERVICE
TRIO STUDENT SUPPORT SERVICES	84.042		FOUNDATION, INC.
TRIO STUDENT SUPPORT SERVICES	84.042		
TRIO TALENT SEARCH TRIO TALENT SEARCH	84.044 84.044		
TRIO UPWARD BOUND	84.047		
			KENNESAW STATE UNIVERSITY RESEARCH AND SERVICE
TRIO UPWARD BOUND	84.047		FOUNDATION
TRIO UPWARD BOUND	84.047		KENNESAW STATE UNIVERSITY  RESEARCH AND SERVICE  FOUNDATION
			KENNESAW STATE UNIVERSITY RESEARCH AND SERVICE
TRIO UPWARD BOUND	84.047		FOUNDATION
TRIO UPWARD BOUND	84.047		
CAREER AND TECHNICAL EDUCATION BASIC GRANTS TO STATES	84.048		CTAE RESOURCE NETWORK, INC.
CAREER AND TECHNICAL EDUCATION BASIC GRANTS TO STATES  CAREER AND TECHNICAL EDUCATION NATIONAL PROGRAMS	84.048 <i>84.051</i>		GWINNETT COUNTY
FEDERAL PELL GRANT PROGRAM	84.063		GWINNETT COUNTY
TRIO EDUCATIONAL OPPORTUNITY CENTERS	84.066		
FUND FOR THE IMPROVEMENT OF POSTSECONDARY EDUCATION	84.116		
FUND FOR THE IMPROVEMENT OF POSTSECONDARY EDUCATION	84.116		UNIVERSITY OF MINNESOTA
FUND FOR THE IMPROVEMENT OF POSTSECONDARY EDUCATION	84.116		
MINORITY SCIENCE AND ENGINEERING IMPROVEMENT REHABILITATION SERVICES VOCATIONAL REHABILITATION GRANTS TO	84.120		
STATES	84.126		
REHABILITATION LONG-TERM TRAINING	84.129		
MIGRANT EDUCATION HIGH SCHOOL EQUIVALENCY PROGRAM	84.141		
MIGRANT EDUCATION COULDED ASSISTANCE MICRANT PROCESAM	84.144		
MIGRANT EDUCATION COLLEGE ASSISTANCE MIGRANT PROGRAM  SPECIAL EDUCATION PRESCHOOL GRANTS	84.149 84.173		
REHABILITATION SERVICES INDEPENDENT LIVING SERVICES FOR OLDER			
INDIVIDUALS WHO ARE BLIND	84.177		
SPECIAL EDUCATION-GRANTS FOR INFANTS AND FAMILIES	84.181		
SCHOOL SAFETY NATIONAL ACTIVITIES (FORMERLY, SAFE AND DRUG-FREE SCHOOLS AND COMMUNITIES-NATIONAL PROGRAMS)	84.184		GEORGIA SOUTHERN UNIVERSITY
SCHOOL SAFETY NATIONAL ACTIVITIES (FORMERLY, SAFE AND DRUG	î-		RESEARCH AND SERVICE
FREE SCHOOLS AND COMMUNITIES-NATIONAL PROGRAMS)	84.184		FOUNDATION, INC.
SUPPORTED EMPLOYMENT SERVICES FOR INDIVIDUALS WITH THE MOST			
SIGNIFICANT DISABILITIES	84.187		
	84.196		
EDUCATION FOR HOMELESS CHILDREN AND YOUTH			
EDUCATION FOR HOMELESS CHILDREN AND YOUTH GRADUATE ASSISTANCE IN AREAS OF NATIONAL NEED GRADUATE ASSISTANCE IN AREAS OF NATIONAL NEED	84.200 84.200		

Indented and italicized award lines indicate pass-through funding.

Identifying Number Assigned By Funder Pass-Through	Total Amount Provided to	Federal	Federal Program	Cluster	Cluster
Entity	Sub-Recipients	Expenditures	Total	Name	Total
		\$3,072	\$3,072	RESEARCH AND DEVELOPMENT	\$1,146,369,265 \$1,146,369,265
RCLCD0001097301		\$28,874 <i>\$289,960</i>	\$28,874	RESEARCH AND DEVELOPMENT RESEARCH AND DEVELOPMENT	\$1,146,369,265
KCLCD0001097301		<i>\$203,300</i>	\$358,724,339	SPECIAL EDUCATION CLUSTER	\$1,140,309,203
	\$340,994,759	\$358,434,379	\$358,724,339	(IDEA)	\$368,697,555
	\$340,554,735	\$16,780,873	\$17,514,281	N/A	\$308,097,333
		710,760,673	\$17,314,201	NA	Ç
P116F140432		\$130,801	\$17,514,281	RESEARCH AND DEVELOPMENT	\$1,146,369,265
		\$602,607	\$17,514,281	RESEARCH AND DEVELOPMENT	\$1,146,369,265
CON010138		\$10,220		STUDENT FINANCIAL ASSISTANCE	\$2,208,447,042
CON011249		\$3,350		STUDENT FINANCIAL ASSISTANCE	\$2,208,447,042
CON011238		\$11,464		STUDENT FINANCIAL ASSISTANCE	\$2,208,447,042
		\$14,302,944	, ,- ,	STUDENT FINANCIAL ASSISTANCE	\$2,208,447,042
		\$24,102,223		STUDENT FINANCIAL ASSISTANCE	\$2,208,447,042
		\$288,346	\$3,558,328	RESEARCH AND DEVELOPMENT	\$1,146,369,265
63828383-27		\$466,503	\$3,558,328	TRIO CLUSTER	\$12,068,474
		\$2,803,479	\$3,558,328	TRIO CLUSTER	\$12,068,474
		\$366,493	\$2,259,258	RESEARCH AND DEVELOPMENT	\$1,146,369,265
		\$1,892,765	\$2,259,258	TRIO CLUSTER	\$12,068,474
		\$1,057,513	\$7,013,209	RESEARCH AND DEVELOPMENT	\$1,146,369,265
P047A170751		\$275.039	\$7,013,209	TRIO CLUSTER	\$12,068,474
704771270731		<i>\$273,033</i>	<i>\$1,013,203</i>	THIO CLOSTEN	<i>\$12,000,474</i>
P047A170766		\$219,211	\$7,013,209	TRIO CLUSTER	\$12,068,474
			, , , , , , , , , , , , , , , , , , , ,		
PO47M170078		\$240,158	\$7,013,209	TRIO CLUSTER	\$12,068,474
		\$5,221,288	\$7,013,209	TRIO CLUSTER	\$12,068,474
CTAE6073		\$33,683	\$44,627,769	N/A	\$0
	\$18,963,542	\$44,594,086	\$44,627,769	N/A	\$0
CON013286		\$9,111	\$9,111	RESEARCH AND DEVELOPMENT	\$1,146,369,265
		\$755,564,670	\$755,564,670	STUDENT FINANCIAL ASSISTANCE	\$2,208,447,042
		\$362,319	\$362,319	TRIO CLUSTER	\$12,068,474
		\$83,168	\$1,256,024	N/A	\$0
A004497002		\$26,342	\$1,256,024	RESEARCH AND DEVELOPMENT	\$1,146,369,265
	\$993,919	\$1,146,514	\$1,256,024	RESEARCH AND DEVELOPMENT	\$1,146,369,265
		\$399,716	\$399,716	N/A	\$0
		\$64,043,862	\$64,043,862	N/A	\$0
		\$347,979	\$347,979	N/A	\$0
		\$759,302	\$759,302	N/A	\$0
		\$58,699	\$58,699	N/A	\$0
		\$1,234,150	\$1,234,150	N/A	\$0
				SPECIAL EDUCATION CLUSTER	
	\$10,206,249	\$10,263,176	\$10,263,176	(IDEA)	\$368,697,555
		\$1,258,997	\$1,258,997	N/A	\$0
		\$16,106,064	\$16,106,064	N/A	\$0
				·	
		\$946,981	\$950,684	N/A	\$0
63828383-28		\$3,703	\$950,684	RESEARCH AND DEVELOPMENT	\$1,146,369,265
		\$604.456	¢604.4F6	N/A	ċc
	¢2 422 027	\$694,456	\$694,456		\$0 \$0
	\$2,432,027	\$2,772,262 \$89,496	\$2,772,262	N/A N/A	\$0
			\$404,887	RESEARCH AND DEVELOPMENT	\$1,146,369,265
		\$315,391	\$404,887	NESEARCH AIND DEVELOPIVIENT	\$1,140,309,265

Federal Awarding Agency/Program Title	Federal CFDA Number	Additional Award Identification (Optional)	Name of Funder Pass-Through Entity
NNOVATIVE APPROACHES TO LITERACY, FULL-SERVICE COMMUNITY	Number	(Optional)	Littly
SCHOOLS: AND PROMISE NEIGHBORHOODS	84.215		
TRIO MCNAIR POST-BACCALAUREATE ACHIEVEMENT	84.217		
	011217		GEORGIA SOUTHERN UNIVERSITY RESEARCH AND SERVICE
TRIO MCNAIR POST-BACCALAUREATE ACHIEVEMENT	84.217		FOUNDATION, INC.
RIO MCNAIR POST-BACCALAUREATE ACHIEVEMENT	84.217		
CENTERS FOR INTERNATIONAL BUSINESS EDUCATION	84.220		
CENTERS FOR INTERNATIONAL BUSINESS EDUCATION	84.220		
ANGUAGE RESOURCE CENTERS	84.229		
EHABILITATION SERVICES DEMONSTRATION AND TRAINING PROGRAMS	84.235		
	04.000		WEST VIRGINIA UNIVERSITY
INNOVATIVE REHABILITATION TRAINING	84.263		RESEARCH CORPORATION
EDERAL DIRECT STUDENT LOANS	84.268		
HARTER SCHOOLS WENTY-FIRST CENTURY COMMUNITY LEARNING CENTERS	84.282 84.287		
TWENTY-FIRST CENTURY COMMUNITY LEARNING CENTERS	84.287		QUESTAR ASSESSMENT, INC.
			CORPORATION FOR PUBLIC
READY-TO-LEARN TELEVISION	84.295		BROADCASTING
EDUCATION RESEARCH, DEVELOPMENT AND DISSEMINATION	84.305 84.305		ARIZONA STATE UNIVERSITY
EDUCATION RESEARCH, DEVELOPMENT AND DISSEMINATION EDUCATION RESEARCH, DEVELOPMENT AND DISSEMINATION	84.305		ARIZONA STATE UNIVERSITY ARIZONA STATE UNIVERSITY
EDUCATION RESEARCH, DEVELOPMENT AND DISSEMINATION	04.303		CALIFORNIA STATE UNIVERSITY,
EDUCATION RESEARCH, DEVELOPMENT AND DISSEMINATION	84.305		LONG BEACH
EDUCATION RESEARCH, DEVELOPMENT AND DISSEMINATION	84.305		FLORIDA STATE UNIVERSITY
EDUCATION RESEARCH, DEVELOPMENT AND DISSEMINATION  EDUCATION RESEARCH, DEVELOPMENT AND DISSEMINATION	84.305		FLORIDA STATE UNIVERSITY
EDUCATION RESEARCH, DEVELOPMENT AND DISSEMINATION	84.305		MICHIGAN STATE UNIVERSITY
EDUCATION RESEARCH, DEVELOPMENT AND DISSEMINATION	84.305		NORTHERN ILLINOIS UNIVERSITY
EDUCATION RESEARCH, DEVELOPMENT AND DISSEMINATION	84.305		UNIVERSITY OF CINCINNATI
EDUCATION RESEARCH, DEVELOPMENT AND DISSEMINATION	84.305		UNIVERSITY OF CINCINNATI
EDUCATION RESEARCH, DEVELOPMENT AND DISSEMINATION	84.305		UNIVERSITY OF CINCINNATI
EDUCATION RESEARCH, DEVELOPMENT AND DISSEMINATION	84.305		UNIVERSITY OF MEMPHIS
			UNIVERSITY OF SOUTHERN
EDUCATION RESEARCH, DEVELOPMENT AND DISSEMINATION	84.305		CALIFORNIA
DUCATION RESEARCH, DEVELOPMENT AND DISSEMINATION	84.305		
PECIAL EDUCATION - STATE PERSONNEL DEVELOPMENT	84.323		
RESEARCH IN SPECIAL EDUCATION	84.324		INDIANA UNIVERSITY
RESEARCH IN SPECIAL EDUCATION	84.324		TENNESSEE STATE UNIVERSITY
ESEARCH IN SPECIAL EDUCATION	84.324		
SPECIAL EDUCATION - PERSONNEL DEVELOPMENT TO IMPROVE			
SERVICES AND RESULTS FOR CHILDREN WITH DISABILITIES	84.325		UNIVERSITY OF FLORIDA
PECIAL EDUCATION - PERSONNEL DEVELOPMENT TO IMPROVE SERVICES			
AND RESULTS FOR CHILDREN WITH DISABILITIES	84.325		
SPECIAL EDUCATION - PERSONNEL DEVELOPMENT TO IMPROVE	04.225		FACT CAROLINIA LINUVERCITY
SERVICES AND RESULTS FOR CHILDREN WITH DISABILITIES	84.325		EAST CAROLINA UNIVERSITY
SPECIAL EDUCATION - PERSONNEL DEVELOPMENT TO IMPROVE SERVICES AND RESULTS FOR CHILDREN WITH DISABILITIES	84.325		VANDERBILT UNIVERSITY
SPECIAL EDUCATION - PERSONNEL DEVELOPMENT TO IMPROVE SERVICES AND RESULTS FOR CHILDREN WITH DISABILITIES	84.325		VANDERBILT UNIVERSITY
SPECIAL EDUCATION - PERSONNEL DEVELOPMENT TO IMPROVE SERVICES	64.323		VAINDERBILL ONIVERSITT
AND RESULTS FOR CHILDREN WITH DISABILITIES	84.325		
PECIAL EDUCATION TECHNICAL ASSISTANCE AND DISSEMINATION TO	04.323		
MPROVE SERVICES AND RESULTS FOR CHILDREN WITH DISABILITIES	84.326		
GAINING EARLY AWARENESS AND READINESS FOR UNDERGRADUATE PROGRAMS	84.334		DOUGHERTY COUNTY SCHOOL SYSTEM
GAINING EARLY AWARENESS AND READINESS FOR			GEORGIA SOUTHERN UNIVERSITY RESEARCH AND SERVICE
UNDERGRADUATE PROGRAMS	84.334		FOUNDATION, INC.
			KENNESAW STATE UNIVERSITY
GAINING EARLY AWARENESS AND READINESS FOR	01 221		RESEARCH AND SERVICE
UNDERGRADUATE PROGRAMS GAINING EARLY AWARENESS AND READINESS FOR UNDERGRADUATE	84.334		FOUNDATION
PROGRAMS	84.334		

Indented and italicized award lines indicate pass-through funding.

Identifying Number Assigned By Funder Pass-Through Entity	Total Amount Provided to Sub-Recipients	Federal Expenditures	Federal Program Total	Cluster Name	Cluster Total
		\$381,926	\$381,926	N/A	\$1.146.260.26
		\$238,648	\$826,360	RESEARCH AND DEVELOPMENT	\$1,146,369,26
63828383-29		\$204,292	\$826,360	TRIO CLUSTER	\$12,068,474
03020303 23		\$383,420	\$826,360	TRIO CLUSTER	\$12,068,47
		\$800	\$490,732	N/A	\$
		\$489.932	\$490,732	RESEARCH AND DEVELOPMENT	\$1,146,369,26
		\$156,867	\$156,867	RESEARCH AND DEVELOPMENT	\$1,146,369,26
		\$505,980	\$505,980	N/A	\$(
NO UNIQUE NUMBER		\$18,214	\$18,214	N/A	\$0
VO ONIQUE NOMBER		\$1,393,328,935		STUDENT FINANCIAL ASSISTANCE	\$2,208,447,04
	\$3,424,415	\$3,803,752	\$3,803,752	N/A	\$2,200,447,04
	\$35,954,103	\$38,796,228	\$38,789,401	N/A	\$
RQSTRRE218324CV	ψου,ου ., <u>1</u> 00	-\$6,827	\$38,789,401	RESEARCH AND DEVELOPMENT	\$1,146,369,265
710077111222002707		<i>\$0,027</i>	φου,, σο, το 2		ψ1/1 /0/000/200
34824-EDU		\$68,117	\$68,117	N/A	\$(
CON009851		\$57,563	\$1,817,492	RESEARCH AND DEVELOPMENT	\$1,146,369,265
CON011146		\$70,724	\$1,817,492	RESEARCH AND DEVELOPMENT	\$1,146,369,265
CON011261		\$68,961	\$1,817,492	RESEARCH AND DEVELOPMENT	\$1,146,369,265
CON011095		\$92,842	\$1,817,492	RESEARCH AND DEVELOPMENT	\$1,146,369,265
CON011148		\$22,168	\$1,817,492	RESEARCH AND DEVELOPMENT	\$1,146,369,265
CON012288		\$37,273	\$1,817,492	RESEARCH AND DEVELOPMENT	\$1,146,369,265
CON005784		\$14,506	\$1,817,492	RESEARCH AND DEVELOPMENT	\$1,146,369,265
CON011542		\$38,493	\$1,817,492	RESEARCH AND DEVELOPMENT	\$1,146,369,265
11275002		\$50,468	\$1,817,492	RESEARCH AND DEVELOPMENT	\$1,146,369,265
CON007985		-\$20,023	\$1,817,492	RESEARCH AND DEVELOPMENT	\$1,146,369,265
CON012245		\$49,349	\$1,817,492	RESEARCH AND DEVELOPMENT	\$1,146,369,265
CON012875		\$16,892	\$1,817,492	RESEARCH AND DEVELOPMENT	\$1,146,369,265
105762552		\$70,335	\$1,817,492	RESEARCH AND DEVELOPMENT	\$1,146,369,265
	\$644,647	\$1,247,941	\$1,817,492	RESEARCH AND DEVELOPMENT	\$1,146,369,26
		\$1,383,453	\$1,383,453	N/A	\$
CON009836		\$41,465	\$399,370	RESEARCH AND DEVELOPMENT	\$1,146,369,265
CON008400		\$11,268	\$399,370	RESEARCH AND DEVELOPMENT	\$1,146,369,265
	\$81,242	\$346,637	\$399,370	RESEARCH AND DEVELOPMENT	\$1,146,369,269
30486		\$14,918	\$761,845	N/A	\$0
		\$41,063	\$761,845	N/A	\$(
CON012432		\$15,280	\$761,845	RESEARCH AND DEVELOPMENT	\$1,146,369,265
CON012432		\$13,200	\$701,643	NESEANCH AIND DEVELOPMENT	\$1,140,303,20
UNIV60494		\$47,143	\$761,845	RESEARCH AND DEVELOPMENT	\$1,146,369,265
UNIV61390		\$304	\$761,845	RESEARCH AND DEVELOPMENT	\$1,146,369,265
	-\$2,500	\$643,137	\$761,845	RESEARCH AND DEVELOPMENT	\$1,146,369,26
		\$315,846	\$315,846	RESEARCH AND DEVELOPMENT	\$1,146,369,26
586000231		\$35,185	\$4,860,921	N/A	\$0
		, ,	7 ., 200, 521		
63828383-30		-\$7,501	\$4,860,921	N/A	\$0
D2246160020		6475.000	4. 0	**/*	
P334SI60030		\$175,928	\$4,860,921	N/A	\$0
	\$500,406	\$4,451,984	\$4,860,921	N/A	\$0

	Federal CFDA	Additional Award Identification	Name of Funder Pass-Through
Federal Awarding Agency/Program Title GAINING EARLY AWARENESS AND READINESS FOR	Number	(Optional)	Entity
UNDERGRADUATE PROGRAMS	84.334		UNIVERSITY OF MONTEVALLO
CHILD CARE ACCESS MEANS PARENTS IN SCHOOL	84.335		
CHILD CARE ACCESS MEANS PARENTS IN SCHOOL	84.335		
TEACHER QUALITY PARTNERSHIP GRANTS	84.336		
TEACHER QUALITY PARTNERSHIP GRANTS	84.336		
RURAL EDUCATION	84.358		
ENGLISH LANGUAGE ACQUISITION STATE GRANTS	84.365		
ENGLISH LANGUAGE ACQUISITION STATE GRANTS	84.365		
MATHEMATICS AND SCIENCE PARTNERSHIPS	84.366		GEORGIA SOUTHERN UNIVERSITY RESEARCH AND SERVICE FOUNDATION, INC. KENNESAW STATE UNIVERSITY
			RESEARCH AND SERVICE
MATHEMATICS AND SCIENCE PARTNERSHIPS	84.366		FOUNDATION
MATHEMATICS AND SCIENCE PARTNERSHIPS	84.366		
MATHEMATICS AND SCIENCE PARTNERSHIPS	84.366		
SUPPORTING EFFECTIVE INSTRUCTION STATE GRANTS (FORMERLY			
IMPROVING TEACHER QUALITY STATE GRANTS)	84.367		NATIONAL WRITING PROJECT
SUPPORTING EFFECTIVE INSTRUCTION STATE GRANTS (FORMERLY			
IMPROVING TEACHER QUALITY STATE GRANTS)	84.367		
SUPPORTING EFFECTIVE INSTRUCTION STATE GRANTS (FORMERLY			
IMPROVING TEACHER QUALITY STATE GRANTS)	84.367		
GRANTS FOR STATE ASSESSMENTS AND RELATED ACTIVITIES	84.369		
COMPREHENSIVE LITERACY DEVELOPMENT	84.371		
SCHOOL IMPROVEMENT GRANTS	84.377		
TEACHER EDUCATION ASSISTANCE FOR COLLEGE AND HIGHER EDUCATION			
GRANTS (TEACH GRANTS) STRENGTHENING MINORITY-SERVING INSTITUTIONS	84.379 84.382		
TRANSITION PROGRAMS FOR STUDENTS WITH INTELLECTUAL DISABILITIES INTO HIGHER EDUCATION	84.407		GEORGIA SOUTHERN UNIVERSITY RESEARCH AND SERVICE FOUNDATION, INC.
TRANSITION PROGRAMS FOR STUDENTS WITH INTELLECTUAL DISABILITIES INTO HIGHER EDUCATION	84.407		
EDUCATION INNOVATION AND RESEARCH (FORMERLY INVESTING	64.407		
IN INNOVATION (I3) FUND)	84.411		OHIO STATE UNIVERSITY
RACE TO THE TOP EARLY LEARNING CHALLENGE	84.412		OHIO STATE ONIVERSITI
SUPPORTING EFFECTIVE EDUCATOR DEVELOPMENT PROGRAM	84.423		
STUDENT SUPPORT AND ACADEMIC ENRICHMENT PROGRAM	84.424		
COVID-19-EDUCATION STABILIZATION FUND	84.425	COVID-19	
NATIONAL ASSESSMENT OF EDUCATIONAL PROGRESS	84.U25	ED-IES-14-C-0071	
RACE TO THE TOP	84.U26	ARRA	
NATIONAL CENTER FOR EDUCATION STATISTICS - FR	84.U27	ED-08-CO-0030	
TOTAL DEPARTMENT OF EDUCATION			
NATIONAL ARCHIVES & RECORDS ADMINISTRATION			
NATIONAL HICTORICAL DUDICATIONS AND DECORDS CRANTS	00.003		
NATIONAL HISTORICAL PUBLICATIONS AND RECORDS GRANTS	89.003		
NATIONAL HISTORICAL PUBLICATIONS AND RECORDS GRANTS	89.003		
TOTAL NATIONAL ARCHIVES & RECORDS ADMINISTRATION			
DELTA REGIONAL AUTHORITY or DENALI COMMISSION or ELECTION ASSISTANCE COMMISSION or JAPAN U.S. FRIENDSHIP COMMISSION			
HELP AMERICA VOTE ACT REQUIREMENTS PAYMENTS	90.401		
2018 HAVA ELECTION SECURITY GRANTS	90.404		
COVID-19-2018 HAVA ELECTION SECURITY GRANTS	90.404	COVID-19	
TOTAL DELTA REGIONAL AUTHORITY OF DENALI COMMISSION OF ELECTION ASSISTANCE COMMISSION OF JAPAN U.S. FRIENDSHIP COMMISSION			

Indented and italicized award lines indicate pass-through funding.

Identifying Number Assigned By Funder Pass-Through Entity	Total Amount Provided to Sub-Recipients	Federal Expenditures	Federal Program Total	Cluster Name	Cluster Total
CON011827		\$205,325	\$4,860,921	RESEARCH AND DEVELOPMENT	\$1,146,369,265
		\$141,266	\$189,662	N/A	\$(
		\$48,396	\$189,662	RESEARCH AND DEVELOPMENT	\$1,146,369,26
		\$71,414	\$325,993	N/A	\$1,140,303,20
		\$254,579	\$325,993	RESEARCH AND DEVELOPMENT	\$1,146,369,26
	\$5,991,348	\$6,146,185	\$6,146,185	N/A	\$1,140,303,20
	\$14,523,456	\$15,554,384		N/A	\$(
	\$14,323,430	\$624,482	\$16,178,866 \$16,178,866	RESEARCH AND DEVELOPMENT	\$1,146,369,26
		3024,402	\$10,176,600	RESEARCH AND DEVELOPMENT	71,140,303,20
63828383-31		\$56,332	\$474,536	N/A	\$0
S366B160011		\$69,137	\$474,536	N/A	\$0
	\$52,843	\$66,631	\$474,536	N/A	\$0
	\$67,492	\$282,436	\$474,536	RESEARCH AND DEVELOPMENT	\$1,146,369,26
U367DI50004		\$14,830	\$59,317,823	N/A	\$0
	\$57,881,333	\$59,304,728	\$59,317,823	N/A	\$(
	\$37,001,333	\$33,304,728	\$33,317,623	N/A	J.C.
		-\$1,735	\$59,317,823	RESEARCH AND DEVELOPMENT	\$1,146,369,265
		\$13,633,479	\$13,633,479	N/A	\$0
	\$9,793,039	\$12,542,991	\$12,542,991	N/A	\$0
	\$5,509,360	\$6,013,293	\$6,013,293	N/A	\$0
		\$1,550,223	\$1,550,223	STUDENT FINANCIAL ASSISTANCE	\$2,208,447,042
		\$4,281,704	\$4,281,704	N/A	\$0
63828383-32		\$49,412	\$649,344	N/A	\$0
	\$33,949	\$599,932	\$649,344	N/A	\$0
001/040040	<del>-</del>			·	
CON012019		\$22,222	\$22,222	RESEARCH AND DEVELOPMENT	\$1,146,369,265
	44	-\$86,500	-\$86,500	N/A	\$(
	\$871,811	\$2,108,174	\$2,108,174	RESEARCH AND DEVELOPMENT	\$1,146,369,265
	\$36,323,771	\$37,642,175	\$37,642,175	N/A	\$0
	\$15,343,654	\$274,293,823	\$274,293,823	N/A	\$0
		\$128,022	\$128,022	N/A	\$0
		-\$737	-\$737	N/A	\$0
		\$18,160	\$18,160	N/A	\$0
	\$1,112,745,727	\$3,815,779,985			
		\$1,720	\$103,018	N/A	\$0
	\$18,620	\$101,298	\$103,018	RESEARCH AND DEVELOPMENT	\$1,146,369,265
	\$18,620	\$103,018			
		-\$26,004	-\$26,004	N/A	\$
		\$10,203,606	\$14,271,981	N/A	\$(
	\$428,590	\$4,068,375	\$14,271,981	N/A	\$0
	Ć420 FC0	č14 245 077			
	\$428,590	\$14,245,977			

Federal Awarding Agency/Program Title	Federal CFDA Number	Additional Award Identification (Optional)	Name of Funder Pass-Through Entity
DEPARTMENT OF HEALTH AND HUMAN SERVICES		(Spectrus)	Linux
MEDICAL RESERVE CORPS SMALL GRANT PROGRAM	93.008		ST. JUDE CHILDREN'S RESEARCH HOSPITAL
SPECIAL PROGRAMS FOR THE AGING, TITLE VII, CHAPTER 3, PROGRAMS FOR PREVENTION OF ELDER ABUSE, NEGLECT, AND EXPLOITATION	93.041		
SPECIAL PROGRAMS FOR THE AGING, TITLE VII, CHAPTER 2, LONG TERM CARE OMBUDSMAN SERVICES FOR OLDER INDIVIDUALS	93.042		
SPECIAL PROGRAMS FOR THE AGING, TITLE III, PART D, DISEASE PREVENTION AND HEALTH PROMOTION SERVICES	93.043		
SPECIAL PROGRAMS FOR THE AGING, TITLE III, PART B, GRANTS FOR SUPPORTIVE SERVICES AND SENIOR CENTERS	93.044		SOUTHERN GEORGIA REGIONAL COMMISSION
SPECIAL PROGRAMS FOR THE AGING, TITLE III, PART B, GRANTS FOR SUPPORTIVE SERVICES AND SENIOR CENTERS	93.044		
COVID-19-SPECIAL PROGRAMS FOR THE AGING, TITLE III, PART B, GRANTS			
FOR SUPPORTIVE SERVICES AND SENIOR CENTERS SPECIAL PROGRAMS FOR THE AGING, TITLE III, PART C, NUTRITION	93.044	COVID-19	
SERVICES  COVID 10 SPECIAL PROGRAMS FOR THE AGING TITLE III DART C	93.045		
COVID-19-SPECIAL PROGRAMS FOR THE AGING, TITLE III, PART C, NUTRITION SERVICES	93.045	COVID-19	
SPECIAL PROGRAMS FOR THE AGING, TITLE IV, AND TITLE II, DISCRETIONARY PROJECTS	93.048		
SPECIAL PROGRAMS FOR THE AGING, TITLE IV, AND TITLE II, DISCRETIONARY PROJECTS	93.048		
ALZHEIMER'S DISEASE DEMONSTRATION GRANTS TO STATES	93.048		
NATIONAL FAMILY CAREGIVER SUPPORT, TITLE III, PART E	93.052		CSRA AREA AGENCY ON AGING SOUTHERN GEORGIA REGIONAL
NATIONAL FAMILY CAREGIVER SUPPORT, TITLE III, PART E	93.052		COMMISSION
NATIONAL FAMILY CAREGIVER SUPPORT, TITLE III, PART E	93.052		
NUTRITION SERVICES INCENTIVE PROGRAM	93.053		
TRAINING IN GENERAL, PEDIATRIC, AND PUBLIC HEALTH DENTISTRY	93.059		EA 40 DV LIAVILVED CUTV
GLOBAL AIDS GLOBAL AIDS	93.067 93.067		EMORY UNIVERSITY EMORY UNIVERSITY
GLOBAL AIDS GLOBAL AIDS	93.067		EMORY UNIVERSITY
GLOBAL AIDS	93.067		EMORY UNIVERSITY
GLOBAL AIDS	93.067		EMORY UNIVERSITY
GLOBAL AIDS	93.067		EMORY UNIVERSITY
GLOBAL AIDS	93.067		GEORGIA SOUTHERN UNIVERSITY RESEARCH AND SERVICE FOUNDATION, INC.
			GEORGIA MEDICAL CARE
CHRONIC DISEASES: RESEARCH, CONTROL, AND PREVENTION	93.068		FOUNDATION
PUBLIC HEALTH EMERGENCY PREPAREDNESS	93.069		
ENVIRONMENTAL PUBLIC HEALTH AND EMERGENCY RESPONSE	93.070		SOUTH CAROLINA DEPARTMENT OF HEALTH AND ENVIRONMENTAL
ENVIRONMENTAL PUBLIC HEALTH AND EMERGENCY RESPONSE	93.070		CONTROL
MEDICARE ENROLLMENT ASSISTANCE PROGRAM	93.071		
BIRTH DEFECTS AND DEVELOPMENTAL DISABILITIES - PREVENTION AND SURVEILLANCE	93.073		
BIRTH DEFECTS AND DEVELOPMENTAL DISABILITIES - PREVENTION AND SURVEILLANCE	93.073		UNIVERSITY OF SOUTH CAROLINA
BIRTH DEFECTS AND DEVELOPMENTAL DISABILITIES - PREVENTION AND SURVEILLANCE	93.073		UNIVERSITY OF SOUTH CAROLINA
HOSPITAL PREPAREDNESS PROGRAM (HPP) AND PUBLIC HEALTH			
EMERGENCY PREPAREDNESS (PHEP) ALIGNED COOPERATIVE AGREEMENTS	93.074		
FAMILY SMOKING PREVENTION AND TOBACCO CONTROL ACT REGULATORY RESEARCH	93.077		
COOPERATIVE AGREEMENTS TO PROMOTE ADOLESCENT HEALTH THROUGH SCHOOL-BASED HIV/STD PREVENTION AND SCHOOL-BASED	02.070		
SURVEILLANCE	93.079		

Indented and italicized award lines indicate pass-through funding.

Identifying Number Assigned By Funder Pass-Through Entity	Total Amount Provided to Sub-Recipients	Federal Expenditures	Federal Program Total	Cluster Name	Cluster Total
1.11978051781399E+15		\$352,507	\$352,507	RESEARCH AND DEVELOPMENT	\$1,146,369,265
		\$59,050	\$59,050	N/A	\$0
	\$281,210	\$400,146	\$400,146	N/A	\$0
	\$545,173	\$545,173	\$545,173	N/A	\$0
AAA-2019-11		\$9,140	\$11,106,209	AGING CLUSTER	\$37,701,076
	\$10,324,672	\$11,094,715	\$11,106,209	AGING CLUSTER	\$37,701,076
	\$2,354	\$2,354	\$11,106,209	AGING CLUSTER	\$37,701,076
	\$20,446,780				
		\$21,668,946	\$23,009,441	AGING CLUSTER	\$37,701,076
	\$1,340,495	\$1,340,495	\$23,009,441	AGING CLUSTER	\$37,701,076
		\$257,250	\$478,595	N/A	\$0
	\$32,605	\$221,345 \$205,363	\$478,595 \$205,363	RESEARCH AND DEVELOPMENT N/A	\$1,146,369,265
OAA TITLE III E-FAMILY CAREGIVER SUPPORT		\$4,914	\$4,012,379	N/A	\$0 \$0
444 2010 07		¢57.050	64.042.270	A1 / A	ćo
AAA-2019-07	\$3,546,843	<i>\$57,058</i> \$3,950,407	\$4,012,379 \$4,012,379	<i>N/A</i> N/A	<i>\$0</i> \$0
	\$3,585,426	\$3,585,426	\$3,585,426	AGING CLUSTER	\$37,701,076
		\$95,406	\$95,406	N/A	\$0
A126270		\$84,536	\$1,175,840	RESEARCH AND DEVELOPMENT	\$1,146,369,265
A126281		\$78,675	\$1,175,840	RESEARCH AND DEVELOPMENT	\$1,146,369,265
A180258 A222012		\$582,770 \$340,291	\$1,175,840	RESEARCH AND DEVELOPMENT RESEARCH AND DEVELOPMENT	\$1,146,369,265 \$1,146,369,265
HHSN272201400004C		\$340,291 \$44,070	\$1,175,840 \$1,175,840	RESEARCH AND DEVELOPMENT	\$1,146,369,265
T848250		\$12,557	\$1,175,840	RESEARCH AND DEVELOPMENT	\$1,146,369,265
1040230		712,557	J1,173,040	RESEARCH AND DEVELOTIVE N	¥1,140,30 <i>3</i> ,203
63828383-33		\$32,941	\$1,175,840	RESEARCH AND DEVELOPMENT	\$1,146,369,265
SUBHSM5002014QIN0121		\$3,000	\$3,000	RESEARCH AND DEVELOPMENT	\$1,146,369,265
		\$15,751,883	\$15,751,883	N/A	\$0
		\$477,756	\$477,756	N/A	\$0
PH7556		\$0	\$477,756	RESEARCH AND DEVELOPMENT	\$1,146,369,265
	\$576,705	\$2,778,376	\$2,778,376	N/A	\$0
		\$76,145	\$243,128	N/A	\$0
CON010604		\$55,288	\$243,128	RESEARCH AND DEVELOPMENT	\$1,146,369,265
CON012981		\$111,695	\$243,128	RESEARCH AND DEVELOPMENT	\$1,146,369,265
		-\$3,596	-\$3,596	N/A	\$0
	\$492,139	\$2,552,278	\$2,552,278	RESEARCH AND DEVELOPMENT	\$1,146,369,265
		Ć10 4E1	640.451	NI/A	40
		\$18,451	\$18,451	N/A	\$0

		Additional	
	Federal CFDA	Award Identification	Name of Funder Pass-Through
Federal Awarding Agency/Program Title	Number	(Optional)	Entity
BLOOD DISORDER PROGRAM: PREVENTION, SURVEILLANCE, AND RESEARCH	93.080		HEMOPHILIA OF GEORGIA
BLOOD DISORDER PROGRAM: PREVENTION, SURVEILLANCE, AND RESEARCH	93.080		HEMOPHILIA OF GEORGIA
BLOOD DISORDER PROGRAM: PREVENTION, SURVEILLANCE, AND			
RESEARCH	93.080		
PREVENTION OF DISEASE, DISABILITY, AND DEATH BY INFECTIOUS DISEASES	93.084		GEORGIA SOUTHERN UNIVERSITY RESEARCH AND SERVICE FOUNDATION, INC.
PREVENTION OF DISEASE, DISABILITY, AND DEATH BY INFECTIOUS DISEASES	93.084		EMORY UNIVERSITY
PREVENTION OF DISEASE, DISABILITY, AND DEATH BY INFECTIOUS			
DISEASES	93.084		STATE UNIVERSITY OF NEW YORK
PREVENTION OF DISEASE, DISABILITY, AND DEATH BY INFECTIOUS DISEASES	93.084		UNIVERSITY OF PENNSYLVANIA
PREVENTION OF DISEASE, DISABILITY, AND DEATH BY INFECTIOUS DISEASES	93.084		UNIVERSITY OF PENNSYLVANIA
HEALTHY MARRIAGE PROMOTION AND RESPONSIBLE FATHERHOOD			
GRANTS	93.086		CENTER FOR POLICY RESEARCH
HEALTHY MARRIAGE PROMOTION AND RESPONSIBLE FATHERHOOD GRANTS	02.096		
ENHANCE SAFETY OF CHILDREN AFFECTED BY SUBSTANCE ABUSE	93.086 93.087		
AFFORDABLE CARE ACT (ACA) PERSONAL RESPONSIBILITY EDUCATION			
PROGRAM	93.092		
FOOD AND DRUG ADMINISTRATION RESEARCH	93.103		
FOOD AND DRUG ADMINISTRATION RESEARCH	93.103		UNIVERSITY OF TENNESSEE
FOOD AND DRUG ADMINISTRATION RESEARCH	93.103		
COMPREHENSIVE COMMUNITY MENTAL HEALTH SERVICES FOR CHILDREN	02.404		
WITH SERIOUS EMOTIONAL DISTURBANCES (SED) COVID-19-AREA HEALTH EDUCATION CENTERS	93.104 93.107	COVID-19	
MATERNAL AND CHILD HEALTH FEDERAL CONSOLIDATED	95.107	COVID-19	ASSOCIATION OF MATERNAL &
PROGRAMS	93.110		CHILD HEALTH PROGRAMS
MATERNAL AND CHILD HEALTH FEDERAL CONSOLIDATED PROGRAMS	93.110		EMORY UNIVERSITY
MATERNAL AND CHILD HEALTH FEDERAL CONSOLIDATED PROGRAMS	93.110		HEMOPHILIA OF GEORGIA
MATERNAL AND CHILD HEALTH FEDERAL CONSOLIDATED	93.110		HEWIOFHILIA OF GEORGIA
PROGRAMS	93.110		HEMOPHILIA OF GEORGIA
MATERNAL AND CHILD HEALTH FEDERAL CONSOLIDATED PROGRAMS	93.110		TILINOFTILIA OF GLORGIA
MATERNAL AND CHILD HEALTH FEDERAL CONSOLIDATED			
PROGRAMS	93.110		UNIVERSITY OF NORTH CAROLINA
MATERNAL AND CHILD HEALTH FEDERAL CONSOLIDATED PROGRAMS	93.110		UNIVERSITY OF NORTH CAROLINA
MATERNAL AND CHILD HEALTH FEDERAL CONSOLIDATED			
PROGRAMS	93.110		UNIVERSITY OF NORTH CAROLINA
MATERNAL AND CHILD HEALTH FEDERAL CONSOLIDATED PROGRAMS	93.110		
ENVIRONMENTAL HEALTH	93.113		EMORY UNIVERSITY
ENVIRONMENTAL HEALTH	93.113		EMORY UNIVERSITY
			FOUNDATION FOR APPLIED
ENVIRONMENTAL HEALTH	93.113		MOLECULAR EVOLUTION (FFAME)
ENVIRONMENTAL HEALTH	93.113		NORTHEASTERN UNIVERSITY
ENVIRONMENTAL HEALTH	93.113		NORTHEASTERN UNIVERSITY
ENVIRONMENTAL HEALTH ENVIRONMENTAL HEALTH	93.113		REPROTOX, LLC
ENVIRONMENTAL HEALTH ENVIRONMENTAL HEALTH	93.113 93.113		UNIVERSITY OF MINNESOTA UNIVERSITY OF NORTH CAROLINA
ENVIRONMENTAL HEALTH	93.113		WASHINGTON STATE UNIVERSITY
ENVIRONMENTAL HEALTH	93.113		WASHINGTON STATE ONIVERSITY
PROJECT GRANTS AND COOPERATIVE AGREEMENTS FOR TUBERCULOSIS	55.115		
CONTROL PROGRAMS	93.116		
ACQUIRED IMMUNODEFICIENCY SYNDROME (AIDS) ACTIVITY	93.118		
ORAL DISEASES AND DISORDERS RESEARCH	93.121		EMORY UNIVERSITY
			THE LUNDQUIST INSTITUTE FOR
ORAL DISEASES AND DISORDERS RESEARCH	93.121		BIOMEDICAL INNOVATION
ORAL DISEASES AND DISORDERS RESEARCH	93.121		UNIVERSITY OF FLORIDA

Indented and italicized award lines indicate pass-through funding.

Identifying Number Assigned By Funder Pass-Through Entity	Total Amount Provided to Sub-Recipients	Federal Expenditures	Federal Program Total	Cluster Name	Cluster Total
1NU27DD001155-01-00		¢24 720	4252 522	21/2	ćo
(HTC#341) 1NU27DD001155-01-00		\$31,729	\$260,698	N/A	\$0
1NU27DD001155-01-00 (HTC#357)		\$10,865	\$260,698	N/A	\$0
(1110#337)		\$10,803	\$200,038	NA	Ų
	\$6,459	\$218,104	\$260,698	RESEARCH AND DEVELOPMENT	\$1,146,369,265
63828383-34		\$14,986	\$515,088	N/A	\$0
CON011769		\$35,060	ĆE1E 000	RESEARCH AND DEVELOPMENT	\$1,146,369,265
CON011703		\$33,000	\$515,088	RESEARCH AND DEVELOPMENT	\$1,140,303,203
CON011936		\$50,618	\$515,088	RESEARCH AND DEVELOPMENT	\$1,146,369,265
		,, -	70-0,000		, , ,,,,,,,,,,,,,,,,,,,,,,,,,,,,,,,,,,,
5.7279629675001E+19		\$17	\$515,088	RESEARCH AND DEVELOPMENT	\$1,146,369,265
5.7279629675001E+20		\$414,407	\$515,088	RESEARCH AND DEVELOPMENT	\$1,146,369,265
CON0407FC		Ć4 F17	Ć1 F04 000	DECEARCIL AND DEVELOPMENT	¢1 14C 2C0 2CE
CON010756		\$4,517	\$1,504,090	RESEARCH AND DEVELOPMENT	\$1,146,369,265
	\$100	\$1,499,573	\$1,504,090	RESEARCH AND DEVELOPMENT	\$1,146,369,265
	\$23,049	\$85,084	\$85,084	RESEARCH AND DEVELOPMENT	\$1,146,369,265
	\$813,301	\$1,549,523	\$1,549,523	N/A	\$0
		\$29,888	\$3,985,555	N/A	\$0
9500088500	4	\$764	\$3,985,555	RESEARCH AND DEVELOPMENT	\$1,146,369,265
	\$412,072	\$3,954,903	\$3,985,555	RESEARCH AND DEVELOPMENT	\$1,146,369,265
		\$841,125	\$841,125	N/A	\$0
	\$653,131	\$761,857	\$761,857	N/A	\$0
	+ + + + + + + + + + + + + + + + + + + +	7/	ψ. 01)03.		,,,
CON012592		\$14,034	\$1,041,286	N/A	\$0
CON006648		\$1,378	\$1,041,286	N/A	\$0
H30MC24046		\$6,138	\$1,041,286	N/A	\$0
1130101024040		70,138	\$1,041,200	NA	Ų
MCHB H30MC24046-01-00		\$9,090	\$1,041,286	N/A	\$0
	\$155,873	\$769,150	\$1,041,286	N/A	\$0
CON011278		\$9	\$1,041,286	RESEARCH AND DEVELOPMENT	\$1,146,369,265
CON011812		ĆE4 055	ć4 044 20C	DECEARCH AND DEVELOPMENT	¢1 14C 2C0 2CE
CON011812		\$51,855	\$1,041,286	RESEARCH AND DEVELOPMENT	\$1,146,369,265
CON012399		\$107,305	\$1,041,286	RESEARCH AND DEVELOPMENT	\$1,146,369,265
		\$82,327	\$1,041,286	RESEARCH AND DEVELOPMENT	\$1,146,369,265
A191435		\$255,325	\$1,755,556	RESEARCH AND DEVELOPMENT	\$1,146,369,265
T779501		\$96,568	\$1,755,556	RESEARCH AND DEVELOPMENT	\$1,146,369,265
CON010760		\$53,654	\$1,755,556	RESEARCH AND DEVELOPMENT	\$1,146,369,265
500612-78050 500635-78050		-\$238	\$1,755,556	RESEARCH AND DEVELOPMENT	\$1,146,369,265
PA-15-269		\$442,711 \$78,870	\$1,755,556 \$1,755,556	RESEARCH AND DEVELOPMENT RESEARCH AND DEVELOPMENT	\$1,146,369,265 \$1,146,369,265
H007947801		\$23,199	\$1,755,556	RESEARCH AND DEVELOPMENT	\$1,146,369,265
5106555		\$18,283	\$1,755,556	RESEARCH AND DEVELOPMENT	\$1,146,369,265
CON010993		\$94,281	\$1,755,556	RESEARCH AND DEVELOPMENT	\$1,146,369,265
	\$87,725	\$692,903	\$1,755,556	RESEARCH AND DEVELOPMENT	\$1,146,369,265
		\$2,411,311	\$2,411,311	N/A	\$0
T825580		\$124,735 \$77.842	\$124,735	N/A RESEARCH AND DEVELOPMENT	\$0 \$1,146,369,265
1023380		\$77,842	\$2,073,218	NESEANCH AIND DEVELOPIVIEIN	\$1,140,309,205
30842-UG		\$185	\$2,073,218	RESEARCH AND DEVELOPMENT	\$1,146,369,265
SUB00001966		\$13,940	\$2,073,218	RESEARCH AND DEVELOPMENT	\$1,146,369,265

	Federal CFDA	Additional Award Identification	Name of Funder Pass-Through
3 3 7. 3	Number	(Optional)	Entity
PRAL DISEASES AND DISORDERS RESEARCH	93.121		
IURSE ANESTHETIST TRAINEESHIP	93.124		
MERGENCY MEDICAL SERVICES FOR CHILDREN	93.127		
CENTERS FOR RESEARCH AND DEMONSTRATION FOR HEALTH			
PROMOTION AND DISEASE PREVENTION	93.135		EMORY UNIVERSITY
ENTERS FOR RESEARCH AND DEMONSTRATION FOR HEALTH PROMOTION			
ND DISEASE PREVENTION	93.135		
ENTERS FOR RESEARCH AND DEMONSTRATION FOR HEALTH PROMOTION			
ND DISEASE PREVENTION	93.135		
NJURY PREVENTION AND CONTROL RESEARCH AND STATE AND			
OMMUNITY BASED PROGRAMS	93.136		
			GEORGIA SOUTHERN UNIVERSITY
INJURY PREVENTION AND CONTROL RESEARCH AND STATE AND			RESEARCH AND SERVICE
COMMUNITY BASED PROGRAMS	93.136		FOUNDATION, INC.
INJURY PREVENTION AND CONTROL RESEARCH AND STATE AND			
COMMUNITY BASED PROGRAMS	93.136		UNIVERSITY OF IOWA
NIEHS SUPERFUND HAZARDOUS SUBSTANCES_BASIC RESEARCH			
AND EDUCATION	93.143		NORTHEASTERN UNIVERSITY
NIEHS SUPERFUND HAZARDOUS SUBSTANCES_BASIC RESEARCH			
AND EDUCATION	93.143		NORTHEASTERN UNIVERSITY
ROJECTS FOR ASSISTANCE IN TRANSITION FROM HOMELESSNESS (PATH)	93.150		
CENTERS OF EXCELLENCE	93.157		MEHARRY MEDICAL COLLEGE
EALTH PROGRAM FOR TOXIC SUBSTANCES AND DISEASE REGISTRY	93.161		
HEALTH PROGRAM FOR TOXIC SUBSTANCES AND DISEASE REGISTRY	93.161		BIRKELAND CURRENT
TELEVIT HOUSE WITH ON TO AND GODDING WIDE DIDENCE THE BIRE HE	30.202		5711122 1113 0071112777
HEALTH PROGRAM FOR TOXIC SUBSTANCES AND DISEASE REGISTRY	93.161		NORTH CAROLINA STATE UNIVERSIT
TENETH TROOMS WIT ON TOXIC SODSTANCES AND DISEASE REGISTRA	33.101		UNIVERSITY OF CALIFORNIA, LOS
HEALTH PROGRAM FOR TOXIC SUBSTANCES AND DISEASE REGISTRY	93.161		ANGELES
TIEAETH FROGRAWT ON TOXIC SOUSTANCES AND DISEASE REGISTRY	95.101		ANGLLES
HEALTH PROGRAM FOR TOXIC SUBSTANCES AND DISEASE REGISTRY	93.161		UNIVERSITY OF OKLAHOMA
HEALTH PROGRAM FOR TOXIC SUBSTANCES AND DISEASE REGISTRY	93.101		UNIVERSITY OF ORLAHOWA
HEALTH PROGRAM FOR TOXIC SUBSTANCES AND DISEASE REGISTRY	93.161		UNIVERSITY OF TEXAS AT DALLAS
EALTH PROGRAM FOR TOXIC SUBSTANCES AND DISEASE REGISTRY	93.161		UNIVERSITY OF TEXAS AT DALLAS
RANTS TO STATES FOR LOAN REPAYMENT  HUMAN GENOME RESEARCH	93.165		DDOAD INSTITUTE INC
	93.172		BROAD INSTITUTE, INC.
HUMAN GENOME RESEARCH	93.172		VANDERBILT UNIVERSITY
IUMAN GENOME RESEARCH	93.172		
ESEARCH RELATED TO DEAFNESS AND COMMUNICATION DISORDERS	93.173		
IURSING WORKFORCE DIVERSITY	93.178		
			GEORGIA SOUTHERN UNIVERSITY
			RESEARCH AND SERVICE
DISABILITIES PREVENTION	93.184		FOUNDATION, INC.
ISABILITIES PREVENTION	93.184		
RADUATE PSYCHOLOGY EDUCATION	93.191		
RADUATE PSYCHOLOGY EDUCATION	93.191		
HILDHOOD LEAD POISONING PREVENTION PROJECTS, STATE AND LOCAL			
HILDHOOD LEAD POISONING PREVENTION AND SURVEILLANCE OF BLOOD			
EAD LEVELS IN CHILDREN	93.197		
TELEHEALTH PROGRAMS	93.211		JBS INTERNATIONAL
ELEHEALTH PROGRAMS	93.211		
RESEARCH AND TRAINING IN COMPLEMENTARY AND INTEGRATIVE			
HEALTH	93.213		EMORY UNIVERSITY
RESEARCH AND TRAINING IN COMPLEMENTARY AND INTEGRATIVE			
	93.213		HGG RESEARCH, LLC
HEALTH			
			VIRGINIA COMMONWEALTH
RESEARCH AND TRAINING IN COMPLEMENTARY AND INTEGRATIVE	93.213		VIRGINIA COMMONWEALTH UNIVERSITY
	93.213		VIRGINIA COMMONWEALTH  UNIVERSITY  VIRGINIA POLYTECHNIC INSTITUTI

Indented and italicized award lines indicate pass-through funding.

RESEARCH AND TRAINING IN COMPLEMENTARY AND INTEGRATIVE HEALTH 93.213

Identifying Number Assigned By Funder Pass-Through	Total Amount Provided to	Federal	Federal Program	Cluster	Cluster
Entity	Sub-Recipients	Expenditures	Total	Name	Total
	\$416,432	\$1,981,251	\$2,073,218	RESEARCH AND DEVELOPMENT	\$1,146,369,265
		\$25,799	\$25,799	N/A	\$0
		\$89,966	\$89,966	N/A	\$0
30906_SFY20		-\$99,092	\$223,410	N/A	\$0
		\$100	\$223,410	N/A	\$0
		4000 400		25555	44 446 060 065
		\$322,402	\$223,410	RESEARCH AND DEVELOPMENT	\$1,146,369,265
		\$2,978,618	\$3,017,656	N/A	\$0
		\$2,576,016	\$3,017,030	N/A	ÇÜ
63828383-35		\$22,195	\$3,017,656	RESEARCH AND DEVELOPMENT	\$1,146,369,265
S01096-01		\$16,843	\$3,017,656	RESEARCH AND DEVELOPMENT	\$1,146,369,265
50058578050		\$264,439	\$298,240	RESEARCH AND DEVELOPMENT	\$1,146,369,265
50064078050		\$33,801	\$298,240	RESEARCH AND DEVELOPMENT	\$1,146,369,265
	64 424 205	ć4 424 20E	64 424 205	21/2	¢o.
NTEE	\$1,424,295	\$1,424,295 <i>\$4,992</i>	\$1,424,295 <i>\$4,992</i>	N/A N/A	\$0 <i>\$0</i>
INIEE		-\$931	\$236,433	N/A	\$0
		-5331	7230,433	N/A	ÇÜ
140710		\$69,000	\$236,433	RESEARCH AND DEVELOPMENT	\$1,146,369,265
2.0.20		700,000	7-00,100		+-/- : 0/000/=00
2019-2552-01		\$31,011	\$236,433	RESEARCH AND DEVELOPMENT	\$1,146,369,265
0125 GWD486		\$18,809	\$236,433	RESEARCH AND DEVELOPMENT	\$1,146,369,265
C3097906		\$8,950	\$236,433	RESEARCH AND DEVELOPMENT	\$1,146,369,265
400470		405.054	4	255550000000000000000000000000000000000	44 446 060 065
139170		\$85,354	\$236,433	RESEARCH AND DEVELOPMENT	\$1,146,369,265
		\$24,240 -\$4,435	\$236,433	RESEARCH AND DEVELOPMENT N/A	\$1,146,369,265 \$0
RBP* 6500215732		\$170,967	-\$4,435 <i>\$705,405</i>	RESEARCH AND DEVELOPMENT	\$1,146,369,265
CON013076	\$16,993	\$17,711	\$705,405	RESEARCH AND DEVELOPMENT	\$1,146,369,265
60/10130/0	\$516,727	\$516,727	\$705,405	RESEARCH AND DEVELOPMENT	\$1,146,369,265
	\$440,295	\$2,155,766	\$2,155,766	RESEARCH AND DEVELOPMENT	\$1,146,369,265
	, .,	\$438,939	\$438,939	N/A	\$0
63828383-36		\$5,580	\$302,595	RESEARCH AND DEVELOPMENT	\$1,146,369,265
	\$42,868	\$297,015	\$302,595	RESEARCH AND DEVELOPMENT	\$1,146,369,265
		\$96,885	\$440,963	N/A	\$0
		\$344,078	\$440,963	RESEARCH AND DEVELOPMENT	\$1,146,369,265
		¢E40.020	¢E40.020	N/A	ćo
CON012156		\$548,938 <i>\$63,159</i>	\$548,938 <i>\$145,215</i>	N/A	\$0 \$0
CONVILIDO	\$10,000	\$82,056	\$145,215	N/A	\$0
	ψ <b>1</b> 0,000	ψ0 <u>2</u> ,030	ŲI .3,213	14/11	ΨO
CON011343		\$29,968	\$648,113	RESEARCH AND DEVELOPMENT	\$1,146,369,265
AWD00007003		\$3,610	\$648,113	RESEARCH AND DEVELOPMENT	\$1,146,369,265
PT112083-SC107082		\$75,750	\$648,113	RESEARCH AND DEVELOPMENT	\$1,146,369,265
					,
43182019105		\$25,606	\$648,113	RESEARCH AND DEVELOPMENT	\$1,146,369,265
	6450.055	č[42.470	AC40.412	DECEADOU AND DEVELOPMENT	¢1 140 200 205
	\$156,655	\$513,179	\$648,113	RESEARCH AND DEVELOPMENT	\$1,146,369,265

	Federal CFDA	Additional Award Identification	Name of Funder Pass-Through
Federal Awarding Agency/Program Title	Number	(Optional)	Entity
HEALTH CENTER PROGRAM (COMMUNITY HEALTH CENTERS, MIGRANT			
HEALTH CENTERS, HEALTH CARE FOR THE HOMELESS, AND PUBLIC HOUSING PRIMARY CARE)	93.224		
RESEARCH ON HEALTHCARE COSTS, QUALITY AND OUTCOMES	93.224		
RESEARCH ON HEALTHCARE COSTS, QUALITY AND OUTCOMES	33.220		
RESEARCH ON HEALTHCARE COSTS, QUALITY AND OUTCOMES	93.226		DUKE UNIVERSITY
			WILLIAM BEAUMONT HOSPITAL
RESEARCH ON HEALTHCARE COSTS, QUALITY AND OUTCOMES	93.226		RESEARCH INSTITUTE
RESEARCH ON HEALTHCARE COSTS, QUALITY AND OUTCOMES	93.226		
LOAN REPAYMENT PROGRAM FOR GENERAL RESEARCH	93.232		KAISER PERMANENTE
TRAUMATIC BRAIN INJURY STATE DEMONSTRATION GRANT PROGRAM	93.234		
TITLE V STATE SEXUAL RISK AVOIDANCE EDUCATION (TITLE V STATE SRAE)	02.225		
PROGRAM  GRANTS TO STATES TO SUPPORT ORAL HEALTH WORKFORCE ACTIVITIES	93.235 93.236		
STATE CAPACITY BUILDING	93.240		
STATE CALACITY BOILDING  STATE RURAL HOSPITAL FLEXIBILITY PROGRAM	93.241		
			GEORGIA SOUTHERN UNIVERSITY
			RESEARCH AND SERVICE
STATE RURAL HOSPITAL FLEXIBILITY PROGRAM	93.241		FOUNDATION, INC.
MENTAL HEALTH RESEARCH GRANTS	93.242		BOSTON COLLEGE
MENTAL HEALTH RESEARCH GRANTS	93.242		BOSTON COLLEGE
			CINCINNATI CHILDREN'S HOSPITAL
MENTAL HEALTH RESEARCH GRANTS	93.242		MEDICAL CENTER
MENTAL HEALTH RESEARCH GRANTS  MENTAL HEALTH RESEARCH GRANTS	93.242 93.242		EMORY UNIVERSITY
WENTAL REALTH RESEARCH GRAINTS	93.242		HARTFORD HOSPITAL  HARVARD PILGRIM HEALTH CARE,
MENTAL HEALTH RESEARCH GRANTS	93.242		INC.
			ICAHN SCHOOL OF MEDICINE AT
MENTAL HEALTH RESEARCH GRANTS	93.242		MOUNT SINAI
MENTAL HEALTH RESEARCH GRANTS	93.242		JOHNS HOPKINS UNIVERSITY
MENTAL HEALTH RESEARCH GRANTS	93.242		KAISER PERMANENTE
MENTAL HEALTH RESEARCH GRANTS	93.242		KAISER PERMANENTE
MENTAL HEALTH RESEARCH GRANTS	93.242		MIND RESEARCH NETWORK
MENTAL HEALTH RESEARCH GRANTS	93.242		NEW YORK UNIVERSITY
MENTAL HEALTH RESEARCH GRANTS	93.242		RAND CORPORATION THE JOHNS HOPKINS UNIVERSITY
MENTAL HEALTH RESEARCH GRANTS	93.242		APPLIED PHYSICS LABORATORY, LLC
MENTAL HEALTH RESEARCH GRANTS  MENTAL HEALTH RESEARCH GRANTS	93.242		TULANE UNIVERSITY
MENTAL HEALTH RESEARCH GRANTS	93.242		UNIVERSITY OF NEBRASKA
MENTAL HEALTH RESEARCH GRANTS	93.242		UNIVERSITY OF NEW MEXICO
			UNIVERSITY OF SOUTHERN
MENTAL HEALTH RESEARCH GRANTS	93.242		CALIFORNIA
			UNIVERSITY OF SOUTHERN
MENTAL HEALTH RESEARCH GRANTS	93.242		CALIFORNIA
MENTAL HEALTH RESEARCH GRANTS	93.242		UNIVERSITY OF WASHINGTON
MENTAL HEALTH RESEARCH GRANTS  SUBSTANCE ABUSE AND MENTAL HEALTH SERVICES PROJECTS OF	93.242		
REGIONAL AND NATIONAL SIGNIFICANCE	93.243		JOHNS HOPKINS UNIVERSITY
SUBSTANCE ABUSE AND MENTAL HEALTH SERVICES PROJECTS OF	33.243		JOHNS HOLKING CIVIVERSHT
REGIONAL AND NATIONAL SIGNIFICANCE	93.243		
			KENNESAW STATE UNIVERSITY
SUBSTANCE ABUSE AND MENTAL HEALTH SERVICES PROJECTS OF			RESEARCH AND SERVICE
REGIONAL AND NATIONAL SIGNIFICANCE	93.243		FOUNDATION
SUBSTANCE ABUSE AND MENTAL HEALTH SERVICES PROJECTS OF			
REGIONAL AND NATIONAL SIGNIFICANCE	93.243		
ADVANCED NURSING EDUCATION WORKFORCE GRANT PROGRAM	93.247		CEORCIA COLITUEDA LIAM (ERCITA
			GEORGIA SOUTHERN UNIVERSITY
ADVANCED NURSING EDUCATION WORKFORCE GRANT PROGRAM	93.247		RESEARCH AND SERVICE FOUNDATION, INC.
EARLY HEARING DETECTION AND INTERVENTION	93.247		TOUNDATION, INC.
OCCUPATIONAL SAFETY AND HEALTH PROGRAM	93.262		
			GEORGIA SOUTHERN UNIVERSITY
			RESEARCH AND SERVICE
OCCUPATIONAL SAFETY AND HEALTH PROGRAM	93.262		FOUNDATION, INC.
			, -

Indented and italicized award lines indicate pass-through funding.

Identifying Number Assigned By Funder Pass-Through Entity	Total Amount Provided to Sub-Recipients	Federal Expenditures	Federal Program Total	Cluster Name	Cluster Total
·					
				HEALTH CENTER PROGRAM	
	\$98,507	\$6,943,804	\$6,943,804	CLUSTER	\$6,943,804
		\$838,603	\$1,300,956	N/A	\$0
PO 4550280744 (MEETING		¢250	44 000 056	DECEARCH AND DEVELOPMENT	64 446 260 265
FEE)		\$260	\$1,300,956	RESEARCH AND DEVELOPMENT	\$1,146,369,265
SUB NO WBH17001 AUGUSTA		\$12,012	Ć1 200 0EC	RESEARCH AND DEVELOPMENT	\$1,146,369,265
WBH17001_AUGUSTA	\$250,515	\$450,081	\$1,300,956 \$1,300,956	RESEARCH AND DEVELOPMENT	\$1,146,369,265
CON011820	\$230,313	\$16,270	\$1,300,936	RESEARCH AND DEVELOPMENT	\$1,146,369,265
CON011020		\$137,593	\$137,593	N/A	\$1,140,303,203
		Ψ207,000	7137,333	14/71	ΨŪ
	\$1,174,807	\$2,388,392	\$2,388,392	N/A	\$0
	\$153,965	\$504,611	\$504,611	N/A	\$0
	,,	\$152,016	\$152,016	N/A	\$0
		\$587,699	\$621,317	N/A	\$0
			, ,	·	
63828383-37		\$33,618	\$621,317	RESEARCH AND DEVELOPMENT	\$1,146,369,265
5105625-2		\$5,847	\$7,360,149	RESEARCH AND DEVELOPMENT	\$1,146,369,265
51093013		\$18,949	\$7,360,149	RESEARCH AND DEVELOPMENT	\$1,146,369,265
306236		\$49,097	\$7,360,149	RESEARCH AND DEVELOPMENT	\$1,146,369,265
#A027182		\$20,757	\$7,360,149	RESEARCH AND DEVELOPMENT	\$1,146,369,265
CON012172		\$68,353	\$7,360,149	RESEARCH AND DEVELOPMENT	\$1,146,369,265
AH000711		\$27,510	\$7,360,149	RESEARCH AND DEVELOPMENT	\$1,146,369,265
SUBAWARD # 0255-3351-					
4609		\$34,966	\$7,360,149	RESEARCH AND DEVELOPMENT	\$1,146,369,265
CON012125		\$49,393	\$7,360,149	RESEARCH AND DEVELOPMENT	\$1,146,369,265
CON010730		\$800	\$7,360,149	RESEARCH AND DEVELOPMENT	\$1,146,369,265
CON011821		\$8,059	\$7,360,149	RESEARCH AND DEVELOPMENT	\$1,146,369,265
CON011506 F875209S		-\$19,818 \$49,640	\$7,360,149 \$7,360,149	RESEARCH AND DEVELOPMENT RESEARCH AND DEVELOPMENT	\$1,146,369,265 \$1,146,369,265
9920180024		\$49,640 \$0		RESEARCH AND DEVELOPMENT	\$1,146,369,265
9920100024		ŞU	\$7,360,149	RESEARCH AND DEVELOPINENT	\$1,140,303,203
#145278		\$40,859	\$7,360,149	RESEARCH AND DEVELOPMENT	\$1,146,369,265
#143276 CON012252		\$113,070	\$7,360,149	RESEARCH AND DEVELOPMENT	\$1,146,369,265
CON011721		\$89,170	\$7,360,149	RESEARCH AND DEVELOPMENT	\$1,146,369,265
CON012401		\$49,545	\$7,360,149	RESEARCH AND DEVELOPMENT	\$1,146,369,265
		7 12/2 12	φ,,500,213		7-/- : -//-
CON012130		\$19,250	\$7,360,149	RESEARCH AND DEVELOPMENT	\$1,146,369,265
CON013292		\$7,045	\$7,360,149	RESEARCH AND DEVELOPMENT	\$1,146,369,265
SUB AWARD # UWSC8592		\$7,191	\$7,360,149	RESEARCH AND DEVELOPMENT	\$1,146,369,265
	\$1,385,093	\$6,720,466	\$7,360,149	RESEARCH AND DEVELOPMENT	\$1,146,369,265
SUBAWARD NO.					
2004173466		\$12,132	\$5,855,767	N/A	\$0
	\$1,321,847	\$5,661,151	\$5,855,767	N/A	\$0
					<b>.</b>
1H79T1026010-01		\$336	\$5,855,767	RESEARCH AND DEVELOPMENT	\$1,146,369,265
		6402.440	AF 055 355	DECEMBELL AND DEVELOPMENT	Ć1 14C 2C2 2C5
		\$182,148	\$5,855,767	RESEARCH AND DEVELOPMENT	\$1,146,369,265
		\$1,057,433	\$1,455,376	N/A	\$0
63828383-38	\$30,000	\$397,943	¢1 455 276	RESEARCH AND DEVELOPMENT	\$1,146,369,265
03020303-30	230,000	\$180,872	<i>\$1,455,376</i> \$180,872	N/A	\$1,146,369,263
		\$199,951	\$215,813	N/A	\$0
		7133,331	\$213,013	N/A	- 50
63828383-39		\$15,283	\$215,813	RESEARCH AND DEVELOPMENT	\$1,146,369,265
		φ <b>1</b> 0,200	7213,013		, _,

	Federal CFDA	Additional Award Identification	Name of Funder Pass-Through
Federal Awarding Agency/Program Title	Number	(Optional)	Entity
OCCUPATIONAL SAFETY AND HEALTH PROGRAM	93.262		UNIVERSITY OF SOUTH FLORIDA
NURSE FACULTY LOAN PROGRAM (NFLP)	93.264		
IMMUNIZATION COOPERATIVE AGREEMENTS	93.268		
IMMUNIZATION COOPERATIVE AGREEMENTS	93.268		
VIRAL HEPATITIS PREVENTION AND CONTROL	93.270		
ALCOHOL RESEARCH PROGRAMS	93.273		ARIZONA STATE UNIVERSITY
ALCOHOL RESEARCH PROGRAMS	93.273		BEHAVIORAL SCIENCE TECHNOLOGIES, LLC
ALCOHOL RESEARCH PROGRAMS	93.273		EMORY UNIVERSITY
ALCOHOL RESEARCH PROGRAMS  ALCOHOL RESEARCH PROGRAMS	93.273		INLIGHTA BIOSCIENCES. LLC
ALCOHOL RESEARCH PROGRAMS	93.273		UNIVERSITY OF WASHINGTON
ALCOHOL RESEARCH PROGRAMS  ALCOHOL RESEARCH PROGRAMS	93.273		UNIVERSITY OF WASHINGTON
ALCOHOL RESEARCH PROGRAMIS	33.273		WEST VIRGINIA UNIVERSITY
ALCOHOL RESEARCH PROGRAMS	93.273		RESEARCH CORPORATION
ALCOHOL RESEARCH PROGRAMS	93.273		YALE UNIVERSITY
ALCOHOL RESEARCH PROGRAMS	93.273		
DRUG ABUSE AND ADDICTION RESEARCH PROGRAMS	93.279		BUTLER HOSPITAL
DRUG ABUSE AND ADDICTION RESEARCH PROGRAMS	93.279		BUTLER HOSPITAL
DRUG ABUSE AND ADDICTION RESEARCH PROGRAMS	93.279		DUKE UNIVERSITY
			NATIONAL BUREAU OF ECONOMIC
DRUG ABUSE AND ADDICTION RESEARCH PROGRAMS	93.279		RESEARCH
			PALO ALTO VETERANS INSTITUTE
DRUG ABUSE AND ADDICTION RESEARCH PROGRAMS	93.279		FOR RESEARCH
DRUG ABUSE AND ADDICTION RESEARCH PROGRAMS	93.279		UNIVERSITY OF CALIFORNIA
DRUG ABUSE AND ADDICTION RESEARCH PROGRAMS	93.279		UNIVERSITY OF CONNECTICUT
DRUG ABUSE AND ADDICTION RESEARCH PROGRAMS	93.279		
CENTERS FOR DISEASE CONTROL AND PREVENTION INVESTIGATIONS AND			
TECHNICAL ASSISTANCE	93.283		
CENTERS FOR DISEASE CONTROL AND PREVENTION			
INVESTIGATIONS AND TECHNICAL ASSISTANCE	93.283		TASKFORCE FOR GLOBAL HEALTH
DISCOVERY AND APPLIED RESEARCH FOR TECHNOLOGICAL			
INNOVATIONS TO IMPROVE HUMAN HEALTH	93.286		CASE WESTERN RESERVE UNIVERSITY
DISCOVERY AND APPLIED RESEARCH FOR TECHNOLOGICAL			
INNOVATIONS TO IMPROVE HUMAN HEALTH	93.286		CORNELL UNIVERSITY
DISCOVERY AND APPLIED RESEARCH FOR TECHNOLOGICAL			
INNOVATIONS TO IMPROVE HUMAN HEALTH	93.286		EMORY UNIVERSITY
DISCOVERY AND APPLIED RESEARCH FOR TECHNOLOGICAL			
INNOVATIONS TO IMPROVE HUMAN HEALTH	93.286		EMORY UNIVERSITY
DISCOVERY AND APPLIED RESEARCH FOR TECHNOLOGICAL			
INNOVATIONS TO IMPROVE HUMAN HEALTH	93.286		EMORY UNIVERSITY
DISCOVERY AND APPLIED RESEARCH FOR TECHNOLOGICAL			
INNOVATIONS TO IMPROVE HUMAN HEALTH	93.286		EMORY UNIVERSITY
DISCOVERY AND APPLIED RESEARCH FOR TECHNOLOGICAL			
INNOVATIONS TO IMPROVE HUMAN HEALTH	93.286		EMORY UNIVERSITY
DISCOVERY AND APPLIED RESEARCH FOR TECHNOLOGICAL			
INNOVATIONS TO IMPROVE HUMAN HEALTH	93.286		EMORY UNIVERSITY
DISCOVERY AND APPLIED RESEARCH FOR TECHNOLOGICAL			
INNOVATIONS TO IMPROVE HUMAN HEALTH	93.286		EMORY UNIVERSITY
DISCOVERY AND APPLIED RESEARCH FOR TECHNOLOGICAL			
INNOVATIONS TO IMPROVE HUMAN HEALTH	93.286		INLIGHTA BIOSCIENCES, LLC
			KENNESAW STATE UNIVERSITY
DISCOVERY AND APPLIED RESEARCH FOR TECHNOLOGICAL			RESEARCH AND SERVICE
INNOVATIONS TO IMPROVE HUMAN HEALTH	93.286		FOUNDATION
DISCOVERY AND APPLIED RESEARCH FOR TECHNOLOGICAL			
INNOVATIONS TO IMPROVE HUMAN HEALTH	93.286		MICHIGAN STATE UNIVERSITY
DISCOVERY AND APPLIED RESEARCH FOR TECHNOLOGICAL			
INNOVATIONS TO IMPROVE HUMAN HEALTH	93.286		MICHIGAN STATE UNIVERSITY
DISCOVERY AND APPLIED RESEARCH FOR TECHNOLOGICAL			UNIVERSITY OF CALIFORNIA, SAN
INNOVATIONS TO IMPROVE HUMAN HEALTH	93.286		FRANCISCO
DISCOVERY AND APPLIED RESEARCH FOR TECHNOLOGICAL			
INNOVATIONS TO IMPROVE HUMAN HEALTH	93.286		UNIVERSITY OF MEMPHIS
DISCOVERY AND APPLIED RESEARCH FOR TECHNOLOGICAL			
INNOVATIONS TO IMPROVE HUMAN HEALTH	93.286		UNIVERSITY OF TEXAS AT AUSTIN

Indented and italicized award lines indicate pass-through funding.

Identifying Number Assigned By Funder Pass-Through	Total Amount Provided to	Federal	Federal Program	Cluster	Cluster
Entity	Sub-Recipients	Expenditures	Total	Name	Total
6402-1095-03-C		\$579	\$215,813	RESEARCH AND DEVELOPMENT	\$1,146,369,265
		\$2,246,876		STUDENT FINANCIAL ASSISTANCE	\$2,208,447,042
		\$153,524,116	\$153,684,279	N/A	\$0
		\$160,163	\$153,684,279	RESEARCH AND DEVELOPMENT	\$1,146,369,265
		\$358,176	\$358,176	N/A	\$0
CON013249		\$1,215	\$2,774,989	RESEARCH AND DEVELOPMENT	\$1,146,369,265
0011007000		4440.554	4		44.446.060.065
CON007683		\$112,551	\$2,774,989	RESEARCH AND DEVELOPMENT	\$1,146,369,265
A175538		\$43,627	\$2,774,989	RESEARCH AND DEVELOPMENT	\$1,146,369,265
CON010404		\$411,173	\$2,774,989	RESEARCH AND DEVELOPMENT	\$1,146,369,265
CON012886		\$12,244	\$2,774,989	RESEARCH AND DEVELOPMENT	\$1,146,369,265
CON013167		\$12,166	\$2,774,989	RESEARCH AND DEVELOPMENT	\$1,146,369,265
10 500 UCD5		Ć20 741	62.774.000	DECEARCH AND DEVELOPMENT	¢1 14C 2CO 2CE
18-588-UGRF		\$29,741	\$2,774,989	RESEARCH AND DEVELOPMENT	\$1,146,369,265
GR104576	4000.004	\$192,185	\$2,774,989	RESEARCH AND DEVELOPMENT	\$1,146,369,265
	\$300,324	\$1,960,087	\$2,774,989	RESEARCH AND DEVELOPMENT	\$1,146,369,265
5001471ABRANTES		\$96,805	\$3,018,106	RESEARCH AND DEVELOPMENT	\$1,146,369,265
92408302		\$28,621	\$3,018,106	RESEARCH AND DEVELOPMENT	\$1,146,369,265
CON012071		\$40,037	\$3,018,106	RESEARCH AND DEVELOPMENT	\$1,146,369,265
CON010369		<i>\$34,845</i>	\$3,018,106	RESEARCH AND DEVELOPMENT	\$1,146,369,265
CON010076		\$96,125	\$3,018,106	RESEARCH AND DEVELOPMENT	\$1,146,369,265
11388SC		\$12,241	\$3,018,106	RESEARCH AND DEVELOPMENT	\$1,146,369,265
69979		\$2,554	\$3,018,106	RESEARCH AND DEVELOPMENT	\$1,146,369,265
	\$367,832	\$2,706,878	\$3,018,106	RESEARCH AND DEVELOPMENT	\$1,146,369,265
		\$145,480	\$175,589	N/A	\$0
3430		\$30,109	\$175,589	RESEARCH AND DEVELOPMENT	\$1,146,369,265
CON011968		\$85,855	\$5,129,946	RESEARCH AND DEVELOPMENT	\$1,146,369,265
16111826-GEORGIA		\$57	\$5,129,946	RESEARCH AND DEVELOPMENT	\$1,146,369,265
A066738 (CORE 4)		\$125,229	\$5,129,946	RESEARCH AND DEVELOPMENT	\$1,146,369,265
A073523		\$82,814	\$5,129,946	RESEARCH AND DEVELOPMENT	\$1,146,369,265
A084034		\$27,319	\$5,129,946	RESEARCH AND DEVELOPMENT	\$1,146,369,265
A180281		\$96,891	\$5,129,946	RESEARCH AND DEVELOPMENT	\$1,146,369,265
A180281		730,831	33,123,340	RESEARCH AND DEVELOP WENT	\$1,140,303,203
A180498		\$42,334	\$5,129,946	RESEARCH AND DEVELOPMENT	\$1,146,369,265
A249850		\$63,896	\$5,129,946	RESEARCH AND DEVELOPMENT	\$1,146,369,265
A325090		\$6,606	\$5,129,946	RESEARCH AND DEVELOPMENT	\$1,146,369,265
CON008047		-\$2,505	\$5,129,946	RESEARCH AND DEVELOPMENT	\$1,146,369,265
9R15EB028609-02		\$86,319	\$5,129,946	RESEARCH AND DEVELOPMENT	\$1,146,369,265
1202002000			<del></del>	DEVELOR MENT	- <del> </del>
RC104170GT		\$0	\$5,129,946	RESEARCH AND DEVELOPMENT	\$1,146,369,265
RC109911-GT		\$62,641	\$5,129,946	RESEARCH AND DEVELOPMENT	\$1,146,369,265
10547SC		\$98,922	\$5,129,946	RESEARCH AND DEVELOPMENT	\$1,146,369,265
5-40708		\$22,634	\$5,129,946	RESEARCH AND DEVELOPMENT	\$1,146,369,265
UTA17-000428		\$101,403	\$5,129,946	RESEARCH AND DEVELOPMENT	\$1,146,369,265

		Additional	
	Federal	Additional	Name of Funder
	CFDA	Identification	Pass-Through
Federal Awarding Agency/Program Title	Number	(Optional)	Entity
DISCOVERY AND APPLIED RESEARCH FOR TECHNOLOGICAL INNOVATIONS			
TO IMPROVE HUMAN HEALTH	93.286		
STATE PARTNERSHIP GRANT PROGRAM TO IMPROVE MINORITY HEALTH	93.296		
TEENAGE PREGNANCY PREVENTION PROGRAM	93.297		
SMALL RURAL HOSPITAL IMPROVEMENT GRANT PROGRAM	93.301		
PPHF 2018: OFFICE OF SMOKING AND HEALTH-NATIONAL STATE-BASED TOBACCO CONTROL PROGRAMS-FINANCED IN PART BY 2018 PREVENTION			
AND PUBLIC HEALTH FUNDS (PPHF)	93.305		
AND FOBLIC HEALTH FONDS (FFHF)	33.303		KENNESAW STATE UNIVERSITY
			RESEARCH AND SERVICE
MINORITY HEALTH AND HEALTH DISPARITIES RESEARCH	93.307		FOUNDATION
			PUERTO RICO SCIENCE, TECHNOLOGY
MINORITY HEALTH AND HEALTH DISPARITIES RESEARCH	93.307		& RESEARCH TRUST
MINORITY HEALTH AND HEALTH DISPARITIES RESEARCH	93.307		UNIVERSITY OF UTAH
MINORITY HEALTH AND HEALTH DISPARITIES RESEARCH	93.307		
TRANS-NIH RESEARCH SUPPORT	93.310		ALABAMA STATE UNIVERSITY
TRANS-NIH RESEARCH SUPPORT	93.310		CASE WESTERN RESERVE UNIVERSITY
TRANS-NIH RESEARCH SUPPORT	93.310		EMORY UNIVERSITY
TRANS-NIH RESEARCH SUPPORT	93.310		NEW YORK UNIVERSITY NORTHEASTERN UNIVERSITY
TRANS-NIH RESEARCH SUPPORT TRANS-NIH RESEARCH SUPPORT	93.310 93.310		NORTHEASTERN UNIVERSITY  NORTHEASTERN UNIVERSITY
TRANS-NIH RESEARCH SUPPORT	93.310		NORTHEASTERN UNIVERSITY
TRANS-NIT RESEARCH SUPPORT	93.310		UNIVERSITY OF CALIFORNIA, DAVIS
TRANS-NIH RESEARCH SUPPORT	93.310		UNIVERSITY OF CALIFORNIA, DAVIS
TRANS-NIH RESEARCH SUPPORT	93.310		UNIVERSITY OF CALIFORNIA, DAVIS
			UNIVERSITY OF TEXAS
TRANS-NIH RESEARCH SUPPORT	93.310		SOUTHWESTERN MEDICAL CENTER
TRANS-NIH RESEARCH SUPPORT	93.310		VANDERBILT UNIVERSITY
TRANS-NIH RESEARCH SUPPORT	93.310		
NIH OFFICE OF RESEARCH ON WOMEN'S HEALTH	93.313		
EARLY HEARING DETECTION AND INTERVENTION INFORMATION SYSTEM			
(EHDI-IS) SURVEILLANCE PROGRAM	93.314		
EMERGING INFECTIONS PROGRAMS OUTREACH PROGRAMS TO REDUCE THE PREVALENCE OF OBESITY IN HIGH	93.317		
RISK RURAL AREAS	93.319		
EPIDEMIOLOGY AND LABORATORY CAPACITY FOR INFECTIOUS DISEASES	33.313		
(ELC)	93.323		
EPIDEMIOLOGY AND LABORATORY CAPACITY FOR INFECTIOUS			
DISEASES (ELC)	93.323		FLORIDA DEPARTMENT OF HEALTH
COVID-19-EPIDEMIOLOGY AND LABORATORY CAPACITY FOR INFECTIOUS			
DISEASES (ELC)	93.323	COVID-19	
STATE HEALTH INSURANCE ASSISTANCE PROGRAM	93.324		
BEHAVIORAL RISK FACTOR SURVEILLANCE SYSTEM	93.336		
HEALTH PROFESSIONS STUDENT LOANS, INCLUDING PRIMARY CARE			
LOANS/LOANS FOR DISADVANTAGED STUDENTS	93.342		
NATIONAL CENTER FOR ADVANCING TRANSLATIONAL SCIENCES	93.350		EMORY UNIVERSITY
NATIONAL CENTER FOR ADVANCING TRANSLATIONAL SCIENCES	93.350		EMORY UNIVERSITY
NATIONAL CENTER FOR ADVANCING TRANSLATIONAL SCIENCES	93.350		EMORY UNIVERSITY
NATIONAL CENTER FOR ADVANCING TRANSLATIONAL SCIENCES  NATIONAL CENTER FOR ADVANCING TRANSLATIONAL SCIENCES	93.350 93.350		EMORY UNIVERSITY EMORY UNIVERSITY
NATIONAL CENTER FOR ADVANCING TRANSLATIONAL SCIENCES  NATIONAL CENTER FOR ADVANCING TRANSLATIONAL SCIENCES	93.350		EMORY UNIVERSITY
NATIONAL CENTER FOR ADVANCING TRANSLATIONAL SCIENCES	93.350		EMORY UNIVERSITY
NATIONAL CENTER FOR ADVANCING TRANSLATIONAL SCIENCES	93.350		EMORY UNIVERSITY
NATIONAL CENTER FOR ADVANCING TRANSLATIONAL SCIENCES	93.350		EMORY UNIVERSITY
RESEARCH INFRASTRUCTURE PROGRAMS	93.351		
RESEARCH INFRASTRUCTURE PROGRAMS	93.351		EMORY UNIVERSITY
RESEARCH INFRASTRUCTURE PROGRAMS	93.351		INDIANA UNIVERSITY
RESEARCH INFRASTRUCTURE PROGRAMS	93.351		PURDUE UNIVERSITY
RESEARCH INFRASTRUCTURE PROGRAMS	93.351		
21ST CENTURY CURES ACT - BEAU BIDEN CANCER MOONSHOT	93.353		UNIVERSITY OF ALABAMA
PUBLIC HEALTH EMERGENCY RESPONSE: COOPERATIVE AGREEMENT FOR	00.0=:		
EMERGENCY RESPONSE: PUBLIC HEALTH CRISIS RESPONSE	93.354		

Indented and italicized award lines indicate pass-through funding.

Identifying Number Assigned By Funder Pass-Through Entity	Total Amount Provided to Sub-Recipients	Federal Expenditures	Federal Program Total	Cluster Name	Cluster Total
	Ć902 14E	Ć4 220 E21	ĆF 120 046	DESCARCILAND DEVELORMENT	\$1,146,369,265
	\$802,145	\$4,229,531	\$5,129,946	RESEARCH AND DEVELOPMENT	\$1,146,369,265
		\$140,628	\$140,628	N/A	\$0 \$0
		\$151	\$151	N/A	\$0
		\$5,504,448	\$5,504,448	N/A	ŞU
		\$1,090,209	\$1,090,209	N/A	\$0
HHSS280200600029C		\$216	\$552,329	N/A	\$0
2019-00161		\$47,427	\$552,329	RESEARCH AND DEVELOPMENT	\$1,146,369,265
10044779-01		\$84,375	\$552,329	RESEARCH AND DEVELOPMENT	\$1,146,369,265
10044779-01	\$95,971	\$420,311	\$552,329	RESEARCH AND DEVELOPMENT	\$1,146,369,265
UGM132769A	\$95,971	\$420,311	\$8,676,004	RESEARCH AND DEVELOPMENT	\$1,146,369,265
0GW132709A		334,231	\$6,070,004	NESEANCH AND DEVELOPMENT	\$1,140,303,203
RES512662		-\$16,473	\$8,676,004	RESEARCH AND DEVELOPMENT	\$1,146,369,265
T951414		\$663,691	\$8,676,004	RESEARCH AND DEVELOPMENT	\$1,146,369,265
SUB 15-A1-00-002912-01		\$6,402	\$8,676,004	RESEARCH AND DEVELOPMENT	\$1,146,369,265
50055978052 P1803156		\$244	\$8,676,004	RESEARCH AND DEVELOPMENT	\$1,146,369,265
500626-78050		\$302,767	\$8,676,004	RESEARCH AND DEVELOPMENT	\$1,146,369,265
50066978052		\$61,448	\$8,676,004	RESEARCH AND DEVELOPMENT	\$1,146,369,265
CON011366		\$29,395	\$8,676,004	RESEARCH AND DEVELOPMENT	\$1,146,369,265
CON012545		\$205,753	\$8,676,004	RESEARCH AND DEVELOPMENT	\$1,146,369,265
CON012721		\$91,548	\$8,676,004	RESEARCH AND DEVELOPMENT	\$1,146,369,265
GMO_190802					
PO#000001820		\$57,869	\$8,676,004	RESEARCH AND DEVELOPMENT	\$1,146,369,265
VUMC73117		\$64,864	\$8,676,004	RESEARCH AND DEVELOPMENT	\$1,146,369,265
	\$2,147,751	\$7,154,245	\$8,676,004	RESEARCH AND DEVELOPMENT	\$1,146,369,265
		\$40,552	\$40,552	RESEARCH AND DEVELOPMENT	\$1,146,369,265
		\$199,764	\$199,764	N/A	\$0
		\$2,020,346	\$2,020,346	N/A	\$0
		\$848,695	\$848,695	RESEARCH AND DEVELOPMENT	\$1,146,369,265
		\$2,452,913	\$11,116,774	N/A	\$0
CODNR		\$7,343	\$11,116,774	RESEARCH AND DEVELOPMENT	\$1,146,369,265
		\$8,656,518	\$11,116,774	N/A	\$0
	\$288,138	\$1,165,624	\$1,165,624	N/A	\$0
		\$217,312	\$217,312	N/A	\$0
		\$66,180	\$66,180	STUDENT FINANCIAL ASSISTANCE	\$2,208,447,042
A004409		\$23,275	\$1,816,052	RESEARCH AND DEVELOPMENT	\$1,146,369,265
A007319		\$445,344	\$1,816,052	RESEARCH AND DEVELOPMENT	\$1,146,369,265
A229809		\$20,724	\$1,816,052	RESEARCH AND DEVELOPMENT	\$1,146,369,265
A229968		\$59,912	\$1,816,052	RESEARCH AND DEVELOPMENT	\$1,146,369,265
A230028		\$13,481	\$1,816,052	RESEARCH AND DEVELOPMENT	\$1,146,369,265
A241975/A155067		\$202,652	\$1,816,052	RESEARCH AND DEVELOPMENT	\$1,146,369,265
CON012864		\$22,882	\$1,816,052	RESEARCH AND DEVELOPMENT	\$1,146,369,265
T916186		\$1,033,686	\$1,816,052	RESEARCH AND DEVELOPMENT	\$1,146,369,265
T920868		-\$5,904	\$1,816,052	RESEARCH AND DEVELOPMENT	\$1,146,369,265
		\$168,695	\$2,468,098	N/A	\$0
T620910		\$173,411	\$2,468,098	RESEARCH AND DEVELOPMENT	\$1,146,369,265
8143UG		\$51,859	\$2,468,098	RESEARCH AND DEVELOPMENT	\$1,146,369,265
4102-86208		\$2,030	\$2,468,098	RESEARCH AND DEVELOPMENT	\$1,146,369,265
	\$145,580	\$2,072,103	\$2,468,098	RESEARCH AND DEVELOPMENT	\$1,146,369,265
516421001		\$48,746	\$48,746	RESEARCH AND DEVELOPMENT	\$1,146,369,265
		\$2,835,187	\$10,923,756	N/A	\$0

	Federal CFDA	Additional Award Identification	Name of Funder Pass-Through
Federal Awarding Agency/Program Title	Number	(Optional)	Entity
COVID-19-PUBLIC HEALTH EMERGENCY RESPONSE: COOPERATIVE			
AGREEMENT FOR EMERGENCY RESPONSE: PUBLIC HEALTH CRISIS	02.254	COVID 40	
RESPONSE	93.354	COVID-19	
NURSE EDUCATION, PRACTICE QUALITY AND RETENTION GRANTS	93.359		
BIOMEDICAL ADVANCED RESEARCH AND DEVELOPMENT			
AUTHORITY (BARDA), BIODEFENSE MEDICAL COUNTERMEASURE	02.260		FMORY LIMITERSITY
DEVELOPMENT NURSING RESEARCH	93.360		EMORY UNIVERSITY
	93.361 93.361		EMORY UNIVERSITY
NURSING RESEARCH NURSING STUDENT LOANS	93.364		
NORSING STODENT LOANS	93.304		
SICKLE CELL TREATMENT DEMONSTRATION PROGRAM	93.365		ATRIUM HEALTH
STATE ACTIONS TO IMPROVE ORAL HEALTH OUTCOMES AND PARTNER	93.303		ATRIOWITEALTTI
ACTIONS TO IMPROVE ORAL HEALTH OUTCOMES	93.366		
FLEXIBLE FUNDING MODEL - INFRASTRUCTURE DEVELOPMENT AND	93.300		
MAINTENANCE FOR STATE MANUFACTURED FOOD REGULATORY			
PROGRAMS	93.367		
ACL INDEPENDENT LIVING STATE GRANTS	93.369		
NATIONAL AND STATE TOBACCO CONTROL PROGRAM	93.387		UNIVERSITY OF PENNSYLVANIA
NATIONAL AND STATE TOBACCO CONTROL PROGRAM	33.307		FRED HUTCHINSON CANCER
CANCER CAUSE AND PREVENTION RESEARCH	93.393		RESEARCH CENTER
CANCER CAUSE AND PREVENTION RESEARCH			
CANCER CAUSE AND PREVENTION RESEARCH	93.393		IONIC PHARMACEUTICALS
CANCED CALICE AND DREVENTION DECEADOR	02 202		TEXAS TECH UNIVERSITY HEALTH
CANCER CAUSE AND PREVENTION RESEARCH	93.393		SCIENCES CENTER
CANCER CAUSE AND PREVENTION RESEARCH	93.393		TULANE UNIVERSITY
CANCER CAUSE AND PREVENTION RESEARCH	93.393		UNIVERSITY OF CONNECTICUT
CANCER CAUSE AND PREVENTION RESEARCH	93.393		UNIVERSITY OF TOLEDO
CANCER CAUSE AND PREVENTION RESEARCH	93.393		UNIVERSITY OF UTAH
CANCER CAUSE AND PREVENTION RESEARCH	93.393		UNIVERSITY OF UTAH
CANCER CAUSE AND PREVENTION RESEARCH	93.393		***************************************
CANCER DETECTION AND DIAGNOSIS RESEARCH	93.394		INLIGHTA BIOSCIENCES, LLC
CANCER DETECTION AND DIAGNOSIS RESEARCH	93.394		DOCTON LINUS EDCITY
CANCER TREATMENT RESEARCH	93.395		BOSTON UNIVERSITY
CANCER TREATMENT RESEARCH	93.395		EMORY UNIVERSITY
CANCER TREATMENT RESEARCH	93.395		PRODA BIOTECH, LLC
CANCER TREATMENT RESEARCH	93.395		UNIVERSITY OF MICHIGAN
CANCER TREATMENT RESEARCH	93.395		EA AODY LIANTY EDGITY
CANCER BIOLOGY RESEARCH	93.396		EMORY UNIVERSITY
CANCER BIOLOGY RESEARCH	93.396		EMORY UNIVERSITY
CANCER BIOLOGY RESEARCH	93.396		HENRY FORD HEALTH SYSTEM
CANCER BIOLOGY RESEARCH	93.396		NORTHWESTERN UNIVERSITY
CANCER BIOLOGY RECEARCH	02.206		UNIVERSITY OF ALABAMA AT
CANCER BIOLOGY RESEARCH	93.396		BIRMINGHAM
CANCER BIOLOGY RESEARCH	93.396		UNIVERSITY OF CONNECTICUT
CANCER BIOLOGY RECEARCH	02.206		LIANILYEDGITY OF ELODIDA
CANCER BIOLOGY RESEARCH	93.396		UNIVERSITY OF FLORIDA
CANCER BIOLOGY RESEARCH	93.396		UNIVERSITY OF MICHIGAN
CANCER BIOLOGY RESEARCH	93.396		UNIVERSITY OF SOUTH FLORIDA
CANCED BIOLOGY DESCRIPTION	02.225		UNIVERSITY OF TEXAS MD
CANCER BIOLOGY RESEARCH	93.396		ANDERSON CANCER
CANCER BIOLOGY RESEARCH	93.396		
CANCER RESEARCH MANPOWER	93.398		UNIVERSITY OF ARIZONA
CANCER RESEARCH MANPOWER	93.398		
CANCER CONTROL	93.399		
STRENGTHENING PUBLIC HEALTH SYSTEMS AND SERVICES THROUGH			
NATIONAL PARTNERSHIPS TO IMPROVE AND PROTECT THE NATIONS			
HEALTH	93.421		
NON-ACA/PPHFBUILDING CAPACITY OF THE PUBLIC HEALTH SYSTEM TO			
IMPROVE POPULATION HEALTH THROUGH NATIONAL NONPROFIT			
ORGANIZATIONS	93.424		
NON-ACA/PPHFBUILDING CAPACITY OF THE PUBLIC HEALTH SYSTEM	1		
TO IMPROVE POPULATION HEALTH THROUGH NATIONAL			
NONPROFIT ORGANIZATIONS	93.424		CDC FOUNDATION

Indented and italicized award lines indicate pass-through funding.

Identifying Number Assigned By Funder Pass-Through Entity	Total Amount Provided to Sub-Recipients	Federal Expenditures	Federal Program Total	Cluster Name	Cluster Total
	•				
		Ć0 000 FC0	640.022.756	NI/A	ĆO
		\$8,088,569 \$567,833	\$10,923,756	N/A N/A	\$0 \$0
		\$307,633	\$567,833	N/A	ŞC
A240077		\$49,648	\$49,648	RESEARCH AND DEVELOPMENT	\$1,146,369,265
CON010115		\$6,009	\$179,173	RESEARCH AND DEVELOPMENT	\$1,146,369,265
		\$173,164	\$179,173	RESEARCH AND DEVELOPMENT	\$1,146,369,265
		\$702,535	\$702,535	STUDENT FINANCIAL ASSISTANCE	\$2,208,447,042
SUBAWARD NO.					
3000301054(A17-0142-S009)		\$74,938	\$74,938	N/A	\$0
,		, ,	, ,	,	
		\$360,255	\$360,255	N/A	\$0
		\$396,500	\$396,500	N/A	\$0
		\$696,736	\$696,736	N/A	\$0
1RO1HL147256-01		\$130,647	\$130,647	RESEARCH AND DEVELOPMENT	\$1,146,369,265
		,,-	,,-		, , ,,,,,,,,,
1023555		\$11,351	\$1,818,369	RESEARCH AND DEVELOPMENT	\$1,146,369,265
SUBAWARD NO. 34686-1		\$20,752	\$1,818,369	RESEARCH AND DEVELOPMENT	\$1,146,369,265
			,		,
15LMF0178NLS/RCA190710		\$16,972	\$1,818,369	RESEARCH AND DEVELOPMENT	\$1,146,369,265
CON013105 324639		\$35,886 \$170,747	\$1,818,369 \$1,818,369	RESEARCH AND DEVELOPMENT RESEARCH AND DEVELOPMENT	\$1,146,369,265 \$1,146,369,265
CON011331		\$7,897	\$1,818,369	RESEARCH AND DEVELOPMENT	\$1,146,369,265
10044693-02		\$46,668	\$1,818,369	RESEARCH AND DEVELOPMENT	\$1,146,369,265
10045740-01		\$17,131	\$1,818,369	RESEARCH AND DEVELOPMENT	\$1,146,369,265
	\$94,724	\$1,490,965	\$1,818,369	RESEARCH AND DEVELOPMENT	\$1,146,369,265
CON008621		\$14,882	\$1,243,822	RESEARCH AND DEVELOPMENT	\$1,146,369,265
	\$69,447	\$1,228,940	\$1,243,822	RESEARCH AND DEVELOPMENT	\$1,146,369,265
SUBAWARD#: 4500002673		\$87,865	\$3,472,296	RESEARCH AND DEVELOPMENT	\$1,146,369,265
T692521 CON010395		\$17,965	\$3,472,296	RESEARCH AND DEVELOPMENT	\$1,146,369,265
SUBK00008227		\$225,626 \$62,304	\$3,472,296 \$3,472,296	RESEARCH AND DEVELOPMENT RESEARCH AND DEVELOPMENT	\$1,146,369,265 \$1,146,369,265
30DK00000227	\$334,550	\$3,078,536	\$3,472,296	RESEARCH AND DEVELOPMENT	\$1,146,369,265
CON006548	ψ33 1,330	\$17,517	\$5,474,617	RESEARCH AND DEVELOPMENT	\$1,146,369,265
T953287		-\$194	\$5,474,617	RESEARCH AND DEVELOPMENT	\$1,146,369,265
B11165UGRF		\$53,181	\$5,474,617	RESEARCH AND DEVELOPMENT	\$1,146,369,265
CON011047		\$12,434	\$5,474,617	RESEARCH AND DEVELOPMENT	\$1,146,369,265
		4			4
000519805SC001 CON011501		\$73,470	\$5,474,617	RESEARCH AND DEVELOPMENT RESEARCH AND DEVELOPMENT	\$1,146,369,265 \$1,146,369,265
SUBAWARD #:		\$97,386	\$5,474,617	RESEARCH AND DEVELOPMENT	\$1,140,309,203
UFDSP00011398		\$56,520	\$5,474,617	RESEARCH AND DEVELOPMENT	\$1,146,369,265
3004589137		\$86,875	\$5,474,617	RESEARCH AND DEVELOPMENT	\$1,146,369,265
6143119600B		\$2,463	\$5,474,617	RESEARCH AND DEVELOPMENT	\$1,146,369,265
PO3001155211		\$2,174	\$5,474,617	RESEARCH AND DEVELOPMENT	\$1,146,369,265
001/01/01/0	\$764,157	\$5,072,791	\$5,474,617	RESEARCH AND DEVELOPMENT	\$1,146,369,265
CON010918		\$5,419	\$287,382	RESEARCH AND DEVELOPMENT	\$1,146,369,265
		\$281,963 \$789,071	\$287,382 \$789,071	RESEARCH AND DEVELOPMENT RESEARCH AND DEVELOPMENT	\$1,146,369,265 \$1,146,369,265
		\$705,071	\$705,071	NEGENTIAND DEVELOP MICH	Ÿ±,± <del>+</del> 0,303,203
		\$108,808	\$108,808	N/A	\$0
		7100,000	7100,000		, , , , , , , , , , , , , , , , , , ,
		-\$8,782	\$83,033	N/A	\$0
001104 :		4			
CON011558		\$70,903	\$83,033	RESEARCH AND DEVELOPMENT	\$1,146,369,265

	Federal CFDA	Additional Award Identification	Name of Funder Pass-Through
Federal Awarding Agency/Program Title	Number	(Optional)	Entity
NON-ACA/PPHFBUILDING CAPACITY OF THE PUBLIC HEALTH SYSTEM TO IMPROVE POPULATION HEALTH THROUGH NATIONAL NONPROFIT			
ORGANIZATIONS	93.424		
MPROVING THE HEALTH OF AMERICANS THROUGH PREVENTION AND	33.424		
MANAGEMENT OF DIABETES AND HEART DISEASE AND STROKE	93.426		
ACL NATIONAL INSTITUTE ON DISABILITY, INDEPENDENT LIVING,			
AND REHABILITATION RESEARCH	93.433		THOMAS JEFFERSON UNIVERSITY
ACL NATIONAL INSTITUTE ON DISABILITY, INDEPENDENT LIVING,			
AND REHABILITATION RESEARCH	93.433		UNIVERSITY OF PITTSBURGH
ACL NATIONAL INSTITUTE ON DISABILITY, INDEPENDENT LIVING, AND			
REHABILITATION RESEARCH	93.433		
EVERY STUDENT SUCCEEDS ACT/PRESCHOOL DEVELOPMENT GRANTS	93.434		
NNOVATIVE STATE AND LOCAL PUBLIC HEALTH STRATEGIES TO PREVENT			
AND MANAGE DIABETES AND HEART DISEASE AND STROKE-	93.435		
ACL ASSISTIVE TECHNOLOGY	93.464		
PREGNANCY ASSISTANCE FUND PROGRAM	93.500		
AFFORDABLE CARE ACT (ACA) MATERNAL, INFANT, AND EARLY	02 505		
CHILDHOOD HOME VISITING PROGRAM AFFORDABLE CARE ACT (ACA) MATERNAL, INFANT, AND EARLY	93.505		
CHILDHOOD HOME VISITING PROGRAM	93.505		
PUBLIC HEALTH TRAINING CENTERS PROGRAM	93.516		EMORY UNIVERSITY
THE AFFORDABLE CARE ACT: BUILDING EPIDEMIOLOGY, LABORATORY,	33.310		EWONT CHIVENSITY
AND HEALTH INFORMATION SYSTEMS CAPACITY IN THE EPIDEMIOLOGY			
AND LABORATORY CAPACITY FOR INFECTIOUS DISEASE (ELC) AND			
EMERGING INFECTIONS PROGRAM (EIP) COOPERATIVE AGREEMENTS;			
PPHF	93.521		
BUILDING CAPACITY OF THE PUBLIC HEALTH SYSTEM TO IMPROVE POPULATION HEALTH THROUGH NATIONAL, NON-PROFIT ORGANIZATIONS-INANCED IN PART BY PREVENTION AND PUBLIC HEALTH FUNDS (PPHF)	93.524		
PPHF CAPACITY BUILDING ASSISTANCE TO STRENGTHEN PUBLIC HEALTH MMUNIZATION INFRASTRUCTURE AND PERFORMANCE FINANCED IN			
PART BY PREVENTION AND PUBLIC HEALTH FUNDS	93.539		
MARYLEE ALLEN PROMOTING SAFE AND STABLE FAMILIES PROGRAM	93.556		
FEMPORARY ASSISTANCE FOR NEEDY FAMILIES CHILD SUPPORT ENFORCEMENT	93.558 93.563		
CHILD SUPPORT ENFORCEMENT RESEARCH	93.564		
REFUGEE AND ENTRANT ASSISTANCE STATE/REPLACEMENT DESIGNEE	33.304		
ADMINISTERED PROGRAMS	93.566		
OW-INCOME HOME ENERGY ASSISTANCE	93.568		
COVID-19-LOW-INCOME HOME ENERGY ASSISTANCE	93.568	COVID-19	
COMMUNITY SERVICES BLOCK GRANT	93.569		
CHILD CARE AND DEVELOPMENT BLOCK GRANT	93.575		
COVID-19-CHILD CARE AND DEVELOPMENT BLOCK GRANT	93.575	COVID-19	
REFUGEE AND ENTRANT ASSISTANCE DISCRETIONARY GRANTS	93.576		
J.S. REPATRIATION	93.579		
REFUGEE AND ENTRANT ASSISTANCE TARGETED ASSISTANCE GRANTS	93.584		
STATE COURT IMPROVEMENT PROGRAM	93.586		
COMMUNITY-BASED CHILD ABUSE PREVENTION GRANTS	93.590		
FAMILY VIOLENCE PREVENTION AND SERVICES/DISCRETIONARY CHILD CARE MANDATORY AND MATCHING FUNDS OF THE CHILD CARE	93.592		AMERICAN LIBRARY ASSOCIATION
AND DEVELOPMENT FUND	93.596		
GRANTS TO STATES FOR ACCESS AND VISITATION PROGRAMS	93.597		KENNESAW STATE UNIVERSITY RESEARCH AND SERVICE
CHAFEE EDUCATION AND TRAINING VOUCHERS PROGRAM (ETV)	93.599		FOUNDATION
CHAFEE EDUCATION AND TRAINING VOUCHERS PROGRAM (ETV)	93.599		
CHAFEE EDUCATION AND TRAINING VOUCHERS PROGRAM (ETV)	93.599		YMCA EARLY CHILD DEVELOPMENT
HEAD START	93.600		CO, LLC  YMCA EARLY CHILD DEVELOPMENT
HEAD START	93.600		CO, LLC
			YMCA EARLY CHILD DEVELOPMENT
HEAD START	93.600		CO, LLC

Indented and italicized award lines indicate pass-through funding.

Identifying Number Assigned By Funder Pass-Through Entity	Total Amount Provided to Sub-Recipients	Federal Expenditures	Federal Program Total	Cluster Name	Cluster Total
		\$20,912	\$83.033	RESEARCH AND DEVELOPMENT	\$1,146,369,265
		, ,	, ,		. , , ,
		\$1,444,214	\$1,444,214	N/A	\$0
08026000R84004		-\$633	\$3,005,990	RESEARCH AND DEVELOPMENT	\$1,146,369,265
					,
0058440 (130293-1)		\$90,663	\$3,005,990	RESEARCH AND DEVELOPMENT	\$1,146,369,265
	\$485,155	\$2,915,960	\$3,005,990	RESEARCH AND DEVELOPMENT	\$1,146,369,265
	\$102,438	\$1,633,522	\$1,633,522	N/A	\$0
		4000.00=		21/2	40
	¢142.4E0	\$396,397	\$396,397	N/A	\$1 146 360 365
	\$142,450	\$806,794 \$1,101	\$806,794 \$1,101	RESEARCH AND DEVELOPMENT N/A	\$1,146,369,265 \$0
		\$1,101	\$1,101	N/A	Ç
		\$33,992	\$828,145	N/A	\$0
T983760		\$794,153 <i>\$50,000</i>	\$828,145 \$50,000	RESEARCH AND DEVELOPMENT RESEARCH AND DEVELOPMENT	\$1,146,369,265 \$1,146,369,265
		4-7,	423,222		
		\$729,767	\$729,767	N/A	\$0
		-\$9,801	-\$9,801	N/A	\$0
		-\$8,413	-\$8,413	N/A	\$0
		\$12,543,326	\$12,543,326	N/A	\$0
	\$51,347,050	\$316,046,437	\$316,046,437	N/A	\$0
	\$9,990,362 \$483,069	\$86,828,889 \$517,388	\$86,828,889 \$517,388	N/A N/A	\$0 \$0
	Ş <del>-</del> 03,003	\$317,300	<i>3317,366</i>	NA	Ç0
	\$2,476,921	\$5,878,873	\$5,878,873	N/A	\$0
	\$95,404,314	\$97,419,946	\$97,430,166	N/A	\$0
		\$10,220	\$97,430,166	N/A	\$0
	\$18,289,707	\$19,135,004	\$19,135,004	N/A	\$0
	\$41,334,828	\$290,709,641	\$327,645,037	CCDF CLUSTER	\$411,242,274
		\$36,935,396 \$95,671	\$327,645,037 \$95,671	CCDF CLUSTER N/A	\$411,242,274
		\$3,892	\$3,892	N/A	\$0
	\$7,742	\$7,742	\$7,742	N/A	\$0
	**/· ·-	\$686,318	\$686,318	N/A	\$0
	\$23,000	\$726,929	\$726,929	N/A	\$0
1000000015_SFY20		\$18,001	\$18,001	N/A	\$0
		¢02 507 227	602 507 227	CODE CLUCTER	6444 242 274
	\$268,603	\$83,597,237 \$363,789	\$83,597,237 \$363,789	CCDF CLUSTER N/A	\$411,242,274 \$0
	¥200,003	Ş303,78 <i>3</i>	Ţ303,769	N/A	ţ0
4.70004000000885E+16		\$3,434	\$1,857,402	N/A	\$0
		\$1,076,491	\$1,857,402	N/A	\$0
		\$777,477	\$1,857,402	RESEARCH AND DEVELOPMENT	\$1,146,369,265
1160_54		\$17,494	\$12,509,537	HEAD START CLUSTER	\$12,509,537
1176_54		\$103,144	\$12,509,537	HEAD START CLUSTER	\$12,509,537
1181_54		\$47,719	\$12,509,537	HEAD START CLUSTER	\$12,509,537

		Additional	
	Federal	Award	Name of Funder
	CFDA	Identification	Pass-Through
Federal Awarding Agency/Program Title	Number	(Optional)	Entity
HEAD START	93.600	(optional)	
ADOPTION AND LEGAL GUARDIANSHIP INCENTIVE PAYMENTS	93.603		
DEVELOPMENTAL DISABILITIES BASIC SUPPORT AND ADVOCACY GRANTS	93.630		
DEVELOPMENTAL DISABILITIES PROJECTS OF NATIONAL SIGNIFICANCE	93.631		
UNIVERSITY CENTERS FOR EXCELLENCE IN DEVELOPMENTAL DISABiliTIES	93.031		
EDUCATION, RESEARCH, AND SERVICE	93.632		
·	93.032		
UNIVERSITY CENTERS FOR EXCELLENCE IN DEVELOPMENTAL DISABILITIES	02 622		
EDUCATION, RESEARCH, AND SERVICE	93.632		
ACA - REINVESTMENT OF CIVIL MONEY PENALTIES TO BENEFIT NURSING	00.505		
HOME RESIDENTS	93.636		
CHILDREN'S JUSTICE GRANTS TO STATES	93.643		
STEPHANIE TUBBS JONES CHILD WELFARE SERVICES PROGRAM	93.645		
SOCIAL SERVICES RESEARCH AND DEMONSTRATION	93.647		
CHILD WELFARE RESEARCH TRAINING OR DEMONSTRATION	93.648		STATE UNIVERSITY OF NEW YORK
			THE RESEARCH FOUNDATION FOR
			THE STATE UNIVERSITY OF NEW
CHILD WELFARE RESEARCH TRAINING OR DEMONSTRATION	93.648		YORK
			THE RESEARCH FOUNDATION FOR
			THE STATE UNIVERSITY OF NEW
CHILD WELFARE RESEARCH TRAINING OR DEMONSTRATION	93.648		YORK
			THE RESEARCH FOUNDATION FOR
			THE STATE UNIVERSITY OF NEW
CHILD WELFARE RESEARCH TRAINING OR DEMONSTRATION	93.648		YORK
			KENNESAW STATE UNIVERSITY
			RESEARCH AND SERVICE
FOSTER CARE TITLE IV-E	93.658		FOUNDATION
FOSTER CARE TITLE IV-E	93.658		10011011
ADOPTION ASSISTANCE	93.659		
EXTRAMURAL RESEARCH FACILITIES RESTORATION PROGRAM:	33.033		
HURRICANES HARVEY, MARIA, AND IRMA CONSTRUCTION	93.662		
EXTRAMURAL RESEARCH RESTORATION PROGRAM: HURRICANES HARVEY,	93.002		
	93.663		
MARIA, AND IRMA NON-CONSTRUCTION	93.003		CONTUERN CEORGIA RECIONAL
COCIAL CERVICES RI OCIA CRANIT	02.667		SOUTHERN GEORGIA REGIONAL
SOCIAL SERVICES BLOCK GRANT	93.667		COMMISSION
SOCIAL SERVICES BLOCK GRANT	93.667		
CHILD ABUSE AND NEGLECT STATE GRANTS	93.669		
FAMILY VIOLENCE PREVENTION AND SERVICES/DOMESTIC VIOLENCE			
SHELTER AND SUPPORTIVE SERVICES	93.671		
JOHN H. CHAFEE FOSTER CARE PROGRAM FOR SUCCESSFUL TRANSITION			
TO ADULTHOOD	93.674		
			GEORGIA SOUTHERN UNIVERSITY
MENTAL AND BEHAVIORAL HEALTH EDUCATION AND TRAINING			RESEARCH AND SERVICE
GRANTS	93.732		FOUNDATION, INC.
MENTAL AND BEHAVIORAL HEALTH EDUCATION AND TRAINING GRANTS	93.732		
MENTAL AND BEHAVIORAL HEALTH EDUCATION AND TRAINING GRANTS	93.732		
STATE PUBLIC HEALTH APPROACHES FOR ENSURING QUITLINE CAPACITY			
FUNDED IN PART BY PREVENTION AND PUBLIC HEALTH FUNDS (PPHF)	93.735		
PPHF: RACIAL AND ETHNIC APPROACHES TO COMMUNITY HEALTH			GEORGIA SOUTHERN UNIVERSITY
PROGRAM FINANCED SOLELY BY PUBLIC PREVENTION AND HEALTH			RESEARCH AND SERVICE
FUNDS	93.738		FOUNDATION, INC.
CANCER PREVENTION AND CONTROL PROGRAMS FOR STATE, TERRITORIAL			
AND TRIBAL ORGANIZATIONS FINANCED IN PART BY PREVENTION AND			
PUBLIC HEALTH FUNDS	93.752		
CHILD LEAD POISONING PREVENTION SURVEILLANCE FINANCED IN PART	33.732		
BY PREVENTION AND PUBLIC HEALTH (PPHF) PROGRAM	93.753		
	JJ.1JJ		
STATE AND LOCAL PUBLIC HEALTH ACTIONS TO PREVENT OBESITY,	02 757		
DIABETES, HEART DISEASE AND STROKE (PPHF)	93.757		
PREVENTIVE HEALTH AND HEALTH SERVICES BLOCK GRANT FUNDED	02.750		
SOLELY WITH PREVENTION AND PUBLIC HEALTH FUNDS (PPHF)	93.758		
ALZHEIMER¿S DISEASE INITIATIVE: SPECIALIZED SUPPORTIVE SERVICES	00		
PROJECT (ADI-SSS) THRU PREVENTION AND PUBLIC HEALTH FUNDS (PPHF)	93.763		
CHILDREN'S HEALTH INSURANCE PROGRAM	93.767		
COVID-19-CHILDREN'S HEALTH INSURANCE PROGRAM	93.767	COVID-19	

Indented and italicized award lines indicate pass-through funding.

Identifying Number Assigned By Funder Pass-Through	Total Amount Provided to	Federal	Federal Program	Cluster	Cluster
Entity	Sub-Recipients	Expenditures	Total	Name	Total
	\$5,016,796	\$12,341,180	\$12,509,537	HEAD START CLUSTER	\$12,509,537
		\$1,107,199	\$1,107,199	N/A	\$0
		\$2,703,873	\$2,703,873	N/A	\$0
	\$225	\$315,576	\$315,576	RESEARCH AND DEVELOPMENT	\$1,146,369,265
		\$670,467	\$1,267,167	N/A	\$0
		\$596,700	\$1,267,167	RESEARCH AND DEVELOPMENT	\$1,146,369,265
	\$94,436	\$1,271,703	\$1,271,703	RESEARCH AND DEVELOPMENT	\$1,146,369,265
	\$260,065	\$293,276	\$293,276	N/A	\$0
	,,	\$11,804,287	\$11,804,287	N/A	\$0
		\$275,223	\$275,223	RESEARCH AND DEVELOPMENT	\$1,146,369,265
CON011838		\$106,264	\$253,271	N/A	\$0
CONUTISSS		\$100,204	<i>\$233,271</i>	N/A	Ų.
141368361		\$3,406	\$253,271	N/A	\$0
982905		\$87,340	\$253,271	RESEARCH AND DEVELOPMENT	\$1,146,369,265
982903		<i>\$67,340</i>	<i>\$253,271</i>	RESEARCH AIND DEVELOPIVIEINT	\$1,140,309,203
986154		\$56,261	\$253,271	RESEARCH AND DEVELOPMENT	\$1,146,369,265
300134		\$30,201	<i>3233,271</i>	RESEARCH AIND DEVELOPINIENT	\$1,140,303,203
42700 040 000000220		¢1.62.061	¢04.004.704	N/A	\$0
42700-040-000006230	¢10.104	\$163,961	\$94,904,704	·	,
	\$10,194	\$94,740,743	\$94,904,704	N/A	\$0
		\$58,640,487	\$58,640,487	N/A	\$0
		\$625,623	\$625,623	N/A	\$0
		\$129,361	\$129,361	RESEARCH AND DEVELOPMENT	\$1,146,369,265
AAA-2019-07A		\$15,754	Ć40 CO2 O4E	N/A	\$0
AAA-2019-07A	¢27.240.404		\$48,602,015	*	
	\$37,318,104	\$48,586,261	\$48,602,015	N/A	\$0
		\$516,698	\$516,698	N/A	\$0
	\$2,741,056	\$2,992,471	\$2,992,471	N/A	\$0
		\$3,350,940	\$3,350,940	N/A	\$0
63828383-40		\$384,669	\$1,393,824	N/A	\$0
03020303 40		\$310,689	\$1,393,824	N/A	\$0
		\$698,466	\$1,393,824	RESEARCH AND DEVELOPMENT	\$1,146,369,265
		3038,400			
		\$528,372	\$528,372	N/A	\$0
63828383-41		\$5,460	\$5,460	N/A	\$0
		-\$518	-\$518	N/A	\$0
		-\$2,692	-\$2,692	N/A	\$0
		-\$54,877	-\$54,877	N/A	\$0
	\$171,255	\$4,570,169	\$4,570,169	N/A	\$0
		\$13,352	\$13,352	N/A	\$0
		\$391,384,669	\$399,967,886	N/A	\$0
		\$8,583,217	\$399,967,886	N/A	\$0

	Federal CFDA	Additional Award Identification	Name of Funder Pass-Through
Federal Awarding Agency/Program Title	Number	(Optional)	Entity
STATE MEDICAID FRAUD CONTROL UNITS	93.775		
TATE SURVEY AND CERTIFICATION OF HEALTH CARE PROVIDERS AND			
SUPPLIERS (TITLE XVIII) MEDICARE	93.777		
MEDICAL ASSISTANCE PROGRAM	93.778		
OVID-19-MEDICAL ASSISTANCE PROGRAM	93.778	COVID-19	
PIOID STR	93.788		
MONEY FOLLOWS THE PERSON REBALANCING DEMONSTRATION	93.791		
TATE SURVEY CERTIFICATION OF HEALTH CARE PROVIDERS AND	00 706		
UPPLIERS (TITLE XIX) MEDICAID	93.796		
AUL COVERDELL NATIONAL ACUTE STROKE PROGRAM NATIONAL CENTER OR CHRONIC DISEASE PREVENTION AND HEALTH PROMOTION	93.810		
OMESTIC EBOLA SUPPLEMENT TO THE EPIDEMIOLOGY AND LABORATORY			
APACITY FOR INFECTIOUS DISEASES (ELC).	93.815		
OSPITAL PREPAREDNESS PROGRAM (HPP) EBOLA PREPAREDNESS AND			
ESPONSE ACTIVITIES	93.817		
HEALTH CAREERS OPPORTUNITY PROGRAM	93.822		EMORY UNIVERSITY
			INFECTIOUS DISEASE RESEARCH
HEALTH CAREERS OPPORTUNITY PROGRAM	93.822		INSTITUTE
CARDIOVASCULAR DISEASES RESEARCH	93.837		BAYLOR COLLEGE OF MEDICINE
CARDIOVASCULAR DISEASES RESEARCH	93.837		BOSTON CHILDREN'S HOSPITAL
CARDIOVASCULAR DISEASES RESEARCH	93.837		BOSTON CHILDREN'S HOSPITAL
CARDIOVASCULAR DISEASES RESEARCH	93.837		COLORADO STATE UNIVERSITY
CARDIOVASCULAR DISEASES RESEARCH	93.837		EMORY UNIVERSITY
CARDIOVASCULAR DISEASES RESEARCH	93.837		EMORY UNIVERSITY
CARDIOVASCULAR DISEASES RESEARCH	93.837		EMORY UNIVERSITY
CARDIOVASCULAR DISEASES RESEARCH CARDIOVASCULAR DISEASES RESEARCH	93.837 93.837		EMORY UNIVERSITY EMORY UNIVERSITY
CARDIOVASCULAR DISEASES RESEARCH  CARDIOVASCULAR DISEASES RESEARCH	93.837		EMORY UNIVERSITY  EMORY UNIVERSITY
CARDIOVASCULAR DISEASES RESEARCH  CARDIOVASCULAR DISEASES RESEARCH	93.837		EMORY UNIVERSITY  EMORY UNIVERSITY
CARDIOVASCULAR DISEASES RESEARCH	93.837		EMORY UNIVERSITY
CARDIOVASCULAR DISEASES RESEARCH	93.837		INDIANA UNIVERSITY
CARDIOVASCULAR DISEASES RESEARCH	93.837		INDIANA UNIVERSITY
CARDIOVASCULAR DISEASES RESEARCH	93.837		JOHNS HOPKINS UNIVERSITY
			MASSACHUSETTS GENERAL
CARDIOVASCULAR DISEASES RESEARCH	93.837		HOSPITAL
CARDIOVASCULAR DISEASES RESEARCH	93.837		MEDICAL COLLEGE OF WISCONSI
CARDIOVASCULAR DISEASES RESEARCH	93.837		MEDICAL COLLEGE OF WISCONSI
CARDIOVASCULAR DISEASES RESEARCH	93.837		NEW YORK MEDICAL COLLEGE
CARDIOVASCULAR DISEASES RESEARCH	93.837		NEW YORK UNIVERSITY
			ROCHESTER INSTITUTE OF
CARDIOVASCULAR DISEASES RESEARCH	93.837		TECHNOLOGY
CARDIOVASCULAR DISEASES RESEARCH	93.837		SUTTER HEALTH
CARDIOVASCULAR DISEASES RESEARCH	93.837		TEMPLE UNIVERSITY
CARDIOVASCULAR DISEASES RESEARCH	93.837		THOMAS JEFFERSON UNIVERSITY
CARDIOVASCULAR DISEASES RESEARCH CARDIOVASCULAR DISEASES RESEARCH	93.837		UNIVERSITY OF FLORIDA
CARDIOVASCULAR DISEASES RESEARCH  CARDIOVASCULAR DISEASES RESEARCH	93.837		UNIVERSITY OF FLORIDA  UNIVERSITY OF IOWA
CARDIOVASCULAR DISEASES RESEARCH  CARDIOVASCULAR DISEASES RESEARCH	93.837		UNIVERSITY OF VIRGINIA
CARDIOVASCULAR DISEASES RESEARCH  CARDIOVASCULAR DISEASES RESEARCH	93.837		UT-BATTELLE. LLC
CARDIOVASCULAR DISEASES RESEARCH	93.837		WEILL CORNELL MEDICINE
	93.637		
CARDIOVASCULAR DISEASES RESEARCH	93.837		YALE UNIVERSITY
ARDIOVASCULAR DISEASES RESEARCH	93.837		
LUNG DISEASES RESEARCH	93.838		AUGDIMER, LLC
LUNG DISEASES RESEARCH	93.838		EMORY UNIVERSITY
LUNG DISEASES RESEARCH	93.838		PALO ALTO VETERANS INSTITUTI FOR RESEARCH
			PALO ALTO VETERANS INSTITUTE
LUNG DISEASES RESEARCH	93.838		FOR RESEARCH
			LINIU/EDGITY OF DITTEDUDGU
LUNG DISEASES RESEARCH	93.838		UNIVERSITY OF PITTSBURGH
LUNG DISEASES RESEARCH LUNG DISEASES RESEARCH	93.838 93.838		UNIVERSITY OF PITTSBURGH

Indented and italicized award lines indicate pass-through funding.

Identifying Number Assigned By Funder Pass-Through	Total Amount Provided to	Federal	Federal Program	Cluster	Cluster
Entity	Sub-Recipients	Expenditures	Total	Name	Total
·	•	\$3,754,764	\$3,754,764	MEDICAID CLUSTER	\$8,514,582,011
		\$5,621,596	\$5,621,596	MEDICAID CLUSTER	\$8,514,582,011
	\$72,157,354	\$8,185,049,270	\$8,505,205,651	MEDICAID CLUSTER	\$8,514,582,011
		\$320,156,381	\$8,505,205,651	MEDICAID CLUSTER	\$8,514,582,011
	\$187,556	\$23,481,349	\$23,481,349	N/A	\$0
	\$3,299,700	\$11,255,858	\$11,255,858	N/A	\$0
		\$1,903,817	\$1,903,817	N/A	\$0
		\$623,714	\$623,714	N/A	\$0
		-\$9,564	-\$9,564	N/A	\$0
		ĆE 404 20C	¢5 404 206	NI/A	Ċ
D401/D22420		\$5,181,396	\$5,181,396	N/A	\$0
D18HP32120		\$81,619	\$67,417	N/A	\$0
SB1022UGARF2018		-\$14,202	\$67,417	RESEARCH AND DEVELOPMENT	\$1,146,369,265
#P.O. 700000129		\$48,497	\$26,962,551	RESEARCH AND DEVELOPMENT	\$1,146,369,265
GENFD0001603570		\$27,728	\$26,962,551	RESEARCH AND DEVELOPMENT	\$1,146,369,265
GENFD0001664762		\$225,455	\$26,962,551	RESEARCH AND DEVELOPMENT	\$1,146,369,265
G6518101		\$100,124	\$26,962,551	RESEARCH AND DEVELOPMENT	\$1,146,369,265
A022924		\$122,481	\$26,962,551	RESEARCH AND DEVELOPMENT	\$1,146,369,265
A092263		\$93,151	\$26,962,551	RESEARCH AND DEVELOPMENT	\$1,146,369,265
A101267		-\$2,378	\$26,962,551	RESEARCH AND DEVELOPMENT	\$1,146,369,265
A179709		\$58,763	\$26,962,551	RESEARCH AND DEVELOPMENT	\$1,146,369,265
A21I700		\$51,603	\$26,962,551	RESEARCH AND DEVELOPMENT	\$1,146,369,265
A292193		\$87,704	\$26,962,551	RESEARCH AND DEVELOPMENT	\$1,146,369,265
SUB AWARD #: T657728		\$3,297	\$26,962,551	RESEARCH AND DEVELOPMENT	\$1,146,369,265
T586137		\$67,236	\$26,962,551	RESEARCH AND DEVELOPMENT	\$1,146,369,265
SUBAWARD 8078		\$1,267	\$26,962,551	RESEARCH AND DEVELOPMENT	\$1,146,369,265
SUBAWARD NO. 8089		\$4,474	\$26,962,551	RESEARCH AND DEVELOPMENT	\$1,146,369,265
SUBAWARD NO. 2004437443		\$280,434	\$26,962,551	RESEARCH AND DEVELOPMENT	\$1,146,369,265
PROTOCOL #: A5332		\$1,665	¢26,062,554	RESEARCH AND DEVELOPMENT	\$1,146,369,265
5P01HL116264			\$26,962,551	RESEARCH AND DEVELOPMENT	
5R01HL137748		\$294,184	\$26,962,551		\$1,146,369,265
SUBAWARD NO 123102		\$286,353	\$26,962,551	RESEARCH AND DEVELOPMENT	\$1,146,369,265
CON012845		\$55,617 \$6,612	\$26,962,551 \$26,962,551	RESEARCH AND DEVELOPMENT RESEARCH AND DEVELOPMENT	\$1,146,369,265 \$1,146,369,265
22422.04				DECEARCH AND DEVELOPMENT	
32433-01 280201017-S249		\$2,822	\$26,962,551	RESEARCH AND DEVELOPMENT	\$1,146,369,265
SUBAWARD NO. 260382-		\$196,131	\$26,962,551	RESEARCH AND DEVELOPMENT	\$1,146,369,265
AURI SUBAWARD NO 080-18007-		\$16,010	\$26,962,551	RESEARCH AND DEVELOPMENT	\$1,146,369,265
S02203		\$109,688	\$26,962,551	RESEARCH AND DEVELOPMENT	\$1,146,369,265
CON011943		\$27,546	\$26,962,551	RESEARCH AND DEVELOPMENT	\$1,146,369,265
CON011476		\$124,394	\$26,962,551	RESEARCH AND DEVELOPMENT	\$1,146,369,265
GB10347 2133564		\$110,155	\$26,962,551	RESEARCH AND DEVELOPMENT	\$1,146,369,265
4000128353		\$6,413	\$26,962,551	RESEARCH AND DEVELOPMENT	\$1,146,369,265
CON012815		\$43,738	\$26,962,551	RESEARCH AND DEVELOPMENT	\$1,146,369,265
SUB AWARD#: GR106003					
(CON-80001748)		\$2,417	\$26,962,551	RESEARCH AND DEVELOPMENT	\$1,146,369,265
	\$2,441,203	\$24,508,970	\$26,962,551	RESEARCH AND DEVELOPMENT	\$1,146,369,265
SUBAWARD 33486-1		\$47,448	\$4,613,154	RESEARCH AND DEVELOPMENT	\$1,146,369,265
T863524/A029070/A191373		\$213,824	\$4,613,154	RESEARCH AND DEVELOPMENT	\$1,146,369,265
NIM0003-03		\$3,122	\$4,613,154	RESEARCH AND DEVELOPMENT	\$1,146,369,265
NIM0013-03		\$53,544	\$4,613,154	RESEARCH AND DEVELOPMENT	\$1,146,369,265
		,, -			
CNV0056302 (130179-1)		\$17.297	\$4.613.154	RESEARCH AND DEVELOPMENT	<i>\$1,146,369.265</i>
CNV0056302 (130179-1) CNVA00046691 (131692-42)		\$17,297 \$4,834	\$4,613,154 \$4,613,154	RESEARCH AND DEVELOPMENT RESEARCH AND DEVELOPMENT	\$1,146,369,265 \$1,146,369,265

	Federal CFDA	Additional Award Identification	Name of Funder Pass-Through
Federal Awarding Agency/Program Title	Number	(Optional)	Entity
LUNG DISEASES RESEARCH	93.838	(Optional)	WAYNE STATE UNIVERSITY
LUNG DISEASES RESEARCH	93.838		
BLOOD DISEASES AND RESOURCES RESEARCH	93.839		CETYA THERAPEUTICS, INC.
BLOOD DISEASES AND RESOURCES RESEARCH	93.839		CETYA THERAPEUTICS, INC.
BLOOD DISEASES AND RESOURCES RESEARCH	93.839		EMORY UNIVERSITY
BLOOD DISEASES AND RESOURCES RESEARCH	93.839		EMORY UNIVERSITY
			GEORGIA SOUTHERN UNIVERSITY RESEARCH AND SERVICE
BLOOD DISEASES AND RESOURCES RESEARCH	93.839		FOUNDATION, INC.
BLOOD DISEASES AND RESOURCES RESEARCH	93.839		TEMPLE UNIVERSITY
BLOOD DISEASES AND RESOURCES RESEARCH	93.839		TEMPLE UNIVERSITY
			THE NATIONAL MARROW DONOR
BLOOD DISEASES AND RESOURCES RESEARCH	93.839		PROGRAM
BLOOD DISEASES AND RESOURCES RESEARCH	93.839		
ARTHRITIS, MUSCULOSKELETAL AND SKIN DISEASES RESEARCH	93.846		COLUMBIA UNIVERSITY
ARTHRITIS, MUSCULOSKELETAL AND SKIN DISEASES RESEARCH	93.846		PRINCETON UNIVERSITY
ARTHRITIS, MUSCULOSKELETAL AND SKIN DISEASES RESEARCH	93.846		
DIABETES, DIGESTIVE, AND KIDNEY DISEASES EXTRAMURAL			
RESEARCH	93.847		EMORY UNIVERSITY
DIABETES, DIGESTIVE, AND KIDNEY DISEASES EXTRAMURAL			
RESEARCH	93.847		BAYLOR COLLEGE OF MEDICINE
DIABETES, DIGESTIVE, AND KIDNEY DISEASES EXTRAMURAL	33.047		BATEON COLLEGE OF WEDICHVE
RESEARCH	93.847		EMORY UNIVERSITY
DIABETES, DIGESTIVE, AND KIDNEY DISEASES EXTRAMURAL	33.047		ENIONI CIVIVENSITI
RESEARCH	93.847		EMORY UNIVERSITY
DIABETES, DIGESTIVE, AND KIDNEY DISEASES EXTRAMURAL	33.047		ENIONI ONVENSITI
RESEARCH	93.847		EMORY UNIVERSITY
DIABETES, DIGESTIVE, AND KIDNEY DISEASES EXTRAMURAL	33.047		ENIONI CIVIVENSITI
RESEARCH	93.847		EMORY UNIVERSITY
	33.047		EWORT UNIVERSITY
DIABETES, DIGESTIVE, AND KIDNEY DISEASES EXTRAMURAL	02.047		USC BESTABOU U.C.
RESEARCH	93.847		HGG RESEARCH, LLC
DIABETES, DIGESTIVE, AND KIDNEY DISEASES EXTRAMURAL	00.047		W.55 4555 BV W.6
RESEARCH	93.847		INFRARED RX, INC.
DIABETES, DIGESTIVE, AND KIDNEY DISEASES EXTRAMURAL	00.047		
RESEARCH	93.847		MAYO CLINIC, ROCHESTER
DIABETES, DIGESTIVE, AND KIDNEY DISEASES EXTRAMURAL	00.047		TEXAS A&M AGRILIFE EXTENSION
RESEARCH	93.847		SERVICE
DIABETES DISESTIVE AND VIDNEY DISEASES EVERAMIDAL			LINUVERSITY OF CALIFORNIA SAN
DIABETES, DIGESTIVE, AND KIDNEY DISEASES EXTRAMURAL	02.047		UNIVERSITY OF CALIFORNIA, SAN
RESEARCH	93.847		DIEGO
DIABETES, DIGESTIVE, AND KIDNEY DISEASES EXTRAMURAL	00.047		
RESEARCH	93.847		UNIVERSITY OF FLORIDA
DIABETES, DIGESTIVE, AND KIDNEY DISEASES EXTRAMURAL			
RESEARCH	93.847		UNIVERSITY OF MARYLAND
DIABETES, DIGESTIVE, AND KIDNEY DISEASES EXTRAMURAL			
RESEARCH	93.847		UNIVERSITY OF NORTH CAROLINA
DIABETES, DIGESTIVE, AND KIDNEY DISEASES EXTRAMURAL			
RESEARCH	93.847		UNIVERSITY OF NORTH CAROLINA
DIABETES, DIGESTIVE, AND KIDNEY DISEASES EXTRAMURAL			
RESEARCH	93.847		UNIVERSITY OF NORTH CAROLINA
DIABETES, DIGESTIVE, AND KIDNEY DISEASES EXTRAMURAL			
RESEARCH	93.847		UNIVERSITY OF SOUTH FLORIDA
DIABETES, DIGESTIVE, AND KIDNEY DISEASES EXTRAMURAL			
RESEARCH	93.847		UNIVERSITY OF SOUTH FLORIDA
DIABETES, DIGESTIVE, AND KIDNEY DISEASES EXTRAMURAL			
RESEARCH	93.847		UNIVERSITY OF UTAH
DIABETES, DIGESTIVE, AND KIDNEY DISEASES EXTRAMURAL			
RESEARCH	93.847		UNIVERSITY OF UTAH
DIABETES, DIGESTIVE, AND KIDNEY DISEASES EXTRAMURAL RESEARCH	93.847		2
EXTRAMURAL RESEARCH PROGRAMS IN THE NEUROSCIENCES AND	33.547		ADVANCED BIOMEDICAL
NEUROLOGICAL DISORDERS	93.853		INFORMATICS GROUP, LLC
EXTRAMURAL RESEARCH PROGRAMS IN THE NEUROSCIENCES AND	55.055		THE STATE STATES ON OUT, LEC
NEUROLOGICAL DISORDERS	93.853		ARUNA BIOMEDICAL, INC.
MEDITOLOGICAL DISONDENS	JJ.0JJ		ANDINA DIDIVILDICAL, INC.

Indented and italicized award lines indicate pass-through funding.

Identifying Number Assigned By Funder Pass-Through Entity	Total Amount Provided to Sub-Recipients	Federal Expenditures	Federal Program Total	Cluster Name	Cluster Total
WSU20014	Sub-Recipients	\$63,693	\$4,613,154	RESEARCH AND DEVELOPMENT	\$1,146,369,265
VV3020014	\$824,192	\$3,973,351	\$4,613,154	RESEARCH AND DEVELOPMENT	\$1,146,369,265
SUBAWARD NO 35490	7	\$10,900	\$1,813,502	RESEARCH AND DEVELOPMENT	\$1,146,369,265
SUBAWARD NO. 00034144		\$164,181	\$1,813,502	RESEARCH AND DEVELOPMENT	\$1,146,369,265
A035610		\$92,025	\$1,813,502	RESEARCH AND DEVELOPMENT	\$1,146,369,265
CON010315		\$1,759	\$1,813,502	RESEARCH AND DEVELOPMENT	\$1,146,369,265
63828383-42		\$25,783	\$1,813,502	RESEARCH AND DEVELOPMENT	\$1,146,369,265
CON012642		\$345,282	\$1,813,502	RESEARCH AND DEVELOPMENT	\$1,146,369,265
CON012644		\$60,932	\$1,813,502	RESEARCH AND DEVELOPMENT	\$1,146,369,265
PROTOCOL BMT CTN1506- 2215-0304		\$763	\$1,813,502	RESEARCH AND DEVELOPMENT	\$1,146,369,265
	\$44,276	\$1,111,877	\$1,813,502	RESEARCH AND DEVELOPMENT	\$1,146,369,265
2(GG014632-01)		\$51,274	\$2,259,245	RESEARCH AND DEVELOPMENT	\$1,146,369,265
SUB0000252		\$83,607	\$2,259,245	RESEARCH AND DEVELOPMENT	\$1,146,369,265
	\$8,971	\$2,124,364	\$2,259,245	RESEARCH AND DEVELOPMENT	\$1,146,369,265
CON010461		-\$777	\$15,393,748	N/A	\$0
700000244		-\$1	\$15,393,748	RESEARCH AND DEVELOPMENT	\$1,146,369,265
#T663443		\$124,163	\$15,393,748	RESEARCH AND DEVELOPMENT	\$1,146,369,265
A054794		\$12,332	\$15,393,748	RESEARCH AND DEVELOPMENT	\$1,146,369,265
T701369		\$23,436	\$15,393,748	RESEARCH AND DEVELOPMENT	\$1,146,369,265
T701372		\$12,447	\$15,393,748	RESEARCH AND DEVELOPMENT	\$1,146,369,265
R41DK121553		\$47,746	\$15,393,748	RESEARCH AND DEVELOPMENT	\$1,146,369,265
AWD00011281		\$74,263	\$15,393,748	RESEARCH AND DEVELOPMENT	\$1,146,369,265
GEO-235217/PO#65641111		\$8,373	\$15,393,748	RESEARCH AND DEVELOPMENT	\$1,146,369,265
SUBAWARD #M2001963		\$2,376	\$15,393,748	RESEARCH AND DEVELOPMENT	\$1,146,369,265
DKNET COORDINATING UNIT: AN INFORMATION NETWORK FOR FAIR RESCS					
& DATA		\$242,408	\$15,393,748	RESEARCH AND DEVELOPMENT	\$1,146,369,265
CON007686		\$68,098	\$15,393,748	RESEARCH AND DEVELOPMENT	\$1,146,369,265
CON011270		\$12,170	\$15,393,748	RESEARCH AND DEVELOPMENT	\$1,146,369,265
SUB AWARD # 5111860		\$210,055	\$15,393,748	RESEARCH AND DEVELOPMENT	\$1,146,369,265
SUBAWARD 5113996		\$11,954	\$15,393,748	RESEARCH AND DEVELOPMENT	\$1,146,369,265
SUBAWARD NO. 5112092		\$26,383	\$15,393,748	RESEARCH AND DEVELOPMENT	\$1,146,369,265
SUBAWARD 6163-1050-00-E		\$472,935	\$15,393,748	RESEARCH AND DEVELOPMENT	\$1,146,369,265
SUBAWARD NO: 6163-1042 TEDDY UC4-4		-\$7,301	\$15,393,748	RESEARCH AND DEVELOPMENT	\$1,146,369,265
1004050002		\$24,009	\$15,393,748	RESEARCH AND DEVELOPMENT	\$1,146,369,265
10040500-32		\$22,084	\$15,393,748	RESEARCH AND DEVELOPMENT	\$1,146,369,265
	\$4,262,874	\$14,006,595	\$15,393,748	RESEARCH AND DEVELOPMENT	\$1,146,369,265
CON012269		\$238,469	\$12,462,398	RESEARCH AND DEVELOPMENT	\$1,146,369,265
AWD00007783		-\$11,175	\$12,462,398	RESEARCH AND DEVELOPMENT	\$1,146,369,265

Federal Awarding Agency/Program Title	Federal CFDA Number	Additional Award Identification (Optional)	Name of Funder Pass-Through Entity
EXTRAMURAL RESEARCH PROGRAMS IN THE NEUROSCIENCES AND	runner	(Optional)	Entity
NEUROLOGICAL DISORDERS	93.853		CASE WESTERN RESERVE UNIVERSITY
EXTRAMURAL RESEARCH PROGRAMS IN THE NEUROSCIENCES AND	33.033		CASE WESTERIA RESERVE ON VERSITI
NEUROLOGICAL DISORDERS	93.853		DUKE UNIVERSITY
	93.033		DOKE UNIVERSITY
EXTRAMURAL RESEARCH PROGRAMS IN THE NEUROSCIENCES AND	02.052		FAMASC CORRODATION
NEUROLOGICAL DISORDERS	93.853		EMMES CORPORATION
EXTRAMURAL RESEARCH PROGRAMS IN THE NEUROSCIENCES AND	02.052		EN AGRIVA HAVIVERGITIV
NEUROLOGICAL DISORDERS	93.853		EMORY UNIVERSITY
EXTRAMURAL RESEARCH PROGRAMS IN THE NEUROSCIENCES AND			
NEUROLOGICAL DISORDERS	93.853		EMORY UNIVERSITY
EXTRAMURAL RESEARCH PROGRAMS IN THE NEUROSCIENCES AND			
NEUROLOGICAL DISORDERS	93.853		EMORY UNIVERSITY
EXTRAMURAL RESEARCH PROGRAMS IN THE NEUROSCIENCES AND			
NEUROLOGICAL DISORDERS	93.853		EMORY UNIVERSITY
EXTRAMURAL RESEARCH PROGRAMS IN THE NEUROSCIENCES AND			ICAHN SCHOOL OF MEDICINE AT
NEUROLOGICAL DISORDERS	93.853		MOUNT SINAI
			KENNESAW STATE UNIVERSITY
EXTRAMURAL RESEARCH PROGRAMS IN THE NEUROSCIENCES AND			RESEARCH AND SERVICE
NEUROLOGICAL DISORDERS	93.853		FOUNDATION
EXTRAMURAL RESEARCH PROGRAMS IN THE NEUROSCIENCES AND			MASSACHUSETTS GENERAL
NEUROLOGICAL DISORDERS	93.853		HOSPITAL
EXTRAMURAL RESEARCH PROGRAMS IN THE NEUROSCIENCES AND	33.033		MASSACHUSETTS INSTITUTE OF
NEUROLOGICAL DISORDERS	93.853		TECHNOLOGY
	33.633		
EXTRAMURAL RESEARCH PROGRAMS IN THE NEUROSCIENCES AND	02.052		MEDICAL UNIVERSITY OF SOUTH
NEUROLOGICAL DISORDERS	93.853		CAROLINA
EXTRAMURAL RESEARCH PROGRAMS IN THE NEUROSCIENCES AND			MEDICAL UNIVERSITY OF SOUTH
NEUROLOGICAL DISORDERS	93.853		CAROLINA
EXTRAMURAL RESEARCH PROGRAMS IN THE NEUROSCIENCES AND			MEDICAL UNIVERSITY OF SOUTH
NEUROLOGICAL DISORDERS	93.853		CAROLINA
EXTRAMURAL RESEARCH PROGRAMS IN THE NEUROSCIENCES AND			
NEUROLOGICAL DISORDERS	93.853		MERCER UNIVERSITY
EXTRAMURAL RESEARCH PROGRAMS IN THE NEUROSCIENCES AND			OREGON HEALTH AND SCIENCE
NEUROLOGICAL DISORDERS	93.853		UNIVERSITY
EXTRAMURAL RESEARCH PROGRAMS IN THE NEUROSCIENCES AND			
NEUROLOGICAL DISORDERS	93.853		STANFORD UNIVERSITY
EXTRAMURAL RESEARCH PROGRAMS IN THE NEUROSCIENCES AND			
NEUROLOGICAL DISORDERS	93.853		UNIVERSITY OF CALIFORNIA
EXTRAMURAL RESEARCH PROGRAMS IN THE NEUROSCIENCES AND			
NEUROLOGICAL DISORDERS	93.853		UNIVERSITY OF CALIFORNIA
EXTRAMURAL RESEARCH PROGRAMS IN THE NEUROSCIENCES AND	30.000		UNIVERSITY OF CALIFORNIA, SAN
NEUROLOGICAL DISORDERS	93.853		FRANCISCO
EXTRAMURAL RESEARCH PROGRAMS IN THE NEUROSCIENCES AND	93.833		THANCISCO
NEUROLOGICAL DISORDERS	02.052		LINUVERSITY OF VIRCINIA
	93.853		UNIVERSITY OF VIRGINIA
EXTRAMURAL RESEARCH PROGRAMS IN THE NEUROSCIENCES AND	02.052		LINUTED CITY OF LUD CINUA
NEUROLOGICAL DISORDERS	93.853		UNIVERSITY OF VIRGINIA
EXTRAMURAL RESEARCH PROGRAMS IN THE NEUROSCIENCES AND			
NEUROLOGICAL DISORDERS	93.853		
			UNIVERSITY OF HOUSTON-CLEAR
ALLERGY AND INFECTIOUS DISEASES RESEARCH	93.855		LAKE
ALLERGY AND INFECTIOUS DISEASES RESEARCH	93.855		UNIVERSITY OF NORTH CAROLINA
ALLERGY AND INFECTIOUS DISEASES RESEARCH	93.855		BOSTON UNIVERSITY
ALLERGY AND INFECTIOUS DISEASES RESEARCH	93.855		BOSTON UNIVERSITY
ALLERGY AND INFECTIOUS DISEASES RESEARCH	93.855		BRIGHAM AND WOMEN'S HOSPITAL
ALLERGY AND INFECTIOUS DISEASES RESEARCH	93.855		CAMELLIX, LLC
			,
ALLERGY AND INFECTIOUS DISEASES RESEARCH	93.855		CASE WESTERN RESERVE UNIVERSITY
ALLERGY AND INFECTIOUS DISEASES RESEARCH	93.855		DUKE UNIVERSITY
ALLERGY AND INFECTIOUS DISEASES RESEARCH	93.855		DUKE UNIVERSITY
ALLERGY AND INFECTIOUS DISEASES RESEARCH	93.855		DUKE UNIVERSITY
ALLERGY AND INFECTIOUS DISEASES RESEARCH	93.855		EMORY UNIVERSITY
ALLERGY AND INFECTIOUS DISEASES RESEARCH	93.855		EMORY UNIVERSITY
ALLERGY AND INFECTIOUS DISEASES RESEARCH	93.855		EMORY UNIVERSITY
ALLERGY AND INFECTIOUS DISEASES RESEARCH	93.855		EMORY UNIVERSITY
ALLERGY AND INFECTIOUS DISEASES RESEARCH	93.855		EMORY UNIVERSITY

Indented and italicized award lines indicate pass-through funding.

Identifying Number Assigned By Funder Pass-Through Entity	Total Amount Provided to Sub-Recipients	Federal Expenditures	Federal Program Total	Cluster Name	Cluster Total
SUBAWARD NO RES513170		\$134,549	\$12,462,398	RESEARCH AND DEVELOPMENT	\$1,146,369,265
CON013118		\$11,429	\$12,462,398	RESEARCH AND DEVELOPMENT	\$1,146,369,265
POINT STUDY		\$3,129	\$12,462,398	RESEARCH AND DEVELOPMENT	\$1,146,369,265
A186959		\$286,558	\$12,462,398	RESEARCH AND DEVELOPMENT	\$1,146,369,265
A204324		\$208,154	\$12,462,398	RESEARCH AND DEVELOPMENT	\$1,146,369,265
A308633		\$156,496	\$12,462,398	RESEARCH AND DEVELOPMENT	\$1,146,369,265
T990238		\$533	\$12,462,398	RESEARCH AND DEVELOPMENT	\$1,146,369,265
0255-A441-4609		\$254,167	\$12,462,398	RESEARCH AND DEVELOPMENT	\$1,146,369,265
1R15NS100632-01		\$138,142	\$12,462,398	RESEARCH AND DEVELOPMENT	\$1,146,369,265
232958		\$16,472	\$12,462,398	RESEARCH AND DEVELOPMENT	\$1,146,369,265
#64620		\$276,268	\$12,462,398	RESEARCH AND DEVELOPMENT	\$1,146,369,265
A00-4016-S002		\$170,482	\$12,462,398	RESEARCH AND DEVELOPMENT	\$1,146,369,265
SUB AWARD #: A00-4016- S001 PO#:363594		\$25,718	\$12,462,398	RESEARCH AND DEVELOPMENT	\$1,146,369,265
SUB AWARD #: MUSC18-107- 8D574		\$9,015	\$12,462,398	RESEARCH AND DEVELOPMENT	\$1,146,369,265
UGA-420740		\$26,276	\$12,462,398	RESEARCH AND DEVELOPMENT	\$1,146,369,265
SUBAWARD 1013756_AUGUSTA		\$98,513	\$12,462,398	RESEARCH AND DEVELOPMENT	\$1,146,369,265
SUB #61854954-125439		\$10,145	\$12,462,398	RESEARCH AND DEVELOPMENT	\$1,146,369,265
8936		\$49,031	\$12,462,398	RESEARCH AND DEVELOPMENT	\$1,146,369,265
8937		\$36,515	\$12,462,398	RESEARCH AND DEVELOPMENT	\$1,146,369,265
SUB 8445 (U54 NS065705)		\$14,493	\$12,462,398	RESEARCH AND DEVELOPMENT	\$1,146,369,265
CON010330		\$32,453	\$12,462,398	RESEARCH AND DEVELOPMENT	\$1,146,369,265
SUB: 10253-155959		\$35,729	\$12,462,398	RESEARCH AND DEVELOPMENT	\$1,146,369,265
	\$866,674	\$10,240,837	\$12,462,398	RESEARCH AND DEVELOPMENT	\$1,146,369,265
SP00013235		\$48,848	\$30,479,187	N/A	\$0
CON009497		-\$30	\$30,479,187	N/A	\$0
#-4500002698		\$72,992	\$30,479,187	RESEARCH AND DEVELOPMENT	\$1,146,369,265
4500002639		\$135,056	\$30,479,187	RESEARCH AND DEVELOPMENT	\$1,146,369,265
REPRIEVE TRIAL (A5332)		-\$1,957	\$30,479,187	RESEARCH AND DEVELOPMENT	\$1,146,369,265
SUBAWARD # 33371-1		\$203,804	\$30,479,187	RESEARCH AND DEVELOPMENT	\$1,146,369,265
RES514756		\$105,667	\$30,479,187	RESEARCH AND DEVELOPMENT	\$1,146,369,265
#2037820		\$23,572	\$30,479,187	RESEARCH AND DEVELOPMENT	\$1,146,369,265
7136 (EVADE)		-\$1,695	\$30,479,187	RESEARCH AND DEVELOPMENT	\$1,146,369,265
7136 (SAATELLITE)		-\$2,608	\$30,479,187	RESEARCH AND DEVELOPMENT	\$1,146,369,265
A007606		\$8,976	\$30,479,187	RESEARCH AND DEVELOPMENT	\$1,146,369,265
A016182		-\$36,286	\$30,479,187	RESEARCH AND DEVELOPMENT	\$1,146,369,265
A085091		\$91,787	\$30,479,187	RESEARCH AND DEVELOPMENT	\$1,146,369,265
A102176		\$65,060	\$30,479,187	RESEARCH AND DEVELOPMENT	\$1,146,369,265
A175705		\$74,974	\$30,479,187	RESEARCH AND DEVELOPMENT	\$1,146,369,265

	Federal CFDA	Additional Award Identification	Name of Funder Pass-Through
Federal Awarding Agency/Program Title	Number	(Optional)	Entity
ALLERGY AND INFECTIOUS DISEASES RESEARCH	93.855	. , , ,	EMORY UNIVERSITY
ALLERGY AND INFECTIOUS DISEASES RESEARCH	93.855		EMORY UNIVERSITY
ALLERGY AND INFECTIOUS DISEASES RESEARCH	93.855		EMORY UNIVERSITY
ALLERGY AND INFECTIOUS DISEASES RESEARCH	93.855		EMORY UNIVERSITY
ALLERGY AND INFECTIOUS DISEASES RESEARCH	93.855		EMORY UNIVERSITY
ALLERGY AND INFECTIOUS DISEASES RESEARCH	93.855		EMORY UNIVERSITY
ALLERGY AND INFECTIOUS DISEASES RESEARCH	93.855		EMORY UNIVERSITY
ALLERGY AND INFECTIOUS DISEASES RESEARCH	93.855		EMORY UNIVERSITY
ALLERGY AND INFECTIOUS DISEASES RESEARCH	93.855		EPIVAX, INC.
ALLERGY AND INFECTIOUS DISEASES RESEARCH	93.855		GEORGE WASHINGTON UNIVERSITY
ALLERGY AND INFECTIOUS DISEASES RESEARCH	93.855		GEORGE WASHINGTON UNIVERSITY GEORGIA SOUTHERN UNIVERSITY
	00.055		RESEARCH AND SERVICE
ALLERGY AND INFECTIOUS DISEASES RESEARCH	93.855		FOUNDATION, INC.
ALLERGY AND INFECTIOUS DISEASES RESEARCH	93.855		HEALTH RESEARCH, INC.
ALLERGY AND INFECTIOUS DISEASES RESEARCH	93.855		HENRY FORD HEALTH SYSTEM
ALLERGY AND INFECTIOUS DISEASES RESEARCH	93.855		MICROBIOTIX, INC.
ALLERGY AND INFECTIOUS DISEASES RESEARCH	93.855		MICROBIOTIX, INC.
ALLERGY AND INFECTIOUS DISEASES RESEARCH	93.855		NEW YORK UNIVERSITY
ALLERGY AND INFECTIOUS DISEASES RESEARCH	93.855		NORTHEASTERN UNIVERSITY
ALLERGY AND INFECTIOUS DISEASES RESEARCH	93.855		NORTHEASTERN UNIVERSITY
ALLERGY AND INFECTIOUS DISEASES RESEARCH	93.855		NXT BIOLOGICS, INC.
ALLERGY AND INFECTIOUS DISEASES RESEARCH	93.855		ROSS UNIVERSITY
ALLERGY AND INFECTIOUS DISEASES RESEARCH	93.855		STANFORD UNIVERSITY
ALLERGY AND INFECTIOUS DISEASES RESEARCH	93.855		TEXAS A&M UNIVERSITY
			THE LUNDQUIST INSTITUTE FOR
ALLERGY AND INFECTIOUS DISEASES RESEARCH	93.855		BIOMEDICAL INNOVATION
ALLED CV AND INTEGTIOUS DISEASES DESEADOU	02.055		THE RESEARCH FOUNDATION FOR THE STATE UNIVERSITY OF NEW
ALLERGY AND INFECTIOUS DISEASES RESEARCH	93.855		YORK
ALLED CV AND INFECTIOUS DISC ASSES DESCARCE	02.055		THE RESEARCH FOUNDATION FOR THE STATE UNIVERSITY OF NEW
ALLERGY AND INFECTIOUS DISEASES RESEARCH	93.855		YORK
			THE RESEARCH FOUNDATION FOR THE STATE UNIVERSITY OF NEW
ALLERGY AND INFECTIOUS DISEASES RESEARCH	93.855		YORK
ALLERGY AND INFECTIOUS DISEASES RESEARCH	93.855		THE SCRIPPS RESEARCH INSTITUTE
ALLERGY AND INFECTIOUS DISEASES RESEARCH	93.855		THE SCRIPPS RESEARCH INSTITUTE
ALLERGY AND INFECTIOUS DISEASES RESEARCH	93.855		THOMAS JEFFERSON UNIVERSITY
ALLERGY AND INFECTIOUS DISEASES RESEARCH	93.855		THOMAS JEFFERSON UNIVERSITY
ALLERGY AND INFECTIOUS DISEASES RESEARCH	93.855		TRELLIS BIOSCIENCE
ALLERGY AND INFECTIOUS DISEASES RESEARCH	93.855		UNIVERSITY OF ALABAMA AT BIRMINGHAM
			UNIVERSITY OF ALABAMA AT
ALLERGY AND INFECTIOUS DISEASES RESEARCH	93.855		BIRMINGHAM
ALLERGY AND INFECTIOUS DISEASES RESEARCH	93.855		UNIVERSITY OF ARIZONA
ALLERGY AND INFECTIOUS DISEASES RESEARCH	93.855		UNIVERSITY OF CALIFORNIA
			UNIVERSITY OF HOUSTON-CLEAR
ALLERGY AND INFECTIOUS DISEASES RESEARCH	93.855		LAKE
ALLERGY AND INFECTIOUS DISEASES RESEARCH	93.855		UNIVERSITY OF IOWA
ALLERGY AND INFECTIOUS DISEASES RESEARCH	93.855		UNIVERSITY OF IOWA
ALLERGY AND INFECTIOUS DISEASES RESEARCH	93.855		UNIVERSITY OF IOWA
ALLERGY AND INFECTIOUS DISEASES RESEARCH	93.855		UNIVERSITY OF LOUISIANA AT LAFAYETTE
			UNIVERSITY OF LOUISIANA AT
ALLERGY AND INFECTIOUS DISEASES RESEARCH	93.855		LAFAYETTE
ALLERGY AND INFECTIOUS DISEASES RESEARCH	93.855		UNIVERSITY OF LOUISVILLE
ALLERGY AND INFECTIOUS DISEASES RESEARCH	93.855		UNIVERSITY OF MICHIGAN
ALLERGY AND INFECTIOUS DISEASES RESEARCH	93.855		UNIVERSITY OF MINNESOTA
ALLERGY AND INFECTIOUS DISEASES RESEARCH	93.855		UNIVERSITY OF MINNESOTA
ALLERGY AND INFECTIOUS DISEASES RESEARCH ALLERGY AND INFECTIOUS DISEASES RESEARCH			UNIVERSITY OF PENNSYLVANIA
	93.855		
ALLERGY AND INFECTIOUS DISEASES RESEARCH	93.855		UNIVERSITY OF PENNSYLVANIA
ALLERGY AND INFECTIOUS DISEASES RESEARCH	93.855		UNIVERSITY OF PENNSYLVANIA

Indented and italicized award lines indicate pass-through funding.

Identifying Number Assigned By Funder Pass-Through	Total Amount Provided to	Federal	Federal Program	Cluster	Cluster
Entity	Sub-Recipients	Expenditures	Total	Name	Total
A237526	•	\$44,008	\$30,479,187	RESEARCH AND DEVELOPMENT	\$1,146,369,265
AGREEMENT DTD 8/30/19		\$24,825	\$30,479,187	RESEARCH AND DEVELOPMENT	\$1,146,369,265
CON012474		\$10,410	\$30,479,187	RESEARCH AND DEVELOPMENT	\$1,146,369,265
T365272, A122881		\$74,899	\$30,479,187	RESEARCH AND DEVELOPMENT	\$1,146,369,265
T715255		\$101,862	\$30,479,187	RESEARCH AND DEVELOPMENT	\$1,146,369,265
T939590		\$82,102	\$30,479,187	RESEARCH AND DEVELOPMENT	\$1,146,369,265
T966688		\$95,037	\$30,479,187	RESEARCH AND DEVELOPMENT	\$1,146,369,265
T970397		\$390,412	\$30,479,187	RESEARCH AND DEVELOPMENT	\$1,146,369,265
ROSS		\$564,798	\$30,479,187	RESEARCH AND DEVELOPMENT	\$1,146,369,265
CON008860		\$3,478	\$30,479,187	RESEARCH AND DEVELOPMENT	\$1,146,369,265
CON011131		\$385,818	\$30,479,187	RESEARCH AND DEVELOPMENT	\$1,146,369,265
63828383-43		\$7,771	\$30,479,187	RESEARCH AND DEVELOPMENT	\$1,146,369,265
313-01		\$127,824	\$30,479,187	RESEARCH AND DEVELOPMENT	\$1,146,369,265
SUBAWARD B23829AURI		\$44,318	\$30,479,187	RESEARCH AND DEVELOPMENT	\$1,146,369,265
CON009022		\$7,725	\$30,479,187	RESEARCH AND DEVELOPMENT	\$1,146,369,265
CON009947		\$87,485	\$30,479,187	RESEARCH AND DEVELOPMENT	\$1,146,369,265
F8802-12		\$191	\$30,479,187	RESEARCH AND DEVELOPMENT	\$1,146,369,265
50049178050		\$404,568	\$30,479,187	RESEARCH AND DEVELOPMENT	\$1,146,369,265
50065378050		\$280,948	\$30,479,187	RESEARCH AND DEVELOPMENT	\$1,146,369,265
RNXTB0001160401		\$12,173	\$30,479,187	RESEARCH AND DEVELOPMENT	\$1,146,369,265
12162016		\$11,850	\$30,479,187	RESEARCH AND DEVELOPMENT	\$1,146,369,265
61989439-131451		\$199,829	\$30,479,187	RESEARCH AND DEVELOPMENT	\$1,146,369,265
M1802379		\$16,502	\$30,479,187	RESEARCH AND DEVELOPMENT	\$1,146,369,265
30636UG		\$39,475	\$30,479,187	RESEARCH AND DEVELOPMENT	\$1,146,369,265
R1061806		\$45,930	\$30,479,187	RESEARCH AND DEVELOPMENT	\$1,146,369,265
R1215574		\$29,024	\$30,479,187	RESEARCH AND DEVELOPMENT	\$1,146,369,265
DDEALWOOO1100101		ć220.4 <i>0</i> 0	¢20,470,407	DECEARCH AND DEVELOPMENT	Ć1 14C 2CO 2CE
RRFNY0001100101 5-53830		\$229,168	\$30,479,187	RESEARCH AND DEVELOPMENT RESEARCH AND DEVELOPMENT	\$1,146,369,265
700000308		\$263,811 \$156,998	\$30,479,187	RESEARCH AND DEVELOPMENT	\$1,146,369,265 \$1,146,369,265
CON007819		\$56,052	\$30,479,187 \$30,479,187	RESEARCH AND DEVELOPMENT	\$1,146,369,265
CON007813 CON010953		\$54,750	\$30,479,187	RESEARCH AND DEVELOPMENT	\$1,146,369,265
RTREL0001159001		\$454	\$30,479,187	RESEARCH AND DEVELOPMENT	\$1,146,369,265
000521058-001		\$79,493	\$30,479,187	RESEARCH AND DEVELOPMENT	\$1,146,369,265
000521324-002		\$70,971	\$30,479,187	RESEARCH AND DEVELOPMENT	\$1,146,369,265
409281		\$17,378	\$30,479,187	RESEARCH AND DEVELOPMENT	\$1,146,369,265
RUCSC0001124801		\$144,730	\$30,479,187	RESEARCH AND DEVELOPMENT	\$1,146,369,265
SP00013235		\$41,420	\$30,479,187	RESEARCH AND DEVELOPMENT	\$1,146,369,265
S0061901		\$11,401	\$30,479,187	RESEARCH AND DEVELOPMENT	\$1,146,369,265
S01421-01		\$25,035	\$30,479,187	RESEARCH AND DEVELOPMENT	\$1,146,369,265
S01492-01		\$2,066	\$30,479,187	RESEARCH AND DEVELOPMENT	\$1,146,369,265
3301361		\$173,894	\$30,479,187	RESEARCH AND DEVELOPMENT	\$1,146,369,265
87100-01		\$286,258	\$30,479,187	RESEARCH AND DEVELOPMENT	\$1,146,369,265
ULRF-17-0481-01		\$106,336	\$30,479,187	RESEARCH AND DEVELOPMENT	\$1,146,369,265
3004744318		\$83,145	\$30,479,187	RESEARCH AND DEVELOPMENT	\$1,146,369,265
FLU 006 IVIG/GENOMICS					
004		-\$5,205	\$30,479,187	RESEARCH AND DEVELOPMENT	\$1,146,369,265
N007031402		\$14,345	\$30,479,187	RESEARCH AND DEVELOPMENT	\$1,146,369,265
576610		\$168,766	\$30,479,187	RESEARCH AND DEVELOPMENT	\$1,146,369,265
CON010430		\$22,778	\$30,479,187	RESEARCH AND DEVELOPMENT	\$1,146,369,265
CON011900		\$218,807	\$30,479,187	RESEARCH AND DEVELOPMENT	\$1,146,369,265

	Federal CFDA	Additional Award Identification	Name of Funder Pass-Through
Federal Awarding Agency/Program Title	Number	(Optional)	Entity
ALLERGY AND INFECTIOUS DISEASES RESEARCH	93.855		UNIVERSITY OF PENNSYLVANIA
ALLERGY AND INFECTIOUS DISEASES RESEARCH	93.855		UNIVERSITY OF PITTSBURGH
ALLERGY AND INFECTIOUS DISEASES RESEARCH	93.855		UNIVERSITY OF RHODE ISLAND
ALLERGY AND INFECTIOUS DISEASES RESEARCH	93.855		UNIVERSITY OF RHODE ISLAND
ALLERGY AND INFECTIOUS DISEASES RESEARCH	93.855		UNIVERSITY OF TEXAS AT AUSTIN
ALLERGY AND INFECTIOUS DISEASES RESEARCH	93.855		VAXNEWMO VIRGINIA COMMONWEALTH
ALLERGY AND INFECTIOUS DISEASES RESEARCH	93.855		UNIVERSITY
ALLERGY AND INFECTIOUS DISEASES RESEARCH	93.855		WASHINGTON STATE UNIVERSITY
LERGY AND INFECTIOUS DISEASES RESEARCH	93.855		
MICROBIOLOGY AND INFECTIOUS DISEASES RESEARCH	93.856		EMORY UNIVERSITY
NATIONAL COLLABORATION TO SUPPORT HEALTH, WELLNESS AND			NATIONAL NETWORK OF PUBLIC
ACADEMIC SUCCESS OF SCHOOL-AGE CHILDREN	93.858		HEALTH INSTITUTES
			NATIONAL NETWORK OF PUBLIC
BIOMEDICAL RESEARCH AND RESEARCH TRAINING	93.859		HEALTH INSTITUTES
OMEDICAL RESEARCH AND RESEARCH TRAINING	93.859		
BIOMEDICAL RESEARCH AND RESEARCH TRAINING	93.859		BOSTON UNIVERSITY
BIOMEDICAL RESEARCH AND RESEARCH TRAINING	93.859		EMORY UNIVERSITY
BIOMEDICAL RESEARCH AND RESEARCH TRAINING	93.859		EMORY UNIVERSITY
BIOMEDICAL RESEARCH AND RESEARCH TRAINING	93.859		EMORY UNIVERSITY
BIOMEDICAL RESEARCH AND RESEARCH TRAINING	93.859		EMORY UNIVERSITY
BIOMEDICAL RESEARCH AND RESEARCH TRAINING	93.859		EMORY UNIVERSITY
BIOMEDICAL RESEARCH AND RESEARCH TRAINING	93.859		FRED HUTCHINSON CANCER RESEARCH CENTER
			FRED HUTCHINSON CANCER
BIOMEDICAL RESEARCH AND RESEARCH TRAINING	93.859		RESEARCH CENTER
BIOMEDICAL RESEARCH AND RESEARCH TRAINING	93.859		GEORGETOWN UNIVERSITY
BIOMEDICAL RESEARCH AND RESEARCH TRAINING	93.859		HARVARD UNIVERSITY
BIOMEDICAL RESEARCH AND RESEARCH TRAINING	93.859		HARVARD UNIVERSITY
BIOMEDICAL RESEARCH AND RESEARCH TRAINING	93.859		JOHNS HOPKINS UNIVERSITY
BIOMEDICAL RESEARCH AND RESEARCH TRAINING	93.859		KENNESAW STATE UNIVERSITY RESEARCH AND SERVICE FOUNDATION
BIOMEDICAL RESEARCH AND RESEARCH TRAINING	93.859		KENNESAW STATE UNIVERSITY RESEARCH AND SERVICE FOUNDATION
BIOMEDICAL RESEARCH AND RESEARCH THAINING	33.033		KENNESAW STATE UNIVERSITY RESEARCH AND SERVICE
BIOMEDICAL RESEARCH AND RESEARCH TRAINING	93.859		FOUNDATION
			KENNESAW STATE UNIVERSITY RESEARCH AND SERVICE
BIOMEDICAL RESEARCH AND RESEARCH TRAINING	93.859		FOUNDATION
			KENNESAW STATE UNIVERSITY
BIOMEDICAL RESEARCH AND RESEARCH TRAINING	93.859		RESEARCH AND SERVICE FOUNDATION
BIOWILDICAL RESEARCH AND RESEARCH TRAINING	93.839		KENNESAW STATE UNIVERSITY
			RESEARCH AND SERVICE
BIOMEDICAL RESEARCH AND RESEARCH TRAINING	93.859		FOUNDATION KENNESAW STATE UNIVERSITY
			RESEARCH AND SERVICE
BIOMEDICAL RESEARCH AND RESEARCH TRAINING	93.859		FOUNDATION
BIOMEDICAL RESEARCH AND RESEARCH TRAINING	93.859		NEW YORK UNIVERSITY
BIOMEDICAL RESEARCH AND RESEARCH TRAINING	93.859		PENNSYLVANIA STATE UNIVERSIT
BIOMEDICAL RESEARCH AND RESEARCH TRAINING	93.859		THE SCRIPPS RESEARCH INSTITUT
BIOMEDICAL RESEARCH AND RESEARCH TRAINING  BIOMEDICAL RESEARCH AND RESEARCH TRAINING	93.859		UNIVERSITY OF ALASKA
BIOMEDICAL RESEARCH AND RESEARCH TRAINING	93.859		UNIVERSITY OF MISSISSIPPI
BIOMEDICAL RESEARCH AND RESEARCH TRAINING	93.859		UNIVERSITY OF SAN FRANCISCO
DIGHTEDICAL RESEARCH AND RESEARCH TRAHING	J3.033		UNIVERSITY OF TEXAS MD
BIOMEDICAL RESEARCH AND RESEARCH TRAINING	93.859		ANDERSON CANCER
DIOMEDICAL DECEADOLIAND DECEADOLIA TO ANNIAGO	02.050		UNIVERSITY OF WISCONSIN -
BIOMEDICAL RESEARCH AND RESEARCH TRAINING	93.859		MADISON
BIOMEDICAL RESEARCH AND RESEARCH TRAINING	93.859		VIAMUNE, INC.
BIOMEDICAL RESEARCH AND RESEARCH TRAINING	93.859		YALE UNIVERSITY

Indented and italicized award lines indicate pass-through funding.

Identifying Number Assigned By Funder Pass-Through	Total Amount Provided to	Federal	Federal Program	Cluster	Cluster
Entity	Sub-Recipients	Expenditures	Total	Name	Total
CON012890		\$34,825	\$30,479,187	RESEARCH AND DEVELOPMENT	\$1,146,369,265
AWD00000201 (132514-1)		\$13,041	\$30,479,187	RESEARCH AND DEVELOPMENT	\$1,146,369,265
CON010045		\$36,512	\$30,479,187	RESEARCH AND DEVELOPMENT	\$1,146,369,265
CON013767		\$327	\$30,479,187	RESEARCH AND DEVELOPMENT	\$1,146,369,265
UTA16000613 RVXXX0001029101		\$21,378 \$144,678	\$30,479,187	RESEARCH AND DEVELOPMENT RESEARCH AND DEVELOPMENT	\$1,146,369,265
		, ,	\$30,479,187		\$1,146,369,265
CON012679		\$13,269	\$30,479,187	RESEARCH AND DEVELOPMENT	\$1,146,369,265
CON008509		\$181,679	\$30,479,187	RESEARCH AND DEVELOPMENT	\$1,146,369,265
	\$6,025,323	\$23,929,205	\$30,479,187	RESEARCH AND DEVELOPMENT	\$1,146,369,265
A295128		\$14,570	\$14,570	RESEARCH AND DEVELOPMENT	\$1,146,369,265
CON013324		\$11,818	\$11,818	N/A	\$0
CON012796		\$4,000	\$26,037,443	N/A	\$0
		\$179,710	\$26,037,443	N/A	\$0
4500003365		\$45,599	\$26,037,443	RESEARCH AND DEVELOPMENT	\$1,146,369,265
A003475		\$25,786	\$26,037,443	RESEARCH AND DEVELOPMENT	\$1,146,369,265
A019860		\$387	\$26,037,443	RESEARCH AND DEVELOPMENT	\$1,146,369,265
T648908 (T379665)		\$583	\$26,037,443	RESEARCH AND DEVELOPMENT	\$1,146,369,265
T648908 T379665		\$8,928	\$26,037,443	RESEARCH AND DEVELOPMENT	\$1,146,369,265
T674760		\$0	\$26,037,443	RESEARCH AND DEVELOPMENT	\$1,146,369,265
909144		-\$195	\$26,037,443	RESEARCH AND DEVELOPMENT	\$1,146,369,265
947463		\$195	\$26,037,443	RESEARCH AND DEVELOPMENT	\$1,146,369,265
AWD7772899GR205576		\$191,086	\$26,037,443	RESEARCH AND DEVELOPMENT	\$1,146,369,265
133233-5068506		\$11,254	\$26,037,443	RESEARCH AND DEVELOPMENT	\$1,146,369,265
133286-5112927		\$93,068	\$26,037,443	RESEARCH AND DEVELOPMENT	\$1,146,369,265
SUBAWARD 2004422271		\$125,081	\$26,037,443	RESEARCH AND DEVELOPMENT	\$1,146,369,265
1R01GM102336-01A1		\$849	\$26,037,443	RESEARCH AND DEVELOPMENT	\$1,146,369,265
1R15GM11063-01S1		\$28,514	\$26,037,443	RESEARCH AND DEVELOPMENT	\$1,146,369,265
1R15GM129771-01		\$158,430	\$26,037,443	RESEARCH AND DEVELOPMENT	\$1,146,369,265
5R01GM116889-02		\$48,737	\$26,037,443	RESEARCH AND DEVELOPMENT	\$1,146,369,265
5R25GM111565-02		\$205,616	\$26,037,443	RESEARCH AND DEVELOPMENT	\$1,146,369,265
R15GM110678		\$13,541	\$26,037,443	RESEARCH AND DEVELOPMENT	\$1,146,369,265
R43GM128494		\$18,085	\$26,037,443	RESEARCH AND DEVELOPMENT	\$1,146,369,265
17-A1-00-007405-01		\$102,712	\$26,037,443	RESEARCH AND DEVELOPMENT	\$1,146,369,265
S000174DHHS		\$38,781	\$26,037,443	RESEARCH AND DEVELOPMENT	\$1,146,369,265
553332		\$26,996	\$26,037,443	RESEARCH AND DEVELOPMENT	\$1,146,369,265
PO516272		\$591	\$26,037,443	RESEARCH AND DEVELOPMENT	\$1,146,369,265
1909020 CON011473		\$26,578 \$21,904	\$26,037,443 \$26,037,443	RESEARCH AND DEVELOPMENT RESEARCH AND DEVELOPMENT	\$1,146,369,265 \$1,146,369,265
3001093383		\$13,638	\$26,037,443	RESEARCH AND DEVELOPMENT	\$1,146,369,265
#856K520		\$137,682	\$26,037,443	RESEARCH AND DEVELOPMENT	\$1,146,369,265
#856K52U AWD00011586		\$137,682 \$51,195	\$26,037,443	RESEARCH AND DEVELOPMENT	\$1,146,369,265
GR107185(CON80001879)		\$105,302	\$26,037,443	RESEARCH AND DEVELOPMENT	\$1,146,369,265
	\$2,203,428	\$24,352,810	\$26,037,443	RESEARCH AND DEVELOPMENT	\$1,146,369,265

Federal Awarding Agency/Program Title	Federal CFDA Number	Additional Award Identification (Optional)	Name of Funder Pass-Through Entity
round arranging in the grain rate		(Optional)	KENNESAW STATE UNIVERSITY
CHILD HEALTH AND HUMAN DEVELOPMENT EXTRAMURAL			RESEARCH AND SERVICE
RESEARCH	93.865		FOUNDATION
CHILD HEALTH AND HUMAN DEVELOPMENT EXTRAMURAL			
RESEARCH	93.865		CLEMSON UNIVERSITY
CHILD HEALTH AND HUMAN DEVELOPMENT EXTRAMURAL RESEARCH	93.865		DREXEL UNIVERSITY
CHILD HEALTH AND HUMAN DEVELOPMENT EXTRAMURAL	33.803		DREALL GIVIVENSITY
RESEARCH	93.865		EMORY UNIVERSITY
CHILD HEALTH AND HUMAN DEVELOPMENT EXTRAMURAL			
RESEARCH	93.865		EMORY UNIVERSITY
CHILD HEALTH AND HUMAN DEVELOPMENT EXTRAMURAL			
RESEARCH	93.865		EMORY UNIVERSITY
CHILD HEALTH AND HUMAN DEVELOPMENT EXTRAMURAL RESEARCH	93.865		GEORGE WASHINGTON UNIVERSIT
RESEARCH	93.803		GEORGIA SOUTHERN UNIVERSITY
CHILD HEALTH AND HUMAN DEVELOPMENT EXTRAMURAL			RESEARCH AND SERVICE
RESEARCH	93.865		FOUNDATION, INC.
CHILD HEALTH AND HUMAN DEVELOPMENT EXTRAMURAL			MEDICAL UNIVERSITY OF SOUTH
RESEARCH	93.865		CAROLINA
CHILD HEALTH AND HUMAN DEVELOPMENT EXTRAMURAL			
RESEARCH CHILD HEALTH AND HUMAN DEVELOPMENT EXTRAMURAL	93.865		NORTHEASTERN UNIVERSITY
RESEARCH	93.865		NORTHWESTERN UNIVERSITY
CHILD HEALTH AND HUMAN DEVELOPMENT EXTRAMURAL	33,003		PENNINGTON BIOMEDICAL
RESEARCH	93.865		RESEARCH CENTER
CHILD HEALTH AND HUMAN DEVELOPMENT EXTRAMURAL			RESEARCH FOUNDATION FOR
RESEARCH	93.865		MENTAL HYGIENE, INC.
CHILD HEALTH AND HUMAN DEVELOPMENT EXTRAMURAL	02.055		LINUL/EDGLTV OF CONNECTICUE
RESEARCH CHILD HEALTH AND HUMAN DEVELOPMENT EXTRAMURAL	93.865		UNIVERSITY OF CONNECTICUT
RESEARCH	93.865		UNIVERSITY OF FLORIDA
CHILD HEALTH AND HUMAN DEVELOPMENT EXTRAMURAL	,		
RESEARCH	93.865		UNIVERSITY OF FLORIDA
CHILD HEALTH AND HUMAN DEVELOPMENT EXTRAMURAL			
RESEARCH	93.865		UNIVERSITY OF ILLINOIS
CHILD HEALTH AND HUMAN DEVELOPMENT EXTRAMURAL	02.005		LINUVERSITY OF MUSICANI
RESEARCH CHILD HEALTH AND HUMAN DEVELOPMENT EXTRAMURAL	93.865		UNIVERSITY OF MICHIGAN
RESEARCH	93.865		UNIVERSITY OF PITTSBURGH
CHILD HEALTH AND HUMAN DEVELOPMENT EXTRAMURAL			
RESEARCH	93.865		UNIVERSITY OF PITTSBURGH
CHILD HEALTH AND HUMAN DEVELOPMENT EXTRAMURAL			
RESEARCH	93.865		UNIVERSITY OF PITTSBURGH
CHILD HEALTH AND HUMAN DEVELOPMENT EXTRAMURAL RESEARCH	93.865		UNIVERSITY OF TEXAS SOUTHWESTERN MEDICAL CENTER
CHILD HEALTH AND HUMAN DEVELOPMENT EXTRAMURAL	93.803		300 I HWESTERN WEDICAL CENTER
RESEARCH	93.865		YALE UNIVERSITY
CHILD HEALTH AND HUMAN DEVELOPMENT EXTRAMURAL			
RESEARCH	93.865		YALE UNIVERSITY
CHILD HEALTH AND HUMAN DEVELOPMENT EXTRAMURAL			
RESEARCH	93.865		YALE UNIVERSITY
CHILD HEALTH AND HUMAN DEVELOPMENT EXTRAMURAL	02.065		VALE LIMINGERCITY
RESEARCH  D HEALTH AND HUMAN DEVELOPMENT EXTRAMURAL RESEARCH	93.865 93.865		YALE UNIVERSITY
AGING RESEARCH	93.866		EMORY UNIVERSITY
			KENNESAW STATE UNIVERSITY
			RESEARCH AND SERVICE
	93.866		FOUNDATION
AGING RESEARCH	33.000		
AGING RESEARCH AGING RESEARCH	93.866		ADVANCED MEDICAL ELECTRONICS
AGING RESEARCH	93.866		APPLIED UNIVERSAL DYNAMICS

Indented and italicized award lines indicate pass-through funding.

TROLIDOBY411-03   \$288.865   \$11,855,762   N/A   \$50	Identifying Number Assigned By Funder Pass-Through Entity	Total Amount Provided to Sub-Recipients	Federal Expenditures	Federal Program Total	Cluster Name	Cluster Total
CON012385   \$10,206   \$11,855,762   RESEARCH AND DEVELOPMENT   \$1,146,369,265						
CON005387 \$8,848 \$11,855,762 RESEARCH AND DEVELOPMENT \$1,146,369,265  A081027 \$52,074 \$11,855,762 RESEARCH AND DEVELOPMENT \$1,146,369,265  T096074 \$7,271 \$11,855,762 RESEARCH AND DEVELOPMENT \$1,146,369,265  CON007696 \$105,825 \$11,855,762 RESEARCH AND DEVELOPMENT \$1,146,369,265  CON007696 \$105,825 \$11,855,762 RESEARCH AND DEVELOPMENT \$1,146,369,265  CON010470 \$15,212 \$11,855,762 RESEARCH AND DEVELOPMENT \$1,146,369,265  CON010470 \$15,212 \$11,855,762 RESEARCH AND DEVELOPMENT \$1,146,369,265  CON010470 \$15,212 \$11,855,762 RESEARCH AND DEVELOPMENT \$1,146,369,265  SO064378030 \$20,521 \$11,855,762 RESEARCH AND DEVELOPMENT \$1,146,369,265  SPO02881PR010012059 \$32,224 \$11,855,762 RESEARCH AND DEVELOPMENT \$1,146,369,265  SUBAWARD NO.2010808AU- 01 \$13,454 \$11,855,762 RESEARCH AND DEVELOPMENT \$1,146,369,265  CON011175 \$44,149 \$11,855,762 RESEARCH AND DEVELOPMENT \$1,146,369,265  UFDSP00011586 \$50,802 \$11,855,762 RESEARCH AND DEVELOPMENT \$1,146,369,265  UFDSP0001263 \$5,361 \$11,855,762 RESEARCH AND DEVELOPMENT \$1,146,369,265  CON0134898 \$2,409 \$11,855,762 RESEARCH AND DEVELOPMENT \$1,146,369,265  CON0134898 \$2,409 \$11,855,762 RESEARCH AND DEVELOPMENT \$1,146,369,265  CON012523 \$8,969 \$11,855,762 RESEARCH AND DEVELOPMENT \$1,146,369,265  SP00013580 \$12,401 \$1,463,369,265  RESEARCH AND DEVELOPMENT \$1,146,369,265  RESEARCH AND DEVELOPMENT \$1,146,369,265  RESEARCH AND DEVELOPMENT \$1,146,3	7R01HD087411-03		\$280,865	\$11,855,762	N/A	\$0
A081027   \$20,074   \$11,855,762   RESEARCH AND DEVELOPMENT   \$1,146,369,265	CON012385		\$10,206	\$11,855,762	RESEARCH AND DEVELOPMENT	\$1,146,369,265
T696074	CON005387		\$8,848	\$11,855,762	RESEARCH AND DEVELOPMENT	\$1,146,369,265
T696074   \$7,271   \$11,855,762   RESEARCH AND DEVELOPMENT   \$1,146,369,265	A081027		\$20,074	\$11,855,762	RESEARCH AND DEVELOPMENT	\$1,146,369,265
CON007696 \$105,825 \$11,855,762 RESEARCH AND DEVELOPMENT \$1,146,369,265	T696074		\$7,271	\$11,855,762	RESEARCH AND DEVELOPMENT	\$1,146,369,265
CON007696 \$105,825 \$11,855,762 RESEARCH AND DEVELOPMENT \$1,146,369,265	T949806		\$1.421	\$11.855.762	RESEARCH AND DEVELOPMENT	\$1.146.369.265
63828383-44 \$5.789 \$11,855,762 RESEARCH AND DEVELOPMENT \$1,146,369,265 \$CON010470 \$15,212 \$11,855,762 RESEARCH AND DEVELOPMENT \$1,146,369,265 \$50063478050 \$20,521 \$11,855,762 RESEARCH AND DEVELOPMENT \$1,146,369,265 \$50063478050 \$22,224 \$11,855,762 RESEARCH AND DEVELOPMENT \$1,146,369,265 \$50063478050 \$10 \$13,454 \$11,855,762 RESEARCH AND DEVELOPMENT \$1,146,369,265 \$10,00000000000000000000000000000000000						
CON010470 \$15,212 \$11,855,762 RESEARCH AND DEVELOPMENT \$1,146,369,265 \$10,003478050 \$20,521 \$11,855,762 RESEARCH AND DEVELOPMENT \$1,146,369,265 \$10,00000000000000000000000000000000000	CON007696		\$105,825	\$11,855,762	RESEARCH AND DEVELOPMENT	\$1,140,309,205
\$20,521 \$11,855,762 RESEARCH AND DEVELOPMENT \$1,146,369,265 \$1,145	63828383-44		\$5,789	\$11,855,762	RESEARCH AND DEVELOPMENT	\$1,146,369,265
SPOOL2891PROJO012059   \$32,224   \$11,855,762   RESEARCH AND DEVELOPMENT   \$1,146,369,265	CON010470		\$15,212	\$11,855,762	RESEARCH AND DEVELOPMENT	\$1,146,369,265
S13,454   S11,855,762   RESEARCH AND DEVELOPMENT   S1,146,369,265	50063478050		\$20,521	\$11,855,762	RESEARCH AND DEVELOPMENT	\$1,146,369,265
\$13,454	SP0042891PROJ0012059		\$32,224	\$11,855,762	RESEARCH AND DEVELOPMENT	\$1,146,369,265
CON011175 \$44,149 \$11,855,762 RESEARCH AND DEVELOPMENT \$1,146,369,265  UFDSP00011586 \$50,802 \$11,855,762 RESEARCH AND DEVELOPMENT \$1,146,369,265  UFDSP00012163 \$6,361 \$11,855,762 RESEARCH AND DEVELOPMENT \$1,146,369,265  088509-17422 \$28,394 \$11,855,762 RESEARCH AND DEVELOPMENT \$1,146,369,265  CON013498 \$2,409 \$11,855,762 RESEARCH AND DEVELOPMENT \$1,146,369,265  0048860 1268736 \$35 \$11,855,762 RESEARCH AND DEVELOPMENT \$1,146,369,265  AWD000004431329701 \$18,155 \$11,855,762 RESEARCH AND DEVELOPMENT \$1,146,369,265  CNVA00048860(126873-9) \$13,430 \$11,855,762 RESEARCH AND DEVELOPMENT \$1,146,369,265  CNVA00048860(126873-9) \$22,138 \$11,855,762 RESEARCH AND DEVELOPMENT \$1,146,369,265  CON012523 \$8,969 \$11,855,762 RESEARCH AND DEVELOPMENT \$1,146,369,265  CON012523 \$8,969 \$11,855,762 RESEARCH AND DEVELOPMENT \$1,146,369,265  GRID1488 CON80001022 \$198,016 \$11,855,762 RESEARCH AND DEVELOPMENT \$1,146,369,265  SUB AWNARD #: M14A12034 A09569 \$2,280 \$11,855,762 RESEARCH AND DEVELOPMENT \$1,146,369,265  SUB AWNARD #: M14A12034 A10541 \$25,134 \$11,855,762 RESEARCH AND DEVELOPMENT \$1,146,369,265  SUB AWNARD #: M14A12034 A10541 \$25,134 \$11,855,762 RESEARCH AND DEVELOPMENT \$1,146,369,265  SUB AWNARD #: M14A12034 A10541 \$25,134 \$11,855,762 RESEARCH AND DEVELOPMENT \$1,146,369,265  SP00013580 \$11,426,352 N/A \$0  AMMEIONOUS \$2,394,178 \$10,884,632 \$11,855,762 RESEARCH AND DEVELOPMENT \$1,146,369,265  SP00013580 \$11,426,352 N/A \$0  AMMEIONOUS \$1,146,369,265  RAUDCO000971401 \$33,579 \$11,426,352 N/A \$0  AMMEIONOUS \$1,146,369,265  RAUDCO000991401 \$322,591 \$11,426,352 RESEARCH AND DEVELOPMENT \$1,146,369,265  RAUDCO000991401 \$322,591 \$11,426,352 RESEARCH AND DEVELOPMENT \$1,146,369,265  ASUBDO000294 \$11,426,352 RESEARCH AND DEVELOPMENT \$1,146,369,265			\$13,454	\$11,855,762	RESEARCH AND DEVELOPMENT	\$1,146,369,265
UFDSP00011586         \$50,802         \$11,855,762         RESEARCH AND DEVELOPMENT         \$1,146,369,265           UFDSP00012163         \$6,361         \$11,855,762         RESEARCH AND DEVELOPMENT         \$1,146,369,265           088509-17422         \$28,394         \$11,855,762         RESEARCH AND DEVELOPMENT         \$1,146,369,265           CON013498         \$2,409         \$11,855,762         RESEARCH AND DEVELOPMENT         \$1,146,369,265           0048860 1268736         \$35         \$11,855,762         RESEARCH AND DEVELOPMENT         \$1,146,369,265           AWD00000431329701         \$18,155         \$11,855,762         RESEARCH AND DEVELOPMENT         \$1,146,369,265           CNVA00048860(126873-9)         \$13,430         \$11,855,762         RESEARCH AND DEVELOPMENT         \$1,146,369,265           GMO190806P00000001829         \$22,138         \$11,855,762         RESEARCH AND DEVELOPMENT         \$1,146,369,265           GR101488 CON80001022         \$198,016         \$11,855,762         RESEARCH AND DEVELOPMENT         \$1,146,369,265           SUB AWARD #: M14A12034         \$2,280         \$11,855,762         RESEARCH AND DEVELOPMENT         \$1,146,369,265           SUB AWARD #: M14A12034         \$25,134         \$11,855,762         RESEARCH AND DEVELOPMENT         \$1,146,369,265           SUB AWARD #: M14A12034	25999		\$29,148	\$11,855,762	RESEARCH AND DEVELOPMENT	\$1,146,369,265
UFDSP00012163         \$6,361         \$11,855,762         RESEARCH AND DEVELOPMENT         \$1,146,369,265           088509-17422         \$28,394         \$11,855,762         RESEARCH AND DEVELOPMENT         \$1,146,369,265           CON013498         \$2,409         \$11,855,762         RESEARCH AND DEVELOPMENT         \$1,146,369,265           0048860 1268736         \$35         \$11,855,762         RESEARCH AND DEVELOPMENT         \$1,146,369,265           AWD00000431329701         \$18,155         \$11,855,762         RESEARCH AND DEVELOPMENT         \$1,146,369,265           CNVA00048860(126873-9)         \$13,430         \$11,855,762         RESEARCH AND DEVELOPMENT         \$1,146,369,265           GMO190806P0000001829         \$22,138         \$11,855,762         RESEARCH AND DEVELOPMENT         \$1,146,369,265           CON012523         \$8,969         \$11,855,762         RESEARCH AND DEVELOPMENT         \$1,146,369,265           GR101488 CON80001022         \$198,016         \$11,855,762         RESEARCH AND DEVELOPMENT         \$1,146,369,265           SUB AWARD #: M14A12034         \$2,280         \$11,855,762         RESEARCH AND DEVELOPMENT         \$1,146,369,265           SUB AWARD #: M14A12034         \$2,394,178         \$10,884,632         \$11,855,762         RESEARCH AND DEVELOPMENT         \$1,146,369,265           SP	CON011175		\$44,149	\$11,855,762	RESEARCH AND DEVELOPMENT	\$1,146,369,265
\$28,394 \$11,855,762 RESEARCH AND DEVELOPMENT \$1,146,369,265  CON013498 \$2,409 \$11,855,762 RESEARCH AND DEVELOPMENT \$1,146,369,265  0048860 1268736 \$35 \$11,855,762 RESEARCH AND DEVELOPMENT \$1,146,369,265  AWD000004431329701 \$18,155 \$11,855,762 RESEARCH AND DEVELOPMENT \$1,146,369,265  CNVA00048860(126873-9) \$13,430 \$11,855,762 RESEARCH AND DEVELOPMENT \$1,146,369,265  CNVA00048860(126873-9) \$22,138 \$11,855,762 RESEARCH AND DEVELOPMENT \$1,146,369,265  CON012523 \$8,969 \$11,855,762 RESEARCH AND DEVELOPMENT \$1,146,369,265  GR101488 CON80001022 \$198,016 \$11,855,762 RESEARCH AND DEVELOPMENT \$1,146,369,265  SUB AWARD #: M14A12034 A09569 \$2,280 \$11,855,762 RESEARCH AND DEVELOPMENT \$1,146,369,265  SUB AWARD #: M14A12034 A10541 \$25,134 \$11,855,762 RESEARCH AND DEVELOPMENT \$1,146,369,265  SUB AWARD #: M14A12034 \$2,394,178 \$10,884,632 \$11,855,762 RESEARCH AND DEVELOPMENT \$1,146,369,265  SP00013580 \$12,291 \$11,426,352 RESEARCH AND DEVELOPMENT \$1,146,369,265  RAUDCO000971401 \$332,591 \$11,426,352 RESEARCH AND DEVELOPMENT \$1,146,369,265  RAUDCO000971401 \$322,591 \$11,426,352 RESEARCH AND DEVELOPMENT \$1,146,369,265  RAUDCO000971401 \$1,146,369,265	UFDSP00011586		\$50,802	\$11,855,762	RESEARCH AND DEVELOPMENT	\$1,146,369,265
CON013498         \$2,409         \$11,855,762         RESEARCH AND DEVELOPMENT         \$1,146,369,265           0048860 1268736         \$35         \$11,855,762         RESEARCH AND DEVELOPMENT         \$1,146,369,265           AWD000004431329701         \$18,155         \$11,855,762         RESEARCH AND DEVELOPMENT         \$1,146,369,265           CNVA00048860(126873-9)         \$13,430         \$11,855,762         RESEARCH AND DEVELOPMENT         \$1,146,369,265           GMO190806P0000001829         \$22,138         \$11,855,762         RESEARCH AND DEVELOPMENT         \$1,146,369,265           CON012523         \$8,969         \$11,855,762         RESEARCH AND DEVELOPMENT         \$1,146,369,265           GR101488 CON80001022         \$198,016         \$11,855,762         RESEARCH AND DEVELOPMENT         \$1,146,369,265           SUB AWARD #: M14A12034         A09569         \$2,280         \$11,855,762         RESEARCH AND DEVELOPMENT         \$1,146,369,265           SUB AWARD #: M14A12034         \$2,394,178         \$10,884,632         \$11,855,762         RESEARCH AND DEVELOPMENT         \$1,146,369,265           SP00013580         \$10,884,632         \$11,855,762         RESEARCH AND DEVELOPMENT         \$1,146,369,265           AME17ROBOTASSIST21         \$45,340         \$11,426,352         RESEARCH AND DEVELOPMENT         \$1,146,369,265	UFDSP00012163		\$6,361	\$11,855,762	RESEARCH AND DEVELOPMENT	\$1,146,369,265
0048860 1268736         \$35         \$11,855,762         RESEARCH AND DEVELOPMENT         \$1,146,369,265           AWD000004431329701         \$18,155         \$11,855,762         RESEARCH AND DEVELOPMENT         \$1,146,369,265           CNVA00048860(126873-9)         \$13,430         \$11,855,762         RESEARCH AND DEVELOPMENT         \$1,146,369,265           GM0190806P00000001829         \$22,138         \$11,855,762         RESEARCH AND DEVELOPMENT         \$1,146,369,265           CON012523         \$8,969         \$11,855,762         RESEARCH AND DEVELOPMENT         \$1,146,369,265           GR101488 CON80001022         \$198,016         \$11,855,762         RESEARCH AND DEVELOPMENT         \$1,146,369,265           SUB AWARD #: M14A12034         \$2,280         \$11,855,762         RESEARCH AND DEVELOPMENT         \$1,146,369,265           SUB AWARD #: M14A12034         \$25,134         \$11,855,762         RESEARCH AND DEVELOPMENT         \$1,146,369,265           SUB AWARD #: M14A12034         \$23,14         \$11,855,762         RESEARCH AND DEVELOPMENT         \$1,146,369,265           SP00013580         \$2,394,178         \$10,884,632         \$11,855,762         RESEARCH AND DEVELOPMENT         \$1,146,369,265           AME17ROBOTASSIST21         \$45,340         \$11,426,352         RESEARCH AND DEVELOPMENT         \$1,146,369,265	088509-17422		\$28,394	\$11,855,762	RESEARCH AND DEVELOPMENT	\$1,146,369,265
AWD000004431329701 \$18,155 \$11,855,762 RESEARCH AND DEVELOPMENT \$1,146,369,265  CNVA00048860(126873-9) \$13,430 \$11,855,762 RESEARCH AND DEVELOPMENT \$1,146,369,265  GM0190806P00000001829 \$22,138 \$11,855,762 RESEARCH AND DEVELOPMENT \$1,146,369,265  CON012523 \$8,969 \$11,855,762 RESEARCH AND DEVELOPMENT \$1,146,369,265  GR101488 CON80001022 \$198,016 \$11,855,762 RESEARCH AND DEVELOPMENT \$1,146,369,265  SUB AWARD #: M14A12034	CON013498		\$2,409	\$11,855,762	RESEARCH AND DEVELOPMENT	\$1,146,369,265
AWD000004431329701 \$18,155 \$11,855,762 RESEARCH AND DEVELOPMENT \$1,146,369,265  CNVA00048860(126873-9) \$13,430 \$11,855,762 RESEARCH AND DEVELOPMENT \$1,146,369,265  GM0190806P00000001829 \$22,138 \$11,855,762 RESEARCH AND DEVELOPMENT \$1,146,369,265  CON012523 \$8,969 \$11,855,762 RESEARCH AND DEVELOPMENT \$1,146,369,265  GR101488 CON80001022 \$198,016 \$11,855,762 RESEARCH AND DEVELOPMENT \$1,146,369,265  SUB AWARD #: M14A12034	0048860 1268736		\$35	\$11,855,762	RESEARCH AND DEVELOPMENT	\$1,146,369,265
CNVA00048860(126873-9) \$13,430 \$11,855,762 RESEARCH AND DEVELOPMENT \$1,146,369,265  GMO190806P0000001829 \$22,138 \$11,855,762 RESEARCH AND DEVELOPMENT \$1,146,369,265  CON012523 \$8,969 \$11,855,762 RESEARCH AND DEVELOPMENT \$1,146,369,265  GR101488 CON80001022 \$198,016 \$11,855,762 RESEARCH AND DEVELOPMENT \$1,146,369,265  SUB AWARD #: M14A12034 A09569 \$2,280 \$11,855,762 RESEARCH AND DEVELOPMENT \$1,146,369,265  SUB AWARD #: M14A12034 A10541 \$25,134 \$11,855,762 RESEARCH AND DEVELOPMENT \$1,146,369,265  SP00013580 \$11,855,762 RESEARCH AND DEVELOPMENT \$1,146,369,265  SP00013580 \$11,426,352 RESEARCH AND DEVELOPMENT \$1,146,369,265  AMEITROBOTASSIST21 \$45,340 \$11,426,352 RESEARCH AND DEVELOPMENT \$1,146,369,265  RAUDC0000971401 \$332,591 \$11,426,352 RESEARCH AND DEVELOPMENT \$1,146,369,265  ASUB00000294 \$17,461 \$11,426,352 RESEARCH AND DEVELOPMENT \$1,146,369,265	AWD000004431329701		\$18 155		RESEARCH AND DEVELOPMENT	\$1 146 369 265
GMO190806P0000001829         \$22,138         \$11,855,762         RESEARCH AND DEVELOPMENT         \$1,146,369,265           CON012523         \$8,969         \$11,855,762         RESEARCH AND DEVELOPMENT         \$1,146,369,265           GR101488 CON80001022         \$198,016         \$11,855,762         RESEARCH AND DEVELOPMENT         \$1,146,369,265           SUB AWARD #: M14A12034         A09569         \$2,280         \$11,855,762         RESEARCH AND DEVELOPMENT         \$1,146,369,265           SUB AWARD #: M14A12034         \$25,134         \$11,855,762         RESEARCH AND DEVELOPMENT         \$1,146,369,265           SUB AWARD #: M14A12034         \$25,134         \$11,855,762         RESEARCH AND DEVELOPMENT         \$1,146,369,265           SUB AWARD #: M14A12034         \$23,394,178         \$10,884,632         \$11,855,762         RESEARCH AND DEVELOPMENT         \$1,146,369,265           SP00013580         \$12,291         \$11,426,352         N/A         \$0           1R15AG059210-01A1         \$33,579         \$11,426,352         RESEARCH AND DEVELOPMENT         \$1,146,369,265           RAUDC0000971401         \$322,591         \$11,426,352         RESEARCH AND DEVELOPMENT         \$1,146,369,265           ASUB00000294         \$17,461         \$11,426,352         RESEARCH AND DEVELOPMENT         \$1,146,369,265			, ,, , ,		RESEARCH AND DEVELOPMENT	
CON012523 \$8,969 \$11,855,762 RESEARCH AND DEVELOPMENT \$1,146,369,265  GR101488 CON80001022 \$198,016 \$11,855,762 RESEARCH AND DEVELOPMENT \$1,146,369,265  SUB AWARD #: M14A12034						
GR101488 CON80001022 \$198,016 \$11,855,762 RESEARCH AND DEVELOPMENT \$1,146,369,265 SUB AWARD #: M14A12034 A09569 \$2,280 \$11,855,762 RESEARCH AND DEVELOPMENT \$1,146,369,265 SUB AWARD #: M14A12034 A10541 \$25,134 \$11,855,762 RESEARCH AND DEVELOPMENT \$1,146,369,265 \$2,394,178 \$10,884,632 \$11,855,762 RESEARCH AND DEVELOPMENT \$1,146,369,265 \$12,291 \$11,426,352 N/A \$0  1R15AG059210-01A1 \$33,579 \$11,426,352 N/A \$0  AME17ROBOTASSIST21 \$45,340 \$11,426,352 RESEARCH AND DEVELOPMENT \$1,146,369,265 \$11,426,352 RESEARCH AND DEVELOPMENT \$1,146,369,2						
SUB AWARD #: M14A12034         \$2,280         \$11,855,762         RESEARCH AND DEVELOPMENT         \$1,146,369,265           SUB AWARD #: M14A12034         \$25,134         \$11,855,762         RESEARCH AND DEVELOPMENT         \$1,146,369,265           \$2,394,178         \$10,884,632         \$11,855,762         RESEARCH AND DEVELOPMENT         \$1,146,369,265           \$P00013580         \$12,291         \$11,426,352         N/A         \$0           \$1R15AG059210-01A1         \$33,579         \$11,426,352         N/A         \$0           AME17ROBOTASSIST21         \$45,340         \$11,426,352         RESEARCH AND DEVELOPMENT         \$1,146,369,265           RAUDC0000971401         \$322,591         \$11,426,352         RESEARCH AND DEVELOPMENT         \$1,146,369,265           ASUB00000294         \$17,461         \$11,426,352         RESEARCH AND DEVELOPMENT         \$1,146,369,265	CON012323		70,303	\$11,633,702	NESEANCH AND DEVELOPIVIENT	\$1,140,303,203
A09569         \$2,280         \$11,855,762         RESEARCH AND DEVELOPMENT         \$1,146,369,265           SUB AWARD #: M14A12034         \$25,134         \$11,855,762         RESEARCH AND DEVELOPMENT         \$1,146,369,265           \$2,394,178         \$10,884,632         \$11,855,762         RESEARCH AND DEVELOPMENT         \$1,146,369,265           \$P00013580         \$12,291         \$11,426,352         N/A         \$0           1R15AG059210-01A1         \$33,579         \$11,426,352         N/A         \$0           AME17ROBOTASSIST21         \$45,340         \$11,426,352         RESEARCH AND DEVELOPMENT         \$1,146,369,265           RAUDC0000971401         \$322,591         \$11,426,352         RESEARCH AND DEVELOPMENT         \$1,146,369,265           ASUB00000294         \$17,461         \$11,426,352         RESEARCH AND DEVELOPMENT         \$1,146,369,265			\$198,016	\$11,855,762	RESEARCH AND DEVELOPMENT	\$1,146,369,265
SUB AWARD #: M14A12034           A10541         \$25,134         \$11,855,762         RESEARCH AND DEVELOPMENT         \$1,146,369,265           \$2,394,178         \$10,884,632         \$11,855,762         RESEARCH AND DEVELOPMENT         \$1,146,369,265           \$P00013580         \$12,291         \$11,426,352         N/A         \$0           \$1R15AG059210-01A1         \$33,579         \$11,426,352         N/A         \$0           AME17ROBOTASSIST21         \$45,340         \$11,426,352         RESEARCH AND DEVELOPMENT         \$1,146,369,265           RAUDC0000971401         \$322,591         \$11,426,352         RESEARCH AND DEVELOPMENT         \$1,146,369,265           ASUB00000294         \$17,461         \$11,426,352         RESEARCH AND DEVELOPMENT         \$1,146,369,265			\$2,280	\$11,855,762	RESEARCH AND DEVELOPMENT	\$1,146,369,265
\$2,394,178 \$10,884,632 \$11,855,762 RESEARCH AND DEVELOPMENT \$1,146,369,265 \$12,291 \$11,426,352 N/A \$0  \$1R15AG059210-01A1 \$33,579 \$11,426,352 N/A \$0  AME17ROBOTASSIST21 \$45,340 \$11,426,352 RESEARCH AND DEVELOPMENT \$1,146,369,265 \$11,426,352 RESEARCH AND DEVELOPMENT \$1,146,369,2						
\$P00013580 \$12,291 \$11,426,352 N/A \$0  1R15AG059210-01A1 \$33,579 \$11,426,352 N/A \$0  AME17ROBOTASSIST21 \$45,340 \$11,426,352 RESEARCH AND DEVELOPMENT \$1,146,369,265  RAUDC0000971401 \$322,591 \$11,426,352 RESEARCH AND DEVELOPMENT \$1,146,369,265  ASUB00000294 \$17,461 \$11,426,352 RESEARCH AND DEVELOPMENT \$1,146,369,265	A10541	\$2 30/1 179				
AME17ROBOTASSIST21 \$45,340 \$11,426,352 RESEARCH AND DEVELOPMENT \$1,146,369,265  RAUDC0000971401 \$322,591 \$11,426,352 RESEARCH AND DEVELOPMENT \$1,146,369,265  ASUB00000294 \$17,461 \$11,426,352 RESEARCH AND DEVELOPMENT \$1,146,369,265	SP00013580	Ψ2,557,110				
AME17ROBOTASSIST21 \$45,340 \$11,426,352 RESEARCH AND DEVELOPMENT \$1,146,369,265  RAUDC0000971401 \$322,591 \$11,426,352 RESEARCH AND DEVELOPMENT \$1,146,369,265  ASUB00000294 \$17,461 \$11,426,352 RESEARCH AND DEVELOPMENT \$1,146,369,265						
RAUDC0000971401 \$322,591 \$11,426,352 RESEARCH AND DEVELOPMENT \$1,146,369,265 ASUB00000294 \$17,461 \$11,426,352 RESEARCH AND DEVELOPMENT \$1,146,369,265	1R15AG059210-01A1		\$33,579	\$11,426,352	N/A	\$0
ASUB00000294 \$17,461 \$11,426,352 RESEARCH AND DEVELOPMENT \$1,146,369,265	AME17ROBOTASSIST21		\$45,340	\$11,426,352	RESEARCH AND DEVELOPMENT	\$1,146,369,265
ASUB00000294 \$17,461 \$11,426,352 RESEARCH AND DEVELOPMENT \$1,146,369,265	RAUDC0000971401		\$322 591	\$11 426 352	RESEARCH AND DEVELOPMENT	\$1,146,369,265
	1R43AG06512401S1				RESEARCH AND DEVELOPMENT	

	Federal CFDA	Additional Award Identification	Name of Funder Pass-Through
Federal Awarding Agency/Program Title	Number	(Optional)	Entity
AGING RESEARCH	93.866	(-)/	EMORY UNIVERSITY
AGING RESEARCH	93.866		EMORY UNIVERSITY
AGING RESEARCH	93.866		EMORY UNIVERSITY
AGING RESEARCH	93.866		EMORY UNIVERSITY
AGING RESEARCH	93.866		EMORY UNIVERSITY
			KAISER FOUNDATION RESEARCH
AGING RESEARCH	93.866		INSTITUTE
AGING RESEARCH	93.866		MAYO CLINIC, ROCHESTER
AGING RESEARCH	93.866		MAYO CLINIC, ROCHESTER
			OREGON HEALTH AND SCIENCE
AGING RESEARCH	93.866		UNIVERSITY
AGING RESEARCH	93.866		PURDUE UNIVERSITY
AGING RESEARCH	93.866		SAN FRANCISCO STATE UNIVERSITY
AGING RESEARCH	93.866		TENNESSEE STATE UNIVERSITY
AGING RESEARCH	93.866		UNIVERSITY OF ARIZONA
AGING RESEARCH	93.866		UNIVERSITY OF ARIZONA
AGING RESEARCH	93.866		UNIVERSITY OF MICHIGAN
AGING RESEARCH	93.866		UNIVERSITY OF MINNESOTA
AGING RESEARCH	93.866		UNIVERSITY OF NORTH CAROLINA
AGING RESEARCH	93.866		UNIVERSITY OF PENNSYLVANIA
			UNIVERSITY OF SOUTHERN
AGING RESEARCH	93.866		CALIFORNIA
AGING RESEARCH	93.866		WAKE FOREST UNIVERSITY
AGING RESEARCH	93.866		WAKE FOREST UNIVERSITY
AGING RESEARCH	93.866		WEILL CORNELL MEDICINE
AGING RESEARCH	93.866		
VISION RESEARCH	93.867		EMORY UNIVERSITY
VISION RESEARCH	93.867		EMORY UNIVERSITY
VISION RESEARCH	93.867		EMORY UNIVERSITY
VISION RESEARCH	93.867		EMORY UNIVERSITY
VISION RESEARCH	93.867		EMORY UNIVERSITY
VISION RESEARCH	93.867		EMORY UNIVERSITY
VISION RESEARCH	93.867		EMORY UNIVERSITY
VISION RESEARCH	93.867		EMORY UNIVERSITY
VISION RESEARCH	93.867		EMORY UNIVERSITY
VISION RESEARCH	93.867		EMORY UNIVERSITY
VISION RESEARCH	93.867		NORTHWESTERN UNIVERSITY
VISION RESEARCH	93.867		SIGNABLOK, INC.
VISION RESEARCH	93.867		UNIVERSITY OF TEXAS AT AUSTIN
100000000000000000000000000000000000000			
VISION RESEARCH	93.867		WAKE FOREST UNIVERSITY
VISION RESEARCH	93.867		TT INC TONEST CHITZING.
MATERNAL, INFANT AND EARLY CHILDHOOD HOME VISITING GRANT	93.870		
ASSISTANCE FOR ORAL DISEASE PREVENTION AND CONTROL	93.875		
ANTIMICROBIAL RESISTANCE SURVEILLANCE IN RETAIL FOOD SPECIMENS	93.876		
AUTISM COLLABORATION, ACCOUNTABILITY, RESEARCH, EDUCATION, AND	33.070		
SUPPORT	93.877		
3011 0111	33.077		UNIVERSITY OF CALIFORNIA, SAN
MEDICAL LIBRARY ASSISTANCE	93.879		FRANCISCO
MEDICAL LIBRARY ASSISTANCE MEDICAL LIBRARY ASSISTANCE	93.879		INANCISCO
GRANTS FOR PRIMARY CARE TRAINING AND ENHANCEMENT	93.884		
NATIONAL BIOTERRORISM HOSPITAL PREPAREDNESS PROGRAM	93.889		
CANCER PREVENTION AND CONTROL PROGRAMS FOR STATE, TERRITORIAL	33.003		
AND TRIBAL ORGANIZATIONS	93.898		
AND THIS IS ORGANIZATIONS	JJ.030		
GRANTS TO STATES FOR OPERATION OF STATE OFFICES OF RURAL HEALTH	93.913		
GRANTS TO STATES FOR OF ERATION OF STATE OFFICES OF KURAL HEALTH	93.913		RICHMOND COUNTY HEALTH
HIV CARE FORMULA GRANTS	93.917		DEPARTMENT
THE CARE FORWINGER GRAPHS	JJ.J11		RICHMOND COUNTY HEALTH
HIV CARE FORMULA GRANTS	93.917		DEPARTMENT
			DEFANTIVIENT
HIV CARE FORMULA GRANTS	93.917		

Indented and italicized award lines indicate pass-through funding.

Identifying Number Assigned By Funder Pass-Through	Total Amount Provided to	Federal	Federal Program	Cluster	Cluster
Entity	Sub-Recipients	Expenditures	Total	Name	Total
A007350		\$37,609	\$11,426,352	RESEARCH AND DEVELOPMENT	\$1,146,369,265
A054728		\$8,094	\$11,426,352	RESEARCH AND DEVELOPMENT	\$1,146,369,265
CON005226		\$42,402	\$11,426,352	RESEARCH AND DEVELOPMENT	\$1,146,369,265
CON009607		\$15,448	\$11,426,352	RESEARCH AND DEVELOPMENT	\$1,146,369,265
SP00013580		-\$162,215	\$11,426,352	RESEARCH AND DEVELOPMENT	\$1,146,369,265
CON013152		\$28,362	\$11,426,352	RESEARCH AND DEVELOPMENT	\$1,146,369,265
GEO-233617/PO#65936217		\$193,490	\$11,426,352	RESEARCH AND DEVELOPMENT	\$1,146,369,265
GEO-233617/PO#67304962		\$42,241	\$11,426,352	RESEARCH AND DEVELOPMENT	\$1,146,369,265
1007456UGRF		\$285,605	\$11,426,352	RESEARCH AND DEVELOPMENT	\$1,146,369,265
11000893-005		\$24,880	\$11,426,352	RESEARCH AND DEVELOPMENT	\$1,146,369,265
CON011347		\$59,405	\$11,426,352	RESEARCH AND DEVELOPMENT	\$1,146,369,265
CON011196		\$1,348	\$11,426,352	RESEARCH AND DEVELOPMENT	\$1,146,369,265
420569		\$397,762	\$11,426,352	RESEARCH AND DEVELOPMENT	\$1,146,369,265
PO 486746		\$48,910	\$11,426,352	RESEARCH AND DEVELOPMENT	\$1,146,369,265
SUBK00008360		\$254,534	\$11,426,352	RESEARCH AND DEVELOPMENT	\$1,146,369,265
CON011031		\$67,981	\$11,426,352	RESEARCH AND DEVELOPMENT	\$1,146,369,265
#5111414		\$149,048	\$11,426,352	RESEARCH AND DEVELOPMENT	\$1,146,369,265
574030		\$57,514	\$11,426,352	RESEARCH AND DEVELOPMENT	\$1,146,369,265
SUBAWARD 117946135 SUBAWARD #:WFUHS		\$2,089	\$11,426,352	RESEARCH AND DEVELOPMENT	\$1,146,369,265
553283 SUBAWARD NO. WFUHS		\$342,957	\$11,426,352	RESEARCH AND DEVELOPMENT	\$1,146,369,265
115238		\$182	\$11,426,352	RESEARCH AND DEVELOPMENT	\$1,146,369,265
ADV PROJECT- SUB W/WCM		\$98,024	\$11,426,352	RESEARCH AND DEVELOPMENT	\$1,146,369,265
	\$1,037,192	\$8,915,524	\$11,426,352	RESEARCH AND DEVELOPMENT	\$1,146,369,265
#A043837		\$117,215	\$7,658,943	RESEARCH AND DEVELOPMENT	\$1,146,369,265
A051015		\$43,465	\$7,658,943	RESEARCH AND DEVELOPMENT	\$1,146,369,265
A149870		\$66,010	\$7,658,943	RESEARCH AND DEVELOPMENT	\$1,146,369,265
A264575		\$19,015	\$7,658,943	RESEARCH AND DEVELOPMENT	\$1,146,369,265
CON009883		\$79,361	\$7,658,943	RESEARCH AND DEVELOPMENT	\$1,146,369,265
CON012379		\$8,485	\$7,658,943	RESEARCH AND DEVELOPMENT	\$1,146,369,265
CON012952		\$10,729	\$7,658,943	RESEARCH AND DEVELOPMENT	\$1,146,369,265
CON013833 CON013900		\$4,467	\$7,658,943	RESEARCH AND DEVELOPMENT	\$1,146,369,265
SP00013858		\$1,350	\$7,658,943	RESEARCH AND DEVELOPMENT RESEARCH AND DEVELOPMENT	\$1,146,369,265
SP0028943-PR0J0007598		-\$160 \$102,319	\$7,658,943 \$7,658,943	RESEARCH AND DEVELOPMENT	\$1,146,369,265 \$1,146,369,265
SUB AWARD NO. 33962-1		\$41,179	\$7,658,943	RESEARCH AND DEVELOPMENT	\$1,146,369,265
UTA20-000161		\$27,234	\$7,658,943	RESEARCH AND DEVELOPMENT	\$1,146,369,265
SUBAWARD NO. 100000-		727,234	77,030,343	RESEARCH AND DEVELOT MENT	71,140,303,203
550102		\$38,141	\$7,658,943	RESEARCH AND DEVELOPMENT	\$1,146,369,265
	\$301,238	\$7,100,133	\$7,658,943	RESEARCH AND DEVELOPMENT	\$1,146,369,265
	, ,	\$8,458,483	\$8,458,483	N/A	\$0
		-\$1,477	-\$1,477	N/A	\$0
		\$103,590	\$103,590	N/A	\$0
		\$77,425	\$77,425	RESEARCH AND DEVELOPMENT	\$1,146,369,265
CON007679		\$27,056	\$112,815	RESEARCH AND DEVELOPMENT	\$1,146,369,265
	\$15,394	\$85,759	\$112,815	RESEARCH AND DEVELOPMENT	\$1,146,369,265
	¥25,054	\$137,216	\$137,216	N/A	\$0,140,303,203
		\$5,505,716	\$5,505,716	N/A	\$0
		\$4,714,205	\$4,714,205	N/A	\$0
		\$176,121	\$176,121	N/A	\$0
ENAFRCINIC CONMINITIES					
EMERGING COMMUNITIES PROJECT		\$10,874	\$78,033,433	N/A	\$0
		\$10,874 \$27,680	\$78,033,433 \$78,033,433	N/A N/A	\$0 \$0

		Additional	
	Federal	Award	Name of Funder
	CFDA	Identification	Pass-Through
Federal Awarding Agency/Program Title	Number	(Optional)	Entity
COVID-19-HIV CARE FORMULA GRANTS	93.917	COVID-19	
GRANTS TO PROVIDE OUTPATIENT EARLY INTERVENTION SERVICES WITH			
RESPECT TO HIV DISEASE	93.918		
RYAN WHITE HIV/AIDS DENTAL REIMBURSEMENT AND COMMUNITY			
BASED DENTAL PARTNERSHIP GRANTS	93.924		
			GEORGIA SOUTHERN UNIVERSITY
SCHOLARSHIPS FOR HEALTH PROFESSIONS STUDENTS FROM			RESEARCH AND SERVICE
DISADVANTAGED BACKGROUNDS	93.925		FOUNDATION, INC.
SCHOLARSHIPS FOR HEALTH PROFESSIONS STUDENTS FROM			
DISADVANTAGED BACKGROUNDS	93.925		
HEALTHY START INITIATIVE	93.926		
HIV PREVENTION ACTIVITIES HEALTH DEPARTMENT BASED	93.940		
HUMAN IMMUNODEFICIENCY VIRUS (HIV)/ACQUIRED			
IMMUNODEFICIENCY VIRUS SYNDROME (AIDS) SURVEILLANCE	93.944		
ASSISTANCE PROGRAMS FOR CHRONIC DISEASE PREVENTION AND			
CONTROL	93.945		
COOPERATIVE AGREEMENTS TO SUPPORT STATE-BASED SAFE			
MOTHERHOOD AND INFANT HEALTH INITIATIVE PROGRAMS	93.946		
BLOCK GRANTS FOR COMMUNITY MENTAL HEALTH SERVICES	93.958		
BLOCK GRANTS FOR PREVENTION AND TREATMENT OF SUBSTANCE ABUSE	93.959		
CDC'S COLLABORATION WITH ACADEMIA TO STRENGTHEN PUBLIC			
HEALTH	93.967		EMORY UNIVERSITY
CDC'S COLLABORATION WITH ACADEMIA TO STRENGTHEN PUBLIC			
HEALTH	93.967		EMORY UNIVERSITY
PPHF GERIATRIC EDUCATION CENTERS	93.969		
PPHF GERIATRIC EDUCATION CENTERS	93.969		EMORY UNIVERSITY
PPHF GERIATRIC EDUCATION CENTERS	93.969		EMORY UNIVERSITY
PPHF GERIATRIC EDUCATION CENTERS	93.969		EMORY UNIVERSITY
SEXUALLY TRANSMITTED DISEASES (STD) PREVENTION AND CONTROL			
GRANTS	93.977		
INTERNATIONAL RESEARCH AND RESEARCH TRAINING	93.989		EMORY UNIVERSITY
INTERNATIONAL RESEARCH AND RESEARCH TRAINING	93.989		EMORY UNIVERSITY
INTERNATIONAL RESEARCH AND RESEARCH TRAINING	93.989		
NATIONAL HEALTH PROMOTION	93.990		DOCTON CHILDDENIC HOCDITAL
PREVENTIVE HEALTH AND HEALTH SERVICES BLOCK GRANT	93.991		BOSTON CHILDREN'S HOSPITAL
PREVENTIVE HEALTH AND HEALTH SERVICES BLOCK GRANT	93.991		DANA-FARBER CANCER INSTITUTE
PREVENTIVE HEALTH AND HEALTH SERVICES BLOCK GRANT	93.991		EMORY UNIVERSITY
PREVENTIVE HEALTH AND HEALTH SERVICES BLOCK GRANT	93.991		EMORY UNIVERSITY
PREVENTIVE HEALTH AND HEALTH SERVICES BLOCK GRANT	93.991		EMORY UNIVERSITY
PREVENTIVE HEALTH AND HEALTH SERVICES BLOCK GRANT	93.991		EMORY UNIVERSITY
PREVENTIVE HEALTH AND HEALTH SERVICES BLOCK GRANT	93.991		EMORY UNIVERSITY
DREVENTIVE HEALTH AND HEALTH CERVICES BLOCK CRANT	02 001		ENACRY LINUVERGITY
PREVENTIVE HEALTH AND HEALTH SERVICES BLOCK GRANT	93.991		EMORY UNIVERSITY
PREVENTIVE HEALTH AND HEALTH SERVICES BLOCK GRANT	93.991		EMORY UNIVERSITY
PREVENTIVE HEALTH AND HEALTH SERVICES BLOCK GRANT	93.991		EMORY UNIVERSITY
PREVENTIVE HEALTH AND HEALTH SERVICES BLOCK GRANT	93.991		IMS GOVERNMENT SOLUTIONS, INC.
PREVENTIVE HEALTH AND HEALTH SERVICES BLOCK GRANT	93.991		IMS GOVERNMENT SOLUTIONS, INC.
PREVENTIVE HEALTH AND HEALTH SERVICES BLOCK GRANT	93.991		NORTHWESTERN UNIVERSITY
PREVENTIVE HEALTH AND HEALTH SERVICES BLOCK GRANT	93.991		PHOTOSOUND TECHNOLOGIES, INC.
PREVENTIVE HEALTH AND HEALTH SERVICES BLOCK GRANT	93.991		PHOTOSOUND TECHNOLOGIES, INC.
PREVENTIVE HEALTH AND HEALTH SERVICES BLOCK GRANT	93.991		THRUST INTERACTIVE, INC.
DDEVENTIVE HEALTH AND HEALTH SERVICES BLOCK CRANT	02 001		UNIVERSITY OF LOUISIANA AT
PREVENTIVE HEALTH AND HEALTH SERVICES BLOCK GRANT PREVENTIVE HEALTH AND HEALTH SERVICES BLOCK GRANT	93.991		LAFAYETTE UNIVERSITY OF LOUISVILLE
PREVENTIVE HEALTH AND HEALTH SERVICES BLOCK GRANT  PREVENTIVE HEALTH AND HEALTH SERVICES BLOCK GRANT	93.991		
	93.991		UNIVERSITY OF OREGON
PREVENTIVE HEALTH AND HEALTH SERVICES BLOCK GRANT	93.991		
MATERNAL AND CHILD HEALTH SERVICES BLOCK GRANT TO THE STATES	93.994		
MATERNAL AND CHILD HEALTH SERVICES BLOCK GRANT TO THE	02.004		LIMINERSITY OF OUR ALIONS
STATES	93.994		UNIVERSITY OF OKLAHOMA
INNOVATION CATEMAY STILLDE, MINIO CENTERS OF EVER	02 00	112107041 7020047	ST. JUDE CHILDREN'S RESEARCH
INNOVATION GATEWAY ST JUDE: NIAID CENTERS OF EXCEL	93.RD	112187041-7839847	HOSPITAL
ON FARM ENVIRONMENTAL SAMPLING FOR ORGANIC SMALL F	93.RD	1199959	CANTURLICUIA
DISCOVER SOURCES, GENES AND DEVELOP U.S. ADAPTED G	93.RD	1920-152-0103-A9	SMITHBUCKLIN

Indented and italicized award lines indicate pass-through funding.

Identifying Number Assigned By Funder Pass-Through Entity	Total Amount Provided to Sub-Recipients	Federal Expenditures	Federal Program Total	Cluster Name	Cluster Total
		\$112,167	\$78,033,433	N/A	\$0
		\$4,052,007	\$4,052,007	N/A	\$0
		γ <del>-</del> ,032,007	74,032,007	IVA	Ç
		\$65,844	\$65,844	N/A	\$0
63828383-45		\$918,095	\$1,546,595	STUDENT FINANCIAL ASSISTANCE	\$2,208,447,042
		\$628,500	\$1.546.595	STUDENT FINANCIAL ASSISTANCE	\$2,208,447,042
		\$890,972	\$890,972	N/A	\$0
		\$16,102,199	\$16,102,199	N/A	\$0
		¢1 024 904	¢1.024.004	NI/A	¢0.
		\$1,024,804	\$1,024,804	N/A	\$0
		-\$2,940	-\$2,940	N/A	\$0
		\$251,232	\$251,232	N/A	\$0
	\$7,337,651	\$16,753,978	\$16,753,978	N/A	\$0
	\$36,889,110	\$53,770,247	\$53,770,247	N/A	\$0
T674525		\$206,530	\$263,680	RESEARCH AND DEVELOPMENT	\$1,146,369,265
T807472 5P01AI125180-					
02		\$57,150	\$263,680	RESEARCH AND DEVELOPMENT	\$1,146,369,265
		\$10,000	\$170,327	N/A	\$0
A278083		\$36,009	\$170,327	RESEARCH AND DEVELOPMENT	\$1,146,369,265
CON011765		\$89,747	\$170,327	RESEARCH AND DEVELOPMENT	\$1,146,369,265
CON013256		\$34,571	\$170,327	RESEARCH AND DEVELOPMENT	\$1,146,369,265
		\$3,569,845	\$3,569,845	N/A	\$0
CON013095		\$27,570	\$2,981,322	RESEARCH AND DEVELOPMENT	\$1,146,369,265
T846281 / A019177		\$18,161	\$2,981,322	RESEARCH AND DEVELOPMENT	\$1,146,369,265
	\$293,040	\$2,935,591	\$2,981,322	RESEARCH AND DEVELOPMENT	\$1,146,369,265
0511550004400400		-\$1,416	-\$1,416	RESEARCH AND DEVELOPMENT	\$1,146,369,265
GENFD0001493133 1242101		\$65,689	\$3,445,967	RESEARCH AND DEVELOPMENT	\$1,146,369,265 \$1,146,369,265
1242101		\$75,142 \$30,267	\$3,445,967 \$3,445,967	RESEARCH AND DEVELOPMENT RESEARCH AND DEVELOPMENT	\$1,146,369,265
A031295		\$21,432	\$3,445,967	RESEARCH AND DEVELOPMENT	\$1,146,369,265
A171995		\$78,986	\$3,445,967	RESEARCH AND DEVELOPMENT	\$1,146,369,265
A230010		\$24,761	\$3,445,967	RESEARCH AND DEVELOPMENT	\$1,146,369,265
A251903		\$7,805	\$3,445,967	RESEARCH AND DEVELOPMENT	\$1,146,369,265
COLLABORATION AGMT DTD		\$88,025	\$3,445,967	RESEARCH AND DEVELOPMENT	\$1,146,369,265
T783523		\$84,829	\$3,445,967	RESEARCH AND DEVELOPMENT	\$1,146,369,265
T846705		\$33,769	\$3,445,967	RESEARCH AND DEVELOPMENT	\$1,146,369,265
2017-IMS-SC-GT001 2017-IMS-SC-GT002		-\$152	\$3,445,967	RESEARCH AND DEVELOPMENT RESEARCH AND DEVELOPMENT	\$1,146,369,265
60047538 GIT		\$307 \$173,298	\$3,445,967 \$3,445,967	RESEARCH AND DEVELOPMENT	\$1,146,369,265 \$1,146,369,265
AGR DTD 04/20/18		\$15,370	\$3,445,967	RESEARCH AND DEVELOPMENT	\$1,146,369,265
AGR DTD 10/01/2017		\$24,261	\$3,445,967	RESEARCH AND DEVELOPMENT	\$1,146,369,265
9R44GM130282-02		\$57,263	\$3,445,967	RESEARCH AND DEVELOPMENT	\$1,146,369,265
3301362		\$88	\$3,445,967	RESEARCH AND DEVELOPMENT	\$1,146,369,265
3301362 ULRF 17-0029-01		\$88 \$132,115	\$3,445,967	RESEARCH AND DEVELOPMENT	\$1,146,369,265
215830A		\$298,588	\$3,445,967	RESEARCH AND DEVELOPMENT	\$1,146,369,265
110000.1	\$259,870	\$2,234,124	\$3,445,967	RESEARCH AND DEVELOPMENT	\$1,146,369,265
	,,	\$17,484,245	\$17,665,805	N/A	\$0
52313		\$181,560	\$17,665,805	RESEARCH AND DEVELOPMENT	\$1,146,369,265
112187041-7839847		-\$1,283	\$9,052,747	RESEARCH AND DEVELOPMENT	\$1,146,369,265
		\$72,865	\$9,052,747	RESEARCH AND DEVELOPMENT	\$1,146,369,265
1920-152-0103-A9		\$36,919	\$9,052,747	RESEARCH AND DEVELOPMENT	\$1,146,369,265

		Additional	
	Federal	Award	Name of Funder
	CFDA	Identification	Pass-Through
Federal Awarding Agency/Program Title	Number	(Optional)	Entity
CRIR RUACE 1. A DUUVANT DEVELORMENT FOR THERMOSTARI	02.00	2722 64	UNIVERSAL STABILIZATION
SBIR PHASE 1: ADJUVANT DEVELOPMENT FOR THERMOSTABL	93.RD	2722-S1	TECHNOLOGIES, INC.
			GEORGIA SOUTHERN UNIVERSITY
	00.00	222252	RESEARCH AND SERVICE
DOD UITOOL, LLC SUBAWARD	93.RD	39G0750	FOUNDATION, INC.
INTEGRATED INFORMATICS RESOURCES FOR EUKARYOTIC MI	93.RD	43205	UNIVERSITY OF PENNSYLVANIA
SBIR - NITRIC OXIDE RELEASING ULTRA-SLIPPERY ANTIB	93.RD	75D3011P06553	INNOVETA BIOMEDICAL, LLC
THE HARVEST INITIATIVE: ON FARM ENVIRONMENTAL SAMP	93.RD	75F40119P10265	
CENTER FOR INFLUENZA VACCINE RESEARCH FOR HIGH RIS	93.RD	75N93019C00052	
			UNIVERSAL STABILIZATION
THERMOSTABLE LIVE ATTENUATED INFLUENZA VACCINE FOR	93.RD	95855S1	TECHNOLOGIES, INC.
NATURAL HISTORY STUDY OF THE DEVELOPMENT OF TYPE 1			
DIABETES (TRIALNET)	93.RD	HHSN267200800019C	UNIVERSITY OF SOUTH FLORIDA
PRE-CLINICAL MODELS OF INFECTIOUS DISEASES - ALTER	93.RD	HHSN27200003	
PRE-CLINICAL MODELS OF INFECTIOUS DISEASES: TASK C.	93.RD	HHSN2722017000351	
SOUTHEAST REGIONAL COLLABORATIVE ACCESS TEAM	93.RD	P18001	LEIDOS, INC.
CARE IMPROVEMENT	93.RD	RACUM0001071501	ACUMEN, LLC
CEIRS DISTRIBUTED INFLUENZA GENOMIC SEQUENCING (DI	93.RD	RJHOP0001147601	JOHNS HOPKINS UNIVERSITY
STTR PHASE I: EVALUATING THE SOFTWARE NAVIGATION S			
4	93.RD	UGA20190401	3T TECHNOLOGIES, LLC
COVID-19-DPH LAB CDC <sup>1</sup>	93.U28	COVID-19 DPH_LAB_SFY20	
CDC IPA AGREEMENT	93.U29	39G0674	
TOTAL DEPARTMENT OF HEALTH AND HUMAN SERVICES			
CORPORATION FOR NATIONAL AND COMMUNITY SERVICE			
	04.002		
STATE COMMISSIONS	94.003		II INADSTABLE FOR VOLUME CUIL DREN
AMERICORPS	94.003		INC.
AMERICORPS	94.006		INC. JUMPSTART FOR YOUNG CHILDREN
AMERICORPS  AMERICORPS	94.006 94.006		INC.
AMERICORPS  AMERICORPS  AMERICORPS	94.006 94.006 94.006		INC. JUMPSTART FOR YOUNG CHILDREN, INC.
AMERICORPS  AMERICORPS  AMERICORPS  AMERICORPS	94.006 94.006 94.006		INC. JUMPSTART FOR YOUNG CHILDREN INC.
AMERICORPS  AMERICORPS  AMERICORPS  AMERICORPS  AMERICORPS  AMERICORPS	94.006 94.006 94.006 94.006		INC. JUMPSTART FOR YOUNG CHILDREN INC.
AMERICORPS  AMERICORPS  AMERICORPS  AMERICORPS  AMERICORPS  AMERICORPS  TRAINING AND TECHNICAL ASSISTANCE	94.006 94.006 94.006 94.006 94.009		INC. JUMPSTART FOR YOUNG CHILDREN INC.
AMERICORPS  AMERICORPS  AMERICORPS  AMERICORPS  AMERICORPS  AMERICORPS  TRAINING AND TECHNICAL ASSISTANCE	94.006 94.006 94.006 94.006		INC. JUMPSTART FOR YOUNG CHILDREN INC. CLARKE COUNTY SCHOOL DISTRICT
AMERICORPS  AMERICORPS  AMERICORPS  AMERICORPS  AMERICORPS  AMERICORPS  TRAINING AND TECHNICAL ASSISTANCE	94.006 94.006 94.006 94.006 94.009		INC. JUMPSTART FOR YOUNG CHILDREN INC.
AMERICORPS  AMERICORPS  AMERICORPS  AMERICORPS  AMERICORPS  AMERICORPS  TRAINING AND TECHNICAL ASSISTANCE	94.006 94.006 94.006 94.006 94.009		INC. JUMPSTART FOR YOUNG CHILDREN INC. CLARKE COUNTY SCHOOL DISTRICT
AMERICORPS  AMERICORPS  AMERICORPS  AMERICORPS  AMERICORPS  AMERICORPS  TRAINING AND TECHNICAL ASSISTANCE	94.006 94.006 94.006 94.006 94.009		INC. JUMPSTART FOR YOUNG CHILDREN INC.  CLARKE COUNTY SCHOOL DISTRICT
AMERICORPS  AMERICORPS  AMERICORPS  AMERICORPS  AMERICORPS  TRAINING AND TECHNICAL ASSISTANCE VOLUNTEERS IN SERVICE TO AMERICA  SENIOR COMPANION PROGRAM	94.006 94.006 94.006 94.006 94.009 94.013		INC. JUMPSTART FOR YOUNG CHILDREN INC.  CLARKE COUNTY SCHOOL DISTRICT  GEORGIA SOUTHERN UNIVERSITY RESEARCH AND SERVICE
AMERICORPS  AMERICORPS  AMERICORPS  AMERICORPS  AMERICORPS  TRAINING AND TECHNICAL ASSISTANCE  VOLUNTEERS IN SERVICE TO AMERICA  SENIOR COMPANION PROGRAM  NATIONAL SERVICE AND CIVIC ENGAGEMENT RESEARCH COMPETITION	94.006 94.006 94.006 94.006 94.009 94.013		INC.  JUMPSTART FOR YOUNG CHILDREN INC.  CLARKE COUNTY SCHOOL DISTRICT  GEORGIA SOUTHERN UNIVERSITY RESEARCH AND SERVICE
AMERICORPS AMERICORPS AMERICORPS AMERICORPS TRAINING AND TECHNICAL ASSISTANCE VOLUNTEERS IN SERVICE TO AMERICA	94.006 94.006 94.006 94.006 94.009 94.013		INC.  JUMPSTART FOR YOUNG CHILDREN INC.  CLARKE COUNTY SCHOOL DISTRICT  GEORGIA SOUTHERN UNIVERSITY RESEARCH AND SERVICE
AMERICORPS  AMERICORPS  AMERICORPS  AMERICORPS  AMERICORPS  TRAINING AND TECHNICAL ASSISTANCE VOLUNTEERS IN SERVICE TO AMERICA  SENIOR COMPANION PROGRAM  NATIONAL SERVICE AND CIVIC ENGAGEMENT RESEARCH COMPETITION TOTAL CORPORATION FOR NATIONAL AND COMMUNITY SERVICE	94.006 94.006 94.006 94.006 94.009 94.013		INC. JUMPSTART FOR YOUNG CHILDREN INC.  CLARKE COUNTY SCHOOL DISTRICT  GEORGIA SOUTHERN UNIVERSITY RESEARCH AND SERVICE
AMERICORPS  AMERICORPS  AMERICORPS  AMERICORPS  AMERICORPS  AMERICORPS  TRAINING AND TECHNICAL ASSISTANCE VOLUNTEERS IN SERVICE TO AMERICA  SENIOR COMPANION PROGRAM  NATIONAL SERVICE AND CIVIC ENGAGEMENT RESEARCH COMPETITION TOTAL CORPORATION FOR NATIONAL AND COMMUNITY SERVICE  EXECUTIVE OFFICE OF THE PRESIDENT	94.006 94.006 94.006 94.006 94.009 94.013 94.016 94.026		INC. JUMPSTART FOR YOUNG CHILDREN INC.  CLARKE COUNTY SCHOOL DISTRICT  GEORGIA SOUTHERN UNIVERSITY RESEARCH AND SERVICE FOUNDATION, INC.
AMERICORPS  AMERICORPS  AMERICORPS  AMERICORPS  AMERICORPS  AMERICORPS  TRAINING AND TECHNICAL ASSISTANCE VOLUNTEERS IN SERVICE TO AMERICA  SENIOR COMPANION PROGRAM  NATIONAL SERVICE AND CIVIC ENGAGEMENT RESEARCH COMPETITION TOTAL CORPORATION FOR NATIONAL AND COMMUNITY SERVICE  EXECUTIVE OFFICE OF THE PRESIDENT  HIGH INTENSITY DRUG TRAFFICKING AREAS PROGRAM	94.006 94.006 94.006 94.006 94.009 94.013 94.016 94.026		INC.  JUMPSTART FOR YOUNG CHILDREN INC.  CLARKE COUNTY SCHOOL DISTRICT  GEORGIA SOUTHERN UNIVERSITY RESEARCH AND SERVICE
AMERICORPS  AMERICORPS  AMERICORPS  AMERICORPS  AMERICORPS  AMERICORPS  TRAINING AND TECHNICAL ASSISTANCE VOLUNTEERS IN SERVICE TO AMERICA  SENIOR COMPANION PROGRAM  NATIONAL SERVICE AND CIVIC ENGAGEMENT RESEARCH COMPETITION TOTAL CORPORATION FOR NATIONAL AND COMMUNITY SERVICE  EXECUTIVE OFFICE OF THE PRESIDENT  HIGH INTENSITY DRUG TRAFFICKING AREAS PROGRAM  HIGH INTENSITY DRUG TRAFFICKING AREAS PROGRAM	94.006 94.006 94.006 94.006 94.009 94.013 94.016 94.026		INC.  JUMPSTART FOR YOUNG CHILDREN INC.  CLARKE COUNTY SCHOOL DISTRICT  GEORGIA SOUTHERN UNIVERSITY  RESEARCH AND SERVICE  FOUNDATION, INC.  CITY OF ATLANTA
AMERICORPS  AMERICORPS  AMERICORPS  AMERICORPS  AMERICORPS  AMERICORPS  AMERICORPS  TRAINING AND TECHNICAL ASSISTANCE  VOLUNTEERS IN SERVICE TO AMERICA  SENIOR COMPANION PROGRAM  NATIONAL SERVICE AND CIVIC ENGAGEMENT RESEARCH COMPETITION  TOTAL CORPORATION FOR NATIONAL AND COMMUNITY SERVICE  EXECUTIVE OFFICE OF THE PRESIDENT  HIGH INTENSITY DRUG TRAFFICKING AREAS PROGRAM  HIGH INTENSITY DRUG TRAFFICKING AREAS PROGRAM  HIGH INTENSITY DRUG TRAFFICKING AREAS PROGRAM	94.006 94.006 94.006 94.006 94.009 94.013 94.016 94.026		INC.  JUMPSTART FOR YOUNG CHILDREN, INC.  CLARKE COUNTY SCHOOL DISTRICT  GEORGIA SOUTHERN UNIVERSITY RESEARCH AND SERVICE FOUNDATION, INC.
AMERICORPS  AMERICORPS  AMERICORPS  AMERICORPS  AMERICORPS  AMERICORPS  TRAINING AND TECHNICAL ASSISTANCE VOLUNTEERS IN SERVICE TO AMERICA  SENIOR COMPANION PROGRAM  NATIONAL SERVICE AND CIVIC ENGAGEMENT RESEARCH COMPETITION TOTAL CORPORATION FOR NATIONAL AND COMMUNITY SERVICE  EXECUTIVE OFFICE OF THE PRESIDENT  HIGH INTENSITY DRUG TRAFFICKING AREAS PROGRAM  HIGH INTENSITY DRUG TRAFFICKING AREAS PROGRAM	94.006 94.006 94.006 94.006 94.009 94.013 94.016 94.026		INC.  JUMPSTART FOR YOUNG CHILDREN, INC.  CLARKE COUNTY SCHOOL DISTRICT  GEORGIA SOUTHERN UNIVERSITY RESEARCH AND SERVICE FOUNDATION, INC.  CITY OF ATLANTA
AMERICORPS  AMERICORPS  AMERICORPS  AMERICORPS  AMERICORPS  AMERICORPS  AMERICORPS  TRAINING AND TECHNICAL ASSISTANCE  VOLUNTEERS IN SERVICE TO AMERICA  SENIOR COMPANION PROGRAM  NATIONAL SERVICE AND CIVIC ENGAGEMENT RESEARCH COMPETITION  TOTAL CORPORATION FOR NATIONAL AND COMMUNITY SERVICE  EXECUTIVE OFFICE OF THE PRESIDENT  HIGH INTENSITY DRUG TRAFFICKING AREAS PROGRAM  HIGH INTENSITY DRUG TRAFFICKING AREAS PROGRAM  HIGH INTENSITY DRUG TRAFFICKING AREAS PROGRAM	94.006 94.006 94.006 94.006 94.009 94.013 94.016 94.026		INC.  JUMPSTART FOR YOUNG CHILDREN, INC.  CLARKE COUNTY SCHOOL DISTRICT  GEORGIA SOUTHERN UNIVERSITY RESEARCH AND SERVICE FOUNDATION, INC.  CITY OF ATLANTA
AMERICORPS  AMERICORPS  AMERICORPS  AMERICORPS  AMERICORPS  AMERICORPS  TRAINING AND TECHNICAL ASSISTANCE VOLUNTEERS IN SERVICE TO AMERICA  SENIOR COMPANION PROGRAM  NATIONAL SERVICE AND CIVIC ENGAGEMENT RESEARCH COMPETITION TOTAL CORPORATION FOR NATIONAL AND COMMUNITY SERVICE  EXECUTIVE OFFICE OF THE PRESIDENT  HIGH INTENSITY DRUG TRAFFICKING AREAS PROGRAM TOTAL EXECUTIVE OFFICE OF THE PRESIDENT	94.006 94.006 94.006 94.006 94.009 94.013 94.016 94.026		INC.  JUMPSTART FOR YOUNG CHILDREN INC.  CLARKE COUNTY SCHOOL DISTRICT  GEORGIA SOUTHERN UNIVERSITY  RESEARCH AND SERVICE  FOUNDATION, INC.  CITY OF ATLANTA
AMERICORPS  AMERICORPS  AMERICORPS  AMERICORPS  AMERICORPS  AMERICORPS  TRAINING AND TECHNICAL ASSISTANCE VOLUNTEERS IN SERVICE TO AMERICA  SENIOR COMPANION PROGRAM  NATIONAL SERVICE AND CIVIC ENGAGEMENT RESEARCH COMPETITION TOTAL CORPORATION FOR NATIONAL AND COMMUNITY SERVICE  EXECUTIVE OFFICE OF THE PRESIDENT  HIGH INTENSITY DRUG TRAFFICKING AREAS PROGRAM HIGH INTENSITY DRUG TRAFFICKING AREAS PROGRAM HIGH INTENSITY DRUG TRAFFICKING AREAS PROGRAM TOTAL EXECUTIVE OFFICE OF THE PRESIDENT  SOCIAL SECURITY ADMINISTRATION	94.006 94.006 94.006 94.006 94.009 94.013 94.016 94.026		INC. JUMPSTART FOR YOUNG CHILDREN INC.  CLARKE COUNTY SCHOOL DISTRICT  GEORGIA SOUTHERN UNIVERSITY RESEARCH AND SERVICE FOUNDATION, INC.  CITY OF ATLANTA
AMERICORPS  AMERICORPS  AMERICORPS  AMERICORPS  AMERICORPS  AMERICORPS  TRAINING AND TECHNICAL ASSISTANCE VOLUNTEERS IN SERVICE TO AMERICA  SENIOR COMPANION PROGRAM  NATIONAL SERVICE AND CIVIC ENGAGEMENT RESEARCH COMPETITION TOTAL CORPORATION FOR NATIONAL AND COMMUNITY SERVICE  EXECUTIVE OFFICE OF THE PRESIDENT  HIGH INTENSITY DRUG TRAFFICKING AREAS PROGRAM HIGH INTENSITY DRUG TRAFFICKING AREAS PROGRAM HIGH INTENSITY DRUG TRAFFICKING AREAS PROGRAM TOTAL EXECUTIVE OFFICE OF THE PRESIDENT  SOCIAL SECURITY ADMINISTRATION  SOCIAL SECURITY ADMINISTRATION	94.006 94.006 94.006 94.006 94.009 94.013 94.016 94.026		INC.  JUMPSTART FOR YOUNG CHILDREN INC.  CLARKE COUNTY SCHOOL DISTRICT  GEORGIA SOUTHERN UNIVERSITY  RESEARCH AND SERVICE  FOUNDATION, INC.  CITY OF ATLANTA
AMERICORPS  AMERICORPS  AMERICORPS  AMERICORPS  AMERICORPS  AMERICORPS  TRAINING AND TECHNICAL ASSISTANCE VOLUNTEERS IN SERVICE TO AMERICA  SENIOR COMPANION PROGRAM  NATIONAL SERVICE AND CIVIC ENGAGEMENT RESEARCH COMPETITION TOTAL CORPORATION FOR NATIONAL AND COMMUNITY SERVICE  EXECUTIVE OFFICE OF THE PRESIDENT  HIGH INTENSITY DRUG TRAFFICKING AREAS PROGRAM TOTAL EXECUTIVE OFFICE OF THE PRESIDENT	94.006 94.006 94.006 94.006 94.009 94.013 94.016 94.026		JUMPSTART FOR YOUNG CHILDREN, INC.  CLARKE COUNTY SCHOOL DISTRICT  GEORGIA SOUTHERN UNIVERSITY  RESEARCH AND SERVICE  FOUNDATION, INC.  CITY OF ATLANTA
AMERICORPS  AMERICORPS  AMERICORPS  AMERICORPS  AMERICORPS  AMERICORPS  AMERICORPS  TRAINING AND TECHNICAL ASSISTANCE VOLUNTEERS IN SERVICE TO AMERICA  SENIOR COMPANION PROGRAM  NATIONAL SERVICE AND CIVIC ENGAGEMENT RESEARCH COMPETITION TOTAL CORPORATION FOR NATIONAL AND COMMUNITY SERVICE  EXECUTIVE OFFICE OF THE PRESIDENT  HIGH INTENSITY DRUG TRAFFICKING AREAS PROGRAM HIGH INTENSITY DRUG TRAFFICKING AREAS PROGRAM TOTAL EXECUTIVE OFFICE OF THE PRESIDENT  SOCIAL SECURITY ADMINISTRATION  SOCIAL SECURITY ADMINISTRATION  SOCIAL SECURITY - WORK INCENTIVES PLANNING AND ASSISTANCE	94.006 94.006 94.006 94.006 94.009 94.013 94.016 94.026 95.001 95.001 96.001		INC.  JUMPSTART FOR YOUNG CHILDREN, INC.  CLARKE COUNTY SCHOOL DISTRICT  GEORGIA SOUTHERN UNIVERSITY RESEARCH AND SERVICE FOUNDATION, INC.  CITY OF ATLANTA

Indented and italicized award lines indicate pass-through funding.

<sup>1 -</sup> COVID-19 non-monetary amounts are unaudited.

Identifying Number Assigned By Funder Pass-Through Entity	Total Amount Provided to Sub-Recipients	Federal Expenditures	Federal Program Total	Cluster Name	Cluster Total
2722-S1		\$123,830	\$9,052,747	RESEARCH AND DEVELOPMENT	\$1,146,369,265
63828383-46		Ć0 242	ć0 052 747	RESEARCH AND DEVELOPMENT	Ć1 14C 2CO 2CE
43205		\$9,212 \$1,280,585	\$9,052,747		\$1,146,369,265
75D3011P06553			\$9,052,747 \$9.052,747	RESEARCH AND DEVELOPMENT	\$1,146,369,265
7503011P00553		\$30,635	1-,,	RESEARCH AND DEVELOPMENT RESEARCH AND DEVELOPMENT	\$1,146,369,265
	\$2,215,142	\$67,381 \$4,567,085	\$9,052,747	RESEARCH AND DEVELOPMENT	\$1,146,369,265 \$1,146,369,265
	32,213,142	\$4,507,065	\$9,052,747	RESEARCH AND DEVELOPMENT	\$1,140,309,203
95855S1		\$171,585	\$9,052,747	RESEARCH AND DEVELOPMENT	\$1,146,369,265
NATURAL HISTORY STUDY OF THE DEVELOPMENT OF TYPE 1 DIABETES (TRIALNET)		\$43,818	\$9,052,747	RESEARCH AND DEVELOPMENT	\$1,146,369,265
		\$1,394,240	\$9,052,747	RESEARCH AND DEVELOPMENT	\$1,146,369,265
		\$316,838	\$9,052,747	RESEARCH AND DEVELOPMENT	\$1,146,369,265
P18001		\$799,380	\$9,052,747	RESEARCH AND DEVELOPMENT	\$1,146,369,265
RACUM0001071501		\$95,893	\$9,052,747	RESEARCH AND DEVELOPMENT	\$1,146,369,265
RJHOP0001147601		\$41,929	\$9,052,747	RESEARCH AND DEVELOPMENT	\$1,146,369,265
UGA20190401		\$1,835	\$9,052,747	RESEARCH AND DEVELOPMENT	\$1,146,369,265
	\$52,456	\$52,456	\$52,456	N/A	\$0
	,,,,,	\$44,412	\$44,412	N/A	\$0
_	\$465,260,322	\$10,899,646,940			
		\$439,066	\$439,066	N/A	\$0
CON010186		\$29	\$3,146,051	N/A	\$0
CON012548		\$35,125	\$3,146,051	N/A	\$0
007/012070	\$2,696,661	\$2,735,370	\$3,146,051	N/A	\$0
SCLCDRE772007CV	ψ <u>2</u> ,030,002	\$1,096	\$3,146,051	RESEARCH AND DEVELOPMENT	\$1,146,369,265
0020011277200701		\$374,431	\$3,146,051	RESEARCH AND DEVELOPMENT	\$1,146,369,265
	\$5,884	\$63,481	\$63,481	N/A	\$0
		\$29,346	\$29,346	RESEARCH AND DEVELOPMENT	\$1,146,369,265
5000000 47		4450.000	4	FOSTER GRANDPARENT/SENIOR	4450.000
63828383-47	624 702	\$169,938	\$169,938	COMPANION CLUSTER	\$169,938
	\$31,703	\$107,900	\$107,900	RESEARCH AND DEVELOPMENT	\$1,146,369,265
	\$2,734,248	\$3,955,782			
G15GA003A		\$42,547	\$166,622	N/A	\$0
		\$94,496	\$166,622	N/A	\$0
1806767		\$29,579	\$166,622	RESEARCH AND DEVELOPMENT	\$1,146,369,265
		\$166,622			
		\$63,071,918	\$63,071,918	DISABILITY INSURANCE/SSI CLUSTER	\$63,071,918
		\$300,000	\$300,000	N/A	\$0
		\$63,371,918			

Federal Awarding Agency/Program Title	Federal CFDA Number	Additional Award Identification (Optional)	Name of Funder Pass-Through Entity
STATE AND LOCAL HOMELAND SECURITY NATIONAL TRAINING	Number	(Optional)	Linaty
PROGRAM	97.005		SCIENTIFIC RESEARCH CORPORATION
STATE AND LOCAL HOMELAND SECURITY NATIONAL TRAINING PROGRAM	97.005		UNIVERSITY OF ILLINOIS AT URBANA- CHAMPAIGN
STATE AND LOCAL HOMELAND SECURITY NATIONAL TRAINING			
PROGRAM	97.005		ZETA ASSOCIATES, INC.
STATE AND LOCAL HOMELAND SECURITY NATIONAL TRAINING PROGRAM	97.005		
NON-PROFIT SECURITY PROGRAM	97.008		
BOATING SAFETY FINANCIAL ASSISTANCE	97.012		
COMMUNITY ASSISTANCE PROGRAM STATE SUPPORT SERVICES ELEMENT			
(CAP-SSSE)	97.023		
FLOOD MITIGATION ASSISTANCE	97.029		
CRISIS COUNSELING	97.032		
COVID-19-DISASTER GRANTS - PUBLIC ASSISTANCE (PRESIDENTIALLY			
DECLARED DISASTERS) 1	97.036	COVID-19	
HAZARD MITIGATION GRANT	97.039		
NATIONAL DAM SAFETY PROGRAM	97.041		
EMERGENCY MANAGEMENT PERFORMANCE GRANTS	97.042		
STATE FIRE TRAINING SYSTEMS GRANTS	97.043		
COOPERATING TECHNICAL PARTNERS	97.045		
FIRE MANAGEMENT ASSISTANCE GRANT	97.046		
FIRE MANAGEMENT ASSISTANCE GRANT	97.046		
PRE-DISASTER MITIGATION	97.047		
PORT SECURITY GRANT PROGRAM	97.056		
CENTERS FOR HOMELAND SECURITY	97.061		ARIZONA STATE UNIVERSITY
CENTERS FOR HOMELAND SECURITY  CENTERS FOR HOMELAND SECURITY	97.061		ARIZONA STATE UNIVERSITY
CENTERS FOR HOMELAND SECURITY  CENTERS FOR HOMELAND SECURITY	97.061		ARIZONA STATE UNIVERSITY
CENTERS FOR HOMELAND SECURITY	97.061		GEORGE MASON UNIVERSITY
CENTERS FOR HOMELAND SECURITY	97.061		IEM
CENTERS FOR HOMELAND SECURITY	07.064		UNIVERSITY OF ILLINOIS AT URBANA-
CENTERS FOR HOMELAND SECURITY	97.061		CHAMPAIGN
	07.057		GEORGIA SOUTHERN UNIVERSITY  RESEARCH AND SERVICE
HOMELAND SECURITY GRANT PROGRAM	97.067		FOUNDATION, INC.
	07.067		KENNESAW STATE UNIVERSITY  RESEARCH AND SERVICE
HOMELAND SECURITY GRANT PROGRAM	<i>97.067</i> 97.067		FOUNDATION
HOMELAND SECURITY GRANT PROGRAM HOMELAND SECURITY RESEARCH, DEVELOPMENT, TESTING, EVALUATION,	97.067		
AND DEMONSTRATION OF TECHNOLOGIES RELATED TO NUCLEAR THREAT			
DETECTION	97.077		
EARTHQUAKE CONSORTIUM	97.082		
FEDERAL OVERTIME AGREEMENTS	97.U30	ICE AGREEMENTS	
TOTAL DEPARTMENT OF HOMELAND SECURITY			
U.S. AGENCY FOR INTERNATIONAL DEVELOPMENT			
			DEVELOPMENT INNOVATIONS
USAID FOREIGN ASSISTANCE FOR PROGRAMS OVERSEAS	98.001		GROUP
USAID FOREIGN ASSISTANCE FOR PROGRAMS OVERSEAS	98.001		FHI 360
USAID FOREIGN ASSISTANCE FOR PROGRAMS OVERSEAS	98.001		FHI 360
USAID FOREIGN ASSISTANCE FOR PROGRAMS OVERSEAS	98.001		MICHIGAN STATE UNIVERSITY
USAID FOREIGN ASSISTANCE FOR PROGRAMS OVERSEAS	98.001		MICHIGAN STATE UNIVERSITY
USAID FOREIGN ASSISTANCE FOR PROGRAMS OVERSEAS	98.001		OKLAHOMA STATE UNIVERSITY
USAID FOREIGN ASSISTANCE FOR PROGRAMS OVERSEAS	98.001		TUFTS UNIVERSITY
USAID FOREIGN ASSISTANCE FOR PROGRAMS OVERSEAS	98.001		TUFTS UNIVERSITY
USAID FOREIGN ASSISTANCE FOR PROGRAMS OVERSEAS	98.001		UNIVERSITY OF FLORIDA
USAID FOREIGN ASSISTANCE FOR PROGRAMS OVERSEAS	98.001		UNIVERSITY OF FLORIDA
USAID FOREIGN ASSISTANCE FOR PROGRAMS OVERSEAS	98.001		
USAID DEVELOPMENT PARTNERSHIPS FOR UNIVERSITY			
COOPERATION AND DEVELOPMENT	98.012		MICHIGAN STATE UNIVERSITY

Indented and italicized award lines indicate pass-through funding.

Identifying Number Assigned By Funder Pass-Through Entity	Total Amount Provided to Sub-Recipients	Federal Expenditures	Federal Program Total	Cluster Name	Cluster Total
SR20180956		\$240,762	\$630,330	RESEARCH AND DEVELOPMENT	\$1,146,369,265
077083-16371		\$226,689	\$630,330	RESEARCH AND DEVELOPMENT	\$1,146,369,265
173118LS-GTARC-01		\$114,245	\$630,330	RESEARCH AND DEVELOPMENT	\$1,146,369,265
	\$26,052	\$48,634	\$630,330	RESEARCH AND DEVELOPMENT	\$1,146,369,265
	\$297,137	\$297,137	\$297,137	N/A	\$0
		\$688,400	\$688,400	N/A	\$0
		\$259,516	\$259,516	N/A	\$0
	\$1,900	\$5,965	\$5,965	N/A	\$0
		\$566,086	\$566,086	N/A	\$0
	\$121,595,857	\$159,484,186	\$159,484,186	N/A	\$0
	\$3,179,034	\$4,649,311	\$4,649,311	N/A	\$0
	70,2.0,00	\$48,868	\$48,868	N/A	\$0
	\$2,744,166	\$8,333,496	\$8,333,496	N/A	\$0
		\$5	\$5	N/A	\$0
		\$3,957,182	\$3,957,182	N/A	\$0
	\$257,736	\$257,736	\$735,241	N/A	\$0
		\$477,505	\$735,241	N/A	\$0
	\$556,830	\$559,063	\$559,063	N/A	\$0
		\$1,207,367	\$1,207,367	N/A	\$0
18-310		-\$5,072	\$63,626	RESEARCH AND DEVELOPMENT	\$1,146,369,265
18-341		-\$16,827	\$63,626	RESEARCH AND DEVELOPMENT	\$1,146,369,265
ASUB00000286		\$29,475	\$63,626	RESEARCH AND DEVELOPMENT	\$1,146,369,265
CON012833		\$43,835	\$63,626	RESEARCH AND DEVELOPMENT	\$1,146,369,265
AGR 2013-002		\$11,244	\$63,626	RESEARCH AND DEVELOPMENT	\$1,146,369,265
077083-17698		\$971	\$63,626	RESEARCH AND DEVELOPMENT	\$1,146,369,265
63828383-48		\$751	\$13,908,314	N/A	\$0
EMW-2018-SS-00067-S01		\$688	\$13,908,314	N/A	\$0
	\$10,102,247	\$13,906,875	\$13,908,314	N/A	\$0
	6447.400	6750 40	4770.45	DECEADOU AND DEVELOPMENT	Ć4 44C 3CO 3CT
	\$117,160	\$758,104	\$758,104	RESEARCH AND DEVELOPMENT	\$1,146,369,265 \$0
		\$19,094 \$7,313	\$19,094	N/A N/A	\$0 \$0
		\$7,515	\$7,313	NYA	90
	\$138,878,119	\$196,178,604			
Т3		\$19,515	\$5,007,939	RESEARCH AND DEVELOPMENT	\$1,146,369,265
#PO16003387		\$284,753	\$5,007,939	RESEARCH AND DEVELOPMENT	\$1,146,369,265
PO20000139	\$83,555	\$476,603	\$5,007,939	RESEARCH AND DEVELOPMENT	\$1,146,369,265
RC102095		\$11,117	\$5,007,939	RESEARCH AND DEVELOPMENT	\$1,146,369,265
RC102095GHANA		\$2,250	\$5,007,939	RESEARCH AND DEVELOPMENT	\$1,146,369,265
AB-5-1880-FVSU		\$190	\$5,007,939	RESEARCH AND DEVELOPMENT	\$1,146,369,265
AID944 / EP0194377		\$91,378	\$5,007,939	RESEARCH AND DEVELOPMENT	\$1,146,369,265
AIDOAAL1000006		\$329,951	\$5,007,939	RESEARCH AND DEVELOPMENT	\$1,146,369,265
UFDSP00011518		\$27,754	\$5,007,939	RESEARCH AND DEVELOPMENT	\$1,146,369,265
UFDSP00012175	64 740 641	\$69,621	\$5,007,939	RESEARCH AND DEVELOPMENT	\$1,146,369,265
	\$1,748,641	\$3,694,807	\$5,007,939	RESEARCH AND DEVELOPMENT	\$1,146,369,265
RC104292		\$562	\$562	RESEARCH AND DEVELOPMENT	\$1,146,369,265

Federal Awarding Agency/Program Title	Federal CFDA Number	Additional Award Identification (Optional)	Name of Funder Pass-Through Entity
VIEW TARE A TARE HOT OTHER WOLLD HOLD THE CONTROL THE	00.00	000000470	COOPERATIVE ASSISTANCE AND
HER TIME: A TIME USE STUDY OF WOMEN PARTICIPATING	98.RD	000000470	RELIEF EVERYWHERE (CARE)
COVID-19-DPH WAREHOUSE 2 <sup>1</sup>	98.U31	COVID-19 DPH_WH2_SFY20	
TOTAL U.S. AGENCY FOR INTERNATIONAL DEVELOPMENT  MISCELLANEOUS			
GEORGIA TASK FORCE	99.U32	FS11901	
VA ADMIN & REPORTING FEES	99.U33	11000111	
TOTAL MISCELLANEOUS			
TOTAL EXPENDITURE OF FEDERAL AWARDS			

Identifying Number Assigned By Funder Pass-Through Entity	Total Amount Provided to Sub-Recipients	Federal Expenditures	Federal Program Total	Cluster Name	Cluster Total
470	\$101,785	\$131,202	\$131,202	RESEARCH AND DEVELOPMENT	\$1,146,369,265
	\$817,575	\$817,575	\$817,575	N/A	\$0
	\$2,751,556	\$5,957,278			
		\$169,692	\$169,692	N/A	\$0
		\$3,262	\$3,262	N/A	\$0
	_	\$172,954			
	\$3,166,600,653	\$32,526,245,439			

#### NOTE 1. SIGNIFICANT ACCOUNTING POLICIES

The accompanying Schedule of Expenditures of Federal Awards (Schedule) is a supplementary schedule to the State's basic financial statements presented in the State of Georgia *Comprehensive Annual Financial Report (CAFR)* for the fiscal year ended June 30, 2020.

### A. Basis of Presentation

The information in the Schedule is presented in accordance with Title 2 U.S. Code of Federal Regulations Part 200, Uniform Administrative Requirements, Cost Principles, and Audit Requirements for Federal Awards (Uniform Guidance). Because the Schedule presents only a selected portion of the operations of the State, it is not intended to and does not present the financial position, changes in net position, or cash flows of the State.

- 1. Federal Financial Assistance The Uniform Guidance defines federal financial assistance as assistance that non-federal entities receive or administer in the form of grants, loans, loan guarantees, non-cash contributions or donations of property (including donated surplus property), cooperative agreements, interest subsidies, insurance, food commodities, direct appropriations, and other financial assistance.
- 2. Catalog of Federal Domestic Assistance (CFDA) Number The Schedule presents total expenditures for each federal financial assistance program and the CFDA number assigned to the program. For programs that have not been assigned a CFDA number, the number shown in the Schedule is the federal agency's 2-digit prefix followed by "U" and a two digit number or by "RD" if the program is part of the Research and Development (R&D) cluster.
- 3. Cluster of Programs A grouping of closely related programs with different CFDA numbers that share common compliance requirements is considered a cluster of programs. The Schedule presents the total federal awards expended for the R&D cluster, Student Financial Assistance cluster, and other clusters that are mandated by OMB in the most recent Compliance Supplement.
- **4. Direct and Pass-through Federal Financial Assistance** The State receives federal financial assistance directly from federal awarding agencies or indirectly from pass-through entities. A pass-through entity (PTE) is a non-federal entity that provides a subaward to a subrecipient to carry out part of a federal program. For federal assistance that the State received as a subrecipient, the name of the PTE and the identifying number assigned by the PTE are identified in the Schedule.
- 5. Amount Provided to Subrecipients The amount of federal assistance that the State provided to subrecipients under each federal program is presented in a separate column in the Schedule. A subrecipient is an entity that receives a subaward from a PTE to carry out part of a federal program.
- **6.** Transactions Between State Organizations When federal financial assistance is received by one State organization and passed through to another State organization, the federal financial assistance is reflected as expenditures in the Schedule by only the primary recipient (i.e., the State organization that received the federal assistance directly from the federal government). This method avoids the overstatement of federal financial assistance at the aggregate level.

### NOTE 1. SIGNIFICANT ACCOUNTING POLICIES (continued)

### **B.** Reporting Entity

The Schedule includes all federal financial assistance programs administered by the State for the fiscal year ended June 30, 2020. Refer to Appendix "A" for a comprehensive listing of organizations that comprise the State of Georgia Reporting Entity.

### C. Basis of Accounting

The State's CAFR and this supplemental schedule are presented in accordance with generally accepted accounting principles, following the accrual or modified accrual basis of accounting, as appropriate for the fund structure. The basis of accounting used for each fund is described in Note 1 to the State's financial statements. Negative amounts shown in the Schedule represent adjustments or credits made in the normal course of business to amounts reported as expenditures in prior years.

### NOTE 2. INDIRECT COST RATE

In addition to other procedures detailed in the Uniform Guidance, State organizations may elect to charge a de minimis cost rate of 10% of modified total direct costs which may be used indefinitely. There are seven State organizations within the State of Georgia Reporting Entity, as identified in Appendix "A," that have elected to use the 10% de minimis cost rate.

### NOTE 3. LOAN PROGRAMS

The State participates in various federal loan programs. The Schedule includes the value of new loans made or received during the fiscal year, the balance of loans from previous years for which the federal government imposes continuing compliance requirements, and any administrative cost allowances. For loans made to students of an Institution of Higher Education (IHE), where the IHE does not make the loans, the amounts in the Schedule only include the value of loans made during the fiscal year and are not included in the following table.

### Outstanding balance of federal loans and loan guarantees:

CFDA No.	Program Name	Ending Balance at June 30, 2020
10.766	Community Facilities Loans and Grants Cluster	\$ 74,438,410
20.223	Transportation Infrastructure Finance and Innovation Act (TIFIA) Program	1,541,428
84.038	Federal Perkins Loan Program - Federal Capital Contributions	20,263,194
93.264	Nurse Faculty Loan Program (NFLP)	1,957,674
93.342	Health Professions Student Loans, Including Primary Care Loans/Loans for Disadvantaged Students	66,180
93.364	Nursing Student Loans	 565,534
Tota	al Outstanding Balance	\$ 98,832,420

### NOTE 4. NON-CASH ASSISTANCE

Although most federal financial assistance is in the form of cash assistance, the State participates in several programs that provide non-cash assistance through the State to eligible participants. The total value of federal financial non-cash assistance that the State reported for the fiscal year ended June 30, 2020 is presented in the table below.

### **Non-Cash Assistance:**

CFDA No.	Program Name	Non-Cash Value
10.178	Trade Mitigation Program Eligible Recipient Agency Operational Funds <sup>1</sup>	\$ 38,663,870
10.551	Supplemental Nutrition Assistance Program <sup>1</sup>	2,109,157,695
10.551	COVID – 19 – Supplemental Nutrition Assistance Program	326,143,273
10.555	National School Lunch Program <sup>1</sup>	38,605,344
10.565	Commodity Supplemental Food Program <sup>1</sup>	1,774,707
10.569	Emergency Food Assistance Program (Food Commodities)	18,628,302
10.569	COVID – 19 – Emergency Food Assistance Program (Food Commodities)	1,308,409
20.U15 93.U28 97.036 98.U31	COVID – 19 – Personal Protective Equipment (PPE) <sup>1</sup>	46,039,049
39.003	Donation of Federal Surplus Personal Property	3,062,658
93.268	Immunization Cooperative Agreements <sup>1</sup>	 144,916,891
Total No	on-Cash Assistance	\$ 2,728,300,198

<sup>&</sup>lt;sup>1</sup> The amount reported in the Schedule for this program includes both cash and non-cash assistance expenditures.

### NOTE 5. <u>UNEMPLOYMENT INSURANCE (UI) (CFDA No. 17.225)</u>

The UI program serves workers who are unemployed through no fault of their own and are seeking reemployment. To receive benefits, claimants must be able to work, available for work, and actively seeking work. State unemployment insurance funds (State UI funds) must be deposited to the Unemployment Trust Fund (UTF) in the U.S. Treasury, primarily to be used to pay UI program benefits under the federally approved State unemployment law. Accordingly, expenditures of both State and federal unemployment insurance funds are included in the total expenditures for the UI program as reported in the Schedule, and for the fiscal year ended June 30, 2020 are \$2,230,358,822 and \$60,792,777, respectively. Also, COVID-19 expenditures for federal unemployment insurance funds are included in the total expenditures for the COVID-19 UI program as reported in the Schedule, and for the fiscal year ended June 30, 2020 are \$7,994,921,013.

### NOTE 6. NOVEL CORONAVIRUS (COVID – 19)

Supplemental federal appropriations were approved through a variety emergency Federal Acts to assist in responding to the novel coronavirus (COVID-19) outbreak. These Federal Acts and supplemental guidance also contained requirements for compliance with existing Federal laws and added reporting requirements. A portion of the supplemental federal funding was provided to the State as both monetary and non-cash assistance, from numerous Federal Agencies through a variety of Federal programs. These supplemental funds are separately reported in the SEFA schedule and applicable Notes to the SEFA schedule with the prefix "COVID-19".



# Corrective Action Plan for Current Year Financial Findings







May 5, 2021

Mr. Greg S. Griffin, State Auditor Georgia Department of Audits and Accounts 270 Washington Street, S.W., Room 1-156 Atlanta, Georgia 30334-8400

Dear Mr. Griffin,

Enclosed with this letter is the State of Georgia's "Corrective Action Plan" (CAP) relating to financial statement findings, for reporting in the Report on Internal Control Over Financial Reporting and on Compliance and Other Matters Based on an Audit of Financial Statements Performed in Accordance with Government Auditing Standards for fiscal year ending June 30, 2020. This CAP is compiled by the State Accounting Office (SAO) based on corrective action plans provided by the respective State Organization, and is organized by State Organization and finding number.

The State's CAP satisfies the requirements, as detailed in Title 2 U.S. Code of Federal Regulations, Uniform Administrative Requirements, Cost Principles, and Audit Requirements for Federal Awards (Uniform Guidance), Subpart F, Section 511 – Audit findings follow-up, for the financial statement findings.

If you have any questions regarding this CAP, please contact our Office.

Sincerely,

Kris W. Martins, CPA State Accounting Officer

### TABLE OF CONTENTS

ENTITY NUMBER <sup>1</sup>	STATE AGENCY	PAGE NUMBER
FINANCIAL	STATEMENT FINDINGS UNDER GOVERNMENT AUDITING STANDA	ARDS
	Statewide	D-5
405	Department of Public Health	D-5
419	Department of Community Health	D-6
427	Department of Human Services	D-7
440	Department of Labor	D-8
474	Department of Revenue	D-9
922	Savannah State University	D-11

<sup>1</sup> The entity number represents the control number that was assigned to each State entity.

### FINANCIAL STATEMENT FINDINGS REPORTED UNDER GOVERNMENT AUDITING STANDARDS

#### 2020-001 Continue to Strengthen Logical Access Controls

State Entity: Statewide Finding

#### **Corrective Action Plans:**

The State Accounting Office will continue to review the remainder of HCM and FSCM roles for segregation of duty, more plainly describe users roles, identify compatibility issues, produce a segregation of duties matrix, and will address general security settings concerns.

**Estimated Completion Date:** June 30, 2021

Contact Person: Barbara Rosenke-Sweeney, Chief Information Officer

Telephone: (404) 656-2133; E-mail: barbara@sao.ga.gov

### **2020-002 Improve Financial Reporting Controls**

State Entity: Department of Public Health

#### **Corrective Action Plans:**

DPH will strengthen its financial reporting processes by implementing the following:

- Review, update and, when necessary, create Standard Operating Procedures (SOPs) for Accounting, Grants & Budget related activities.
- Continue to train staff on SOPs as they are updated.
- Improve communication by requiring periodic meetings between Accounting, Budget & Grants departments.
- Establish task lists, timelines, and deadlines for timely transactional processing and reporting to ensure an efficient year-end financial close process.
- Established a Task Force to clear prior year bank reconciling items:
  - Phase I recreate monthly reconciliations from January 2013 to present, with a goal of completing by March 2021
  - Phase II research and correct all reconciling items with a goal of completing by the close of FY2021.
- Require monthly meetings between General Ledger and Revenue to correct bank reconciling items.

Estimated Completion Date: September 30, 2021

Contact Person: Shawn DuPree, Accounting Director

Telephone: (404) 545-7436; E-mail: shawn.dupree@dph.ga.gov

#### 2020-003 Continue to Strengthen Financial Reporting Controls

State Entity: Department of Community Health

#### **Corrective Action Plans:**

The Department of Community Health will implement the following corrective actions to continue to strengthen financial reporting controls.

- DCH will strengthen communication with SAO to ensure that the proper account titles are used, so that when accounts are mapped to the CAFR, they flow to the correct line item.
- DCH will work with ADP to properly interpret their end of the year report, so that it can be reconciled to their bank statements for the purpose of reporting Cash with Fiscal Agents.
- DCH will strengthen documentation of accounting policies and procedures related to the presentation of fund balance and will maintain supporting documentation for decisions regarding the estimate for the Allowance for Doubtful Accounts for SHBP.
- DCH will continue to work with payroll locations to verify accounts receivable amounts.
- DCH will continue to create and perform key analytics to help prevent or timely detect financial errors in data used to prepare the CAFR-related financial statements.
- DCH continues to ensure Financial Reporting staff receive additional hours of training in GASB, GAAP and governmental financial reporting annually.

**Estimated Completion Date:** December 31, 2021

Contact Person: Tisha Phillips, Director of Financial Services Telephone: (404) 657-7201; E-mail: tisha.phillips@dch.ga.gov

### 2020-004 Continue to Strengthen Application Risk Management Program

State Entity: Department of Community Health

#### **Corrective Action Plans:**

Implementation of the previous Corrective Action Plan is still in-progress. The Agency is attempting to identify and secure the necessary State funds required to implement its CAP in order to fully remediate the audit finding by December 31, 2022.

Estimated Completion Date: December 31, 2022

Contact Person: Sherman Harris, Director, Cybersecurity Office Telephone: (404) 656-9653; E-mail: sheharris@dch.ga.gov

#### **2020-005** Strengthen Logical Access Controls

**State Entity:** Department of Human Services

#### **Corrective Action Plans:**

All inappropriate access has been removed. A quarterly user re-certification process has been established to verify users have appropriate levels of access according to job roles. Processes will be established to monitor changes to ensure configuration changes have been authorized prior to completion. In addition, a process to monitor user access permissions with the corresponding documentation.

Adjustments have been made to User Recertification reports that will utilize various reports to reflect users and the level of access to the system.

Training will be provided to applicable staff on the completion of the role request form and documenting evidence.

**Estimated Completion Date:** June 30, 2021

**Contact Person:** Ananias Williams, Deputy Chief Information Officer **Telephone:** (404) 463-0929; **E-mail:** ananias.williams@dhs.ga.gov

### **2020-006 Strengthen Information Technology General Controls**

**State Entity:** Department of Human Services

#### **Corrective Action Plans:**

The applicable environment has been reviewed and unauthorized users have been removed. Processes will be established to review privileged access, monitor changes to ensure changes have been authorized, tested, and approved prior to deployment.

Training will be provided to authorized management on how to complete the role request form, review active and terminated user access, and document evidence.

All general database settings findings have been remediated.

**Estimated Completion Date:** June 30, 2021

Contact Person: Ananias Williams, Deputy Chief Information Officer Telephone: (404) 463-0929; E-mail: ananias.williams@dhs.ga.gov

#### **2020-007 Strengthen Logical Access Controls**

State Entity: Department of Labor

#### **Corrective Action Plans:**

The Information Technology division will continue to enhance the current annual transaction access review process. GDOL has begun the planning process to perform the annual user access review for FY21. We will continue to collaborate with business units to design more specific roles to align more closely with each user's role and daily tasks as appropriate. We have made progress toward this end, and anticipate the changes to be complete by December 31, 2021.

Estimated Completion Date: December 31, 2021

**Contact Person:** Lindsey Gardener, Information Technology

Telephone: (404) 232-7548; E-mail: Lindsey.Gardener@gdol.ga.gov

### 2020-008 Improve Controls over the Identification and Recording of Overpayments

**State Entity:** Department of Labor

#### **Corrective Action Plans:**

The system is now in place to track and establish CARES Act overpayments. The list used to maintain a record prior to implementation is processed daily by staff to enter overpayments pending establishment. ETA 227 amended reports will be submitted for first impacted period through the current period at the time of implementation. ETA 902P amended reports will be updated appropriately going forward as overpayments are identified and recorded. GDOL plans to address the recommendations to reconcile the detailed records of overpayments to the general ledger and estimate allowance for doubtful accounts balances. Financial Services will post to the GL as uncollectible the number deemed as 'write offs' on the ETA 227 reports generated by the UI program.

Estimated Completion Date: June 30, 2021

**Contact Person:** Crystal Singleton, UI Policy and Procedures

**Telephone:** (404) 232-3183; **E-mail:** Crystal.Singleton@gdol.ga.gov

#### **2020-009** Improve Controls over the Year-End Accruals Process

State Entity: Department of Labor

#### **Corrective Action Plans:**

GDOL has in place a process to track federal UI funds to report on them in the Comprehensive Annual Financial Report appropriately. Additionally, GDOL remains committed to working cooperatively with the SAO and DOAA to determine the best method for generating estimates needed for future potential accrual entries for federal UI programs. Any such estimate would need to be both materially accurate and readily auditable. We clearly understand that our agency nor DOAA had an existing playbook for the unprecedented events that have transpired over the past year. GDOL remains committed to working cooperatively and looks forward to better communication with our government partners as it is key to getting the mission completed in a manner that is efficient and timely.

**Estimated Completion Date:** June 30, 2021

Contact Person: John Williams, Accounting Director II

Telephone: (404) 232-3577; E-mail: john.williams@gdol.ga.gov

### 2020-010 Strengthen Financial Reporting Controls

**State Entity:** Department of Revenue

#### **Corrective Action Plans:**

- Establish a reserve for sales tax distribution on the June 30th accounts receivable balance.
- Reduce the July revenue accrual by the July sales tax distribution (plus the accrual for the last three days of the month not covered by the distribution). This will back out the amount allocated to the local jurisdictions. The remaining balance will be the State amount.
- Adjust the Allowance for Doubtful Accounts (AFDA) for the sales tax accounts receivable(s) and revenue.

**Estimated Completion Date:** June 30, 2021

**Contact Person:** Michael Joyner, Controller

Telephone: (404) 895-8012; E-mail: michael.joyner@dor.ga.gov

### 2020-011 Continue to Strengthen Logical Access Controls

State Entity: Department of Revenue

#### **Corrective Action Plans:**

Logical Access - Controls - Partially Resolved

Our IT general controls review revealed that 23 out of 152 users had inappropriate privileged access to the system.

- The reason for the finding's recurrence is the lack of oversight on provisioning admin access. DOR control that was implemented needed further modification to meet all criteria expected of the control. The sampling of the DLLs to be verified as following the correct procedures needed to be updated to be a true random sampling.
- Corrective action plan is that the Georgia Department of Revenue (DOR) has moved the entire application infrastructure to a cloud based environment. This will allow DOR to have full control over all server access and has partnered with the cloud provider to implement a controlled access so that anytime admin access is needed it must first be requested and can only be granted for a max of 8hrs.
- Corrective Action taken is for the next review ensure that there is no inappropriate access to any production server. Currently there is work on a review process now that the infrastructure has moved.

Logical Access – Monitoring and Current User – Completely Resolved Our review of DOR's system application users revealed that one (out of 40) had inappropriate access that was not commensurate with their job responsibilities.

- The reason for the finding's reoccurrence is that the controls for manual review and monitoring of user access was not implemented until 4/30/2020 and the automated process for the work items was implemented in July of 2020 during the current audit period.
- Partial corrective action is that starting with the upcoming fiscal year, a work item will be systematically created twice a year (first business day of January and first business day of July) which will be auto-assigned to any user with employees in the system. Work item lists all employees and their access and cannot be closed until all employees have been marked as reviewed and approved. Any access not approved will require supervisor to follow current process of submitting security case to change access.
- Corrective action taken is that will fully resolve is the automated work item process that was implement in July 2020.

Logical Access – Monitoring and Current User – Partially Resolved
Our review of the interest and penalty application controls within the system revealed that 68 out of 69 application users had inappropriate access and a conflict of segregation of duties.

• The reason for the finding's occurrence is that ITSG had not implemented an approval process for the interest rate change. This was a new process for DOR as prior to this interest was always 1% per month. SQRs were always created and the process was handled by ITSG and verified by the business but there was no formal application approval process in place.

#### **2020-011** Continue to Strengthen Logical Access Controls (continued)

- Partial corrective action is that the business had to submit a PCR case that became an SQR. The interest rate was updated manually by ITSG and then by TSD. This was done under all the normal procedures we do for all SQRs. Ensuring that the change was correctly done tested and verified by all involved prior to making the update in production.
- Corrective action taken is that ITSG implemented a two-step approval process so that we could separate who added the interest rate from who would approve the said interest rate. This two step process will be in place for the next review period. The ITS application provides ITSG the ability to overhaul the security and truly provide a role based and least privilege security model. The estimated date for having this completely resolved with the upgrade is Fall of 2022.

Estimated Completion Date: September 30, 2022

Contact Person: Henry Rutherford, Sr Manager Applications Support Development

**Telephone:** (404) 417-6497; **E-mail:** henry.rutherford@dor.ga.gov

### 2020-012 Internal Controls Over Financial Reporting

**State Entity:** Savannah State University

#### **Corrective Action Plans:**

We concur with this finding: Management will strengthen internal controls and procedures over the financial reporting process. Additionally, the University has started corrective measures in properly identifying custodial accounts and ensuring that any accounts for which the University has administrative involvement will be closed or transferred to a restricted or business-type activity fund.

Estimated Completion Date: November 30, 2020

Contact Person: David Atkins, Comptroller

Telephone: (912) 358-4048; E-mail: atkinsd@savannahstate.edu